Prudential Prulink Cash

Pru Part of M&G pl

Benchmark

SONIA 1W (Please note the benchmark for this fund has changed recently. Please see https://www.pru.co.uk/funds/fund-changes /libor for further information.)

ABI Sector Deposit & Treasury

Identification Codes

Sedol Code	0706751
Mex Code	PUCSFP
Isin Code	GB0007067514
Citi Code	PD01

Fund Overview

Bid	n/a
Offer (30/04/2024)	670.50
Fund size (31/03/2024)	£0.39m
Underlying Fund size	£357.28m
Number of holdings	6
Launch date	01/02/1982

Fund Charges

Yearly Total	0.76%
Further Costs	0.01%
Annual Management Charge (AMC)	0.75%

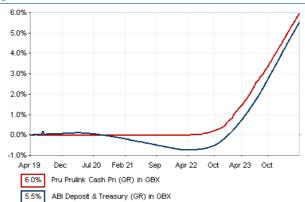
Aims

Objective: The investment strategy of the fund is to purchase units in the M&G PP Cash Fund - the underlying fund.

Underlying Fund Objective: The fund invests in both secured (reverse repurchase agreements) and unsecured interest bearing deposits, as well as short-term UK Government bonds and Certificates of Deposit. It is actively managed against its benchmark, the Sterling Overnight Index Average 1 Week.

Performance Objective: To perform in line with the benchmark before charges on a rolling three year basis.

Performance



Discrete performance - to last month end

	30/04/19 to 30/04/20	30/04/20 to 30/04/21	30/04/21 to 30/04/22	30/04/22 to 30/04/23	30/04/23 to 30/04/24
Fund	0.0%	0.0%	0.0%	1.6%	4.2%
Sector	0.1%	-0.4%	-0.4%	1.7%	4.5%
Rank	23/46	7/46	7/46	22/46	32/46
Quartile	2	1	1	2	3

Annualised performance

	Annualised			
	3 Years to 30/04/24	5 Years to 30/04/24	10 Years to 30/04/24	
Fund	1.9%	1.2%	0.6%	
Sector	1.9%	1.1%	0.5%	
Rank	18/46	16/46	13/44	
Quartile	2	2	2	

Fund Managers



Name: M&G Cash and Currency

Manager of the underlying fund for: 24 years

Ratings

FE Crown

#####

Important Information

- Because of changes in exchange rates the value of your investment, as well as any money you take from it, can go down as well as up.
- If you take more money from the plan than the amount your investment has grown by, the value of your investment will be less than you've put in.
- Some funds may invest in 'underlying' funds or other investment vehicles. The performance of our fund, compared to what it's invested in won't be exactly the same. That can be due to additional charges, cash management (needed to help people to enter and leave our fund when they want), tax and the timing of investments (this is known as a fund's dealing cycle, it varies between managers and can be several days).
- Source of portfolio data: Broadridge. Source of performance data: FE fundinfo. We can't predict the future. Past performance isn't a guide to future performance. The figures shown are intended only to demonstrate performance history of the fund, after allowing for the impact of fund charges and further costs, but take no account of product charges, or any Annual Management Charge paid for by the deduction of units. Charges and further costs may vary in the future and may be higher than they are now. Fund performance is based upon the movement of the daily price and is shown as total return in GBP with gross income reinvested. The value of your investment can go down as well as up so you might get back less than you put in.
- This factsheet is for information purposes only. If there is information or terminology included that you would like to discuss, then please contact an adviser. Investors should refer to their policy documentation and supporting brochures for fund availability, investment strategy, any product information and charges. Every care has been taken in populating this output, however it must be appreciated that neither Broadridge, Prudential nor their sources guarantee the accuracy, adequacy or completeness of this information or make any warranties regarding results from its usage.

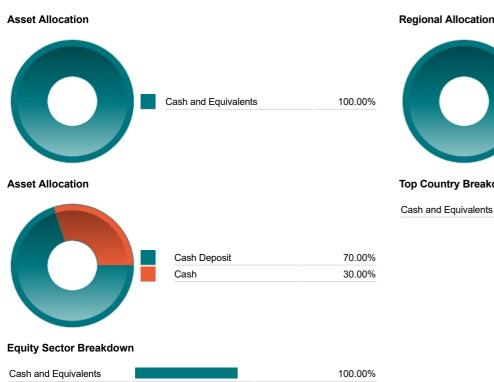


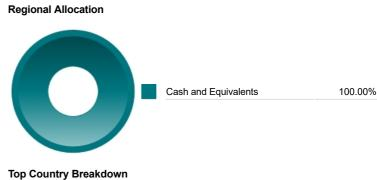
100.00%

Portfolio data accurate as at: 31/03/24

Holdings

Name	% Weight	Sector	Country
1 M + G INVESTMENT MANAGEMENT LI	22.95%	Cash and Equivalents	Cash and Equivalents
2 M + G INVESTMENT MANAGEMENT LI	22.95%	Cash and Equivalents	Cash and Equivalents
3 M + G INVESTMENT MANAGEMENT LI	22.95%	Cash and Equivalents	Cash and Equivalents
4 M + G INVESTMENT MANAGEMENT LI	22.95%	Cash and Equivalents	Cash and Equivalents
5 Cash	8.20%	Cash and Equivalents	Cash and Equivalents





Important Information

- Because of changes in exchange rates the value of your investment, as well as any money you take from it, can go down as well as up. If you take more money from the plan than the amount your investment has grown by, the value of your investment will be less than you've put in.
 - The Industry Classification Benchmark is a product of FTSE International Limited and has been licensed for use.
- "Prudential" is a trading name of The Prudential Assurance Company Limited, which is registered in England and Wales. Registered office at 10 Fenchurch Avenue, London EC3M 5AG. Registered number 15454. Authorised by the Prudential Regulation Authority and regulated by the Financial Conduct Authority and the Prudential Regulation Authority.