

TR Property Investment Trust

Ordinary Shares

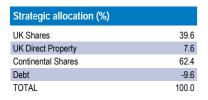
June 2019 - all data as of 31/05/2019 unless otherwise stated

Fund objective: The investment objective of the trust is to maximise total returns by investing in Pan European equities and UK direct property, focusing on long term capital and income growth.

Fund manager(s):	Marcus Phayre-Mudge	
Fund type:	UK Investment Trust	
Sector:	AIC Property Securities	
Benchmark:	FTSE EPRA/NAREIT	
	Developed Europe	
	Capped TR Net GBP	
Fund currency:	GBP	
Fund size:	£1355.0m	
Share price:	409.5p	
Historic yield:	3.0%	
Net gearing:	9.6%	

Initial charge:	0.00%
Ongoing charge:	0.76%
Ann. Mgmt fee:	£3.565m plus 0.20% of net
	assets p.a.
Ann. Return 5 Years:	12.78%
Price frequency:	Daily
Performance fee:	15% of outperformance of benchmark plus 1% hurdle
Distribution policy:	Semi-annual
Share currency:	GBP
Payment date(s):	January, August

Year end:	31 March
ISIN:	GB0009064097
FATCA:	ML6PKQ.99999.SL.826
Administrator:	BNP Paribas
Tel:	+ 44 (0)20 7011 4444
Email:	sales.support@bmogam.com





Cumulative	mulative performance as at 31.05.2019 (%)						
	1 month	3 months	6 months	YTD	1 year	3 years	5 years
Fund	2.42	7.53	9.24	13.53	5.54	38.54	82.46
Benchmark	2.44	6.05	6.04	10.27	1.96	25.85	54.75
Share price	2.25	8.05	7.34	15.19	2.48	48.71	79.25

Discrete performance as at 31.05.2019 (%)						
	2015	2016	2017	2018	2019	
Fund	18.64	11.01	17.21	12.00	5.54	
Benchmark	13.18	8.64	15.02	7.31	1.96	
Share price	20.02	0.43	19.21	21.73	2.48	

Source: BMO Global Asset Management, Lipper

Performance data is in GBP $\mathfrak L$ terms. Investors should be aware that past performance should not be considered a guide to future performance. All fund performance data is net of all fees and expenses.

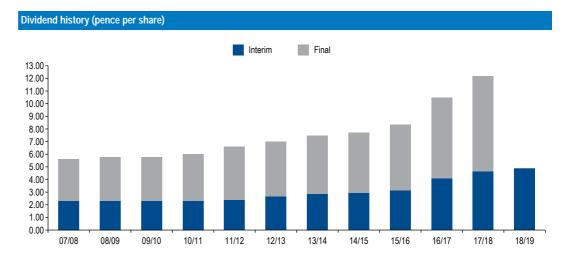
Risk warning

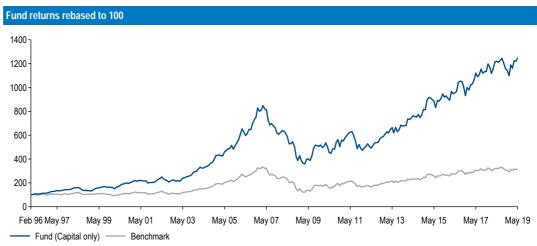
The value of investments and any income derived from them can go down as well as up as a result of market or currency movements and investors may not get back the original amount invested. The market value of the shares of TR Property may not reflect the underlying net asset value of the investments held by TR Property. TR Property is able to borrow to raise further funds for investment purposes if the fund manager and the board of directors consider that it may be commercially advantageous to do so. This is generally described as "gearing". An investment trust which has made investments as a result of gearing may have a more volatile share price as a result; gearing can increase shareholder returns in rising markets but conversely can increase the extent to which the value of the funds attributable to shareholders decreases in falling markets

Top holdings (%)	
VONOVIA SE	11.5
UNIBAIL-RODAMCO-WESTFIELD	7.4
LEG IMMOBILIEN AG	5.6
DEUTSCHE WOHNEN AG-BR	5.1
LAND SECURITIES GROUP PLC	5.0
SEGRO PLC	3.8
UNITE GROUP PLC	3.8
GECINA SA	3.7
FABEGE AB	3.5
COVIVIO	2.7

Sector allocation (%)	
Industrial	20.0
Offices	29.9
Other	5.0
Residential	33.5
Retail	21.1
TOTAL	109.5

Geographical allocation (%)	
Austria	0.7
Belgium	1.7
Central Europe	1.4
Denmark	0.1
Finland	0.1
France	14.6
Germany	30.5
Greece	0.0
Ireland	1.2
Italy	2.3
Netherlands	1.1
Norway	1.8
Other Overseas	0.0
Portugal	0.0
Russia	0.0
Spain	2.9
Sweden	9.5
Switzerland	0.2
UK	41.4
USA	0.0
TOTAL	109.5





FTSE International Limited ("FTSE") © FTSE 2018. "FTSE®" is a trade mark of the London Stock Exchange Group companies and is used by FTSE International Limited under licence. All rights in the FTSE indices and/or FTSE ratings vest in FTSE and/or its licensors. Neither FTSE nor its licensors accept any liability for any errors or omissions in the FTSE indices and/or FTSE ratings or underlying data. No further distribution of FTSE Data is permitted without FTSE's express written consent.

©2018 BMO. All rights reserved. Issued and approved by BMO, a trading name of BMO Asset Management Limited, which is authorised and regulated by the Financial Conduct Authority. Registered address and Head Office: Exchange House, Primrose Street, London, EC2A 2NY, United Kingdom