M&G Global Government Bond Class I GBP Inc



В	е	n	C	h	m	na	ır	k

Benchmark	Bloomberg Global Treasury Index Unhedged USD
Benchmark Category	Target
IA Sector	Global Bonds

Identification Codes

Sedol Code	B700F03
Mex Code	-
Isin Code	GB00B700F033
Citi Code	0ZEF

Fund Overview

Mid (20/05/2025)	851.12p
Distribution yield	4.25%
Underlying yield	3.76%
Fund size (28/02/2025)	£96.05m
Number of holdings	75
Ongoing Charges	0.50%
Launch date	04/10/1999

Fund Charges

Entry Charge	0.00%
Ongoing Charges	0.50%

Fund Background

Daily
12:00
OEIC
\$0.50
Pound Sterling
United Kingdom
Yes
Yes

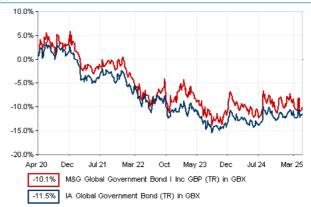
Dealing

Minimum Investment	-
Minimum Top Up	-
Minimum Regular Saving	-
Settlement Period: Buy	1 days
Settlement Period: Sell	1 days
Pricing Basis	Forward
Dealing Decimals	3

Aims

The Fund aims to provide a higher total return (the combination of capital growth and income), net of the Ongoing Charge Figure, than the average return of the IA Global Government Bond sector over any five-year period.

Performance



Discrete performance - to last month end

	30/04/20 to 30/04/21	30/04/21 to 30/04/22	30/04/22 to 30/04/23	30/04/23 to 30/04/24	30/04/24 to 30/04/25
Fund	-1.6%	-6.0%	-1.1%	-3.0%	1.3%
Sector	-4.0%	-5.0%	-2.6%	-3.0%	2.7%
Rank	11/20	11/21	3/21	12/22	19/23
Quartile	3	2	1	3	4

Annualised performance

		Annualised		
	3 Years to 30/04/25	5 Years to 30/04/25	10 Years to 30/04/25	
Fund	-1.0%	-2.1%	2.3%	
Sector	-1.0%	-2.4%	1.0%	
Rank	10/21	10/20	1/15	
Quartile	2	2	1	

Fund Managers



Name: Eva Sun-Wai Manager for: 4 years, 4 months

Ratings FE Crown

Fax number

Group Details

Group name M&G Investments
Group address 10 Fenchurch Avenue London EC3M 5AG United Kingdom
Group telephone 0800 390 390
Dealing telephone 0800 328 3196
Email info@mandg.co.uk
Homepage www.mandg.co.uk

Important Information

- Source of portfolio data: Broadridge. Source of performance data: FE fundinfo. We can't predict the future. Past performance isn't a guide to future performance. The figures shown are intended only to demonstrate performance history of the fund, after allowing for the impact of ongoing charges, but take no account of product charges. Ongoing charges may vary in the future and may be higher than they are now. Fund performance is based upon the movement of the daily price and is shown as total return in GBP with income reinvested. The value of your investment can go down as well as up so you might get back less than you put in.
- This factsheet is for information purposes only. If there is information or terminology included that you would like to discuss, then please contact an adviser. Investors should refer to their policy documentation and supporting brochures for fund availability, investment strategy, any product information and charges. Every care has been taken in populating this output, however it must be appreciated that neither Broadridge, Prudential nor their sources guarantee the accuracy, adequacy or completeness of this information or make any warranties regarding results from its usage.



Portfolio data accurate as at: 28/02/25

Top 10 Holdings

Name	% Weight	Sector	Country
1 TREASURY BOND 4.375% 15/11/2039	8.07%	Bonds	United States
2 GERMANY (FEDERAL REPUBLIC OF) 1% 15/08/2025	5.21%	Bonds	Germany
3 31/2% Treasury Gilt 2025	3.38%	Bonds	United Kingdom
4 TREASURY NOTE 0.875% 30/06/2026	2.84%	Bonds	United States
5 TREASURY NOTE 4.125% 15/11/2032	2.73%	Bonds	United States
6 TREASURY NOTE 4% 15/02/2034	2.63%	Bonds	United States
7 TREASURY (CPI) NOTE 1.125% 15/01/2033	2.51%	Bonds	United States
8 TREASURY (CPI) NOTE 1.75% 15/01/2034	2.45%	Bonds	United States
9 AUSTRALIA (COMMONWEALTH OF) 1.75% 21/06/2051	2.25%	Bonds	Australia
10 GERMANY (FEDERAL REPUBLIC OF) 0.5% 15/04/2030	2.25%	Bonds	Germany

Asset Allocation



Bond Sector Breakdown

Bonds	89.93%
Alternative Trading Strategies	9.15%
Non-Classified	2.14%
Cash and Equivalents	-1.21%

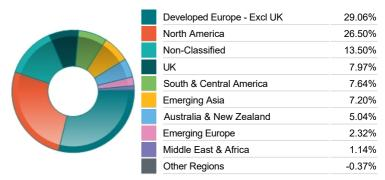
Fixed Interest Quality Profile

AAA	47.53%
AA	9.89%
A	2.51%
BBB	7.99%
Sub-Investment Grade	3.02%
Unknown Quality	18.99%
Cash and Equivalents	-1.21%
Other Asset Types	11.28%

Fixed Interest Currencies



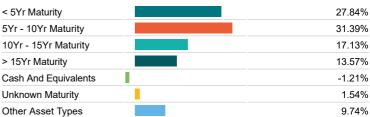
Regional Allocation



Top Country Breakdown

United States	24.76%
Germany	19.70%
Non-Classified	13.50%
United Kingdom	7.97%
Australia	4.17%
Italy	2.80%
Norway	2.68%
Other Countries	24.42%

Fixed Interest Maturity Profile



Important Information

- The Industry Classification Benchmark is a product of FTSE International Limited and has been licensed for use.
- "Prudential" is a trading name of The Prudential Assurance Company Limited, which is registered in England and Wales. Registered office at 10 Fenchurch Avenue, London EC3M 5AG. Registered number 15454. Authorised by the Prudential Regulation Authority and regulated by the Financial Conduct Authority and the Prudential Regulation Authority.