AS AT 31 DECEMBER 2023

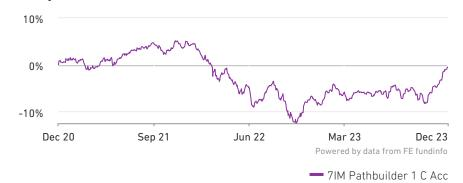
Investment objective

The fund aims to provide a return of capital and income over 5 years or more, which is consistent with its risk profile.

Investment strategy

The fund is part of the 7IM Pathbuilder Fund range which is made up of four funds with different risk profiles numbered 1-4. The fund is at the lowest end of the range. Through its long term strategic asset allocation (SAA) the Manager will customise the most suitable mix of asset classes for each of the Pathbuilder risk profiles.

Fund performance



Key information

Fund manager 7IM – Investment Team **Launch date** 09 December 2020

 Fund size
 £9.80m

 Initial charge
 0.00%

 Yield
 1.90%

Ex-dividend dates 01 June, 01 December

Distribution dates 31 July, 31 January‡

Authorised corporate director Seven Investment Management LLP

directorManageBase currencySterling

Domicile United Kingdom
Regulatory structure UK UCITS
Dealing settlement 12:00 GMT
Dealing frequency Daily

OCF (includes AMC)† 0.35% (incl. 0.22% AMC)

MiFID II classification Non-complex
Lump sum investment From £1000

C Accumulation

 ISIN
 GB00BMDPBQ86

 SEDOL
 BMDPBQ8

C Income

 ISIN
 GB00BMDPC090

 SEDOL
 BMDPC09

Rolling performance to 31/12/2023	Last 6m (%)	1y (%)	3ys (%)	5ys (%)	Since Launch (%)	
7IM Pathbuilder 1 C Acc	5.69	8.90	-1.60	-0.51		
Discrete performance		Q4 2022 - Q4 2023 (%)	Q4 2021 - Q4 2022 (%)	Q4 2020 - Q4 2021 (%)	Q4 2019 - Q4 2020 (%)	Q4 2018 - Q4 2019 (%)
7IM Pathbuilder 1 C Acc		8.90	-12.52	3.29		

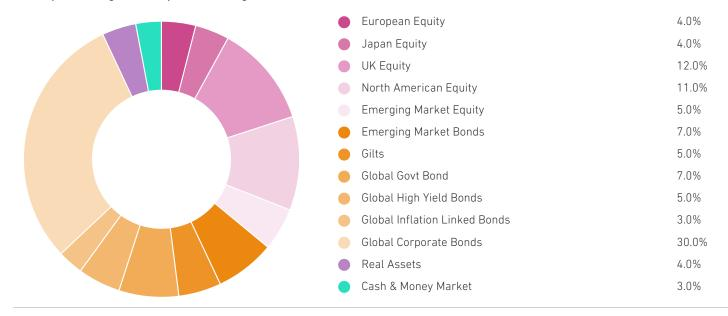
Past performance is not a reliable indicator of future results.

Source: FE fundinfo

AS AT 31 DECEMBER 2023

Strategic asset allocation

The chart below shows the long-term Strategic Asset Allocation (SAA) of the fund. The SAA forms the backbone of the fund and is reviewed annually. Percentages are subject to rounding.




Fund ratings*

defaqto

RISK RATING

Defagto





EValue



e Oxford Risk



AS AT 31 DECEMBER 2023

Top ten holdings	Holding weight (%)
iShares ESG Overseas Corporate Bond Index	15.9
Vanguard ESG Global Corp Bond Index Fund	13.9
Fidelity UK Index Fund	11.8
iShares MSCI USA ESG Screened ETF	11.1
HSBC Global Government Bond Fund	6.9
Lyxor UK Government Bond ETF	5.0
BNY Mellon Efficient Global High Yield Beta Fund	5.0
MSCI Emerging Markets Equity Future	5.0
iShares Environment & Low Carbon REITS Fund	4.2
HSBC European Equity Index	4.1
Total	82.9
Source: 7IM	

Fund availability

The 7IM funds are available via the majority of the major wraps, platforms and life and pension wrappers. If you would like further information please call us on 020 7760 8777.

Important information

The specific details of the funds including investment policy, charges and the particular risks associated with the funds are explained in the Prospectus and Key Investor Information Documentation (KIIDs) – a link to these is available via the 7IM website (www.7im.co.uk).

- ‡ Please allow up to 10 working days after the Distribution Date for dividends to be processed and applied to individual client accounts.
- † Ongoing Charges Figure includes 7IM Annual Management Charge. Source: KIIDs 06/10/2023.
- *7IM's funds are mapped against a selection of third party risk profiling tools to assist advisers as part of suitability assessments for clients. Such tools are however only one aspect of an adviser's suitability process and other such as the clients' investment term / horizon and knowledge and experience should also be considered. The methodology of third party risk profiling tools is not endorsed by 7IM and individual fund risk profiling scores may not correspond precisely to the risk indicators in the 7IM fund literature.