

This factsheet is as at 28 March 2024 unless otherwise specified.

# Xtrackers MSCI USA ESG UCITS ETF 1C

a sub fund of Xtrackers (IE) Plc

- Direct Investment in US Equities
- Provides diversified exposure to large and mid-cap equities that exhibit higher ESG characteristics, and lower carbon exposure compared to their peers

Fund information	
ISIN	IE00BFMNPS42
Share class currency	USD
Fund Currency	USD
Fund launch date	08 May 2018
Share class launch date	08 May 2018
Domicile	Ireland
Portfolio Methodology	Direct Replication
Sub-Portfolio Manager	DWS Investments UK Ltd
Investment Manager	DWS Investment GmbH
Custodian	State Street Custodial Services (Ireland) Limited
All-in fee <sup>1</sup>	0.15% p.a.
Income treatment	Capitalising
NAV per Share	USD 57.42
Total Fund Assets	USD 8.70 Billion
Total Shares Outstanding	146.43 Million
Reporting Fund	Yes

Please see additional information / Glossary

#### Reference Index key features

The MSCI USA Low Carbon SRI Leaders Index aims to reflect the performance of the following market:

- US large and mid-cap stocks with high ESG characteristics and low carbon exposures, relative to their peers
- Securities issued by entities failing to meet the following ESG standards are excluded: are associated with controversial, civilian and nuclear weapons and tobacco, are assigned an MSCI ESG Rating of 'CCC' or are unrated, derive revenues from thermal oil sands extraction and military defence weapons, and any issuer with a "Red" MSCI ESG Impact Monitor score of less than 1.
  - Reviewed on a quarterly basis

Additional information on the index, selection and weighting methodology is available at www.msci.com

### **Key Risks**

- -The value of your investment may go down as well as up and past performance does not predict future returns. Investor capital may be at risk up to a total loss.
- The value of an investment in shares will depend on a number of factors including, but not limited to, market and economic conditions, sector, geographical region and political events.
- The Fund is exposed to market movements in a single country or region which may be adversely affected by political or economic developments, government action or natural events that do not affect a fund investing in broader markets.
- The Fund follows a rules-based strategy which will deviate from the overall market or parent index. Your investment is likely to be less diversified and there is no guarantee that the index's 'rules-based' strategy will be achieved.

Listing and trading information					
Exchange	Bloomberg Ticker	Reuters RIC	Trading Currency		
Xetra	XZMU GY	XZMU.DE	EUR		
London Stock Exchange	XESU LN	XESU.L	GBP		
London Stock Exchange	XZMU LN	XZMU.L	USD		
SIX Swiss Exchange	XZMU SW	XZMU.S	CHF		
Italian Stock Exchange	XZMU IM	XZMU.MI	EUR		

Cumulative performance figures							
	1 Month	3 Months	6 Months	1 Year	3 Years	Annualised Volatility	
Share Class	3.68%	12.01%	26.35%	34.39%	41.93%	21.12%	
Index	3.68%	12.00%	26.24%	34.24%	41.63%	21.01%	
Tracking Difference	0.00%	0.01%	0.11%	0.15%	0.30%	-	
Tracking Error	0.02%	0.02%	0.10%	0.07%	0.04%	-	

Calendar year performance figures						
	2019	2020	2021	2022	2023	YTD
Share Class	34.20%	21.18%	32.40%	-21.71%	30.29%	12.01%
Index	34.08%	21.08%	32.37%	-21.77%	30.12%	12.00%
Tracking Difference	0.11%	0.10%	0.03%	0.06%	0.16%	0.01%
Tracking Error	0.03%	0.03%	0.02%	0.02%	0.07%	0.02%



Source: DWS, Index Provider

Rolling performance figures						
	3/19 - 3/20	3/20 - 3/21	3/21 - 3/22	3/22 - 3/23	3/23 - 3/24	Since launch
Share Class	-3.50%	56.66%	16.37%	-9.25%	34.39%	15.32%
Index	-3.60%	56.55%	16.35%	-9.32%	34.24%	15.23%
Tracking Difference	0.09%	0.12%	0.02%	0.08%	0.15%	0.19%
Tracking Error	0.03%	0.02%	0.02%	0.02%	0.07%	0.04%

Past performance does not predict future returns.



This factsheet is as at 28 March 2024 unless otherwise specified.

Top 10 ETF constituents					
Issuer	ISIN	Weight			
MICROSOFT-T ORD	US5949181045	11.34%			
NVIDIA ORD	US67066G1040	10.49%			
ALPHABET INC-CL A ORD	US02079K3059	4.20%			
ALPHABET INC-CL C ORD	US02079K1079	3.69%			
LILLY ORD	US5324571083	2.95%			
TESLA ORD	US88160R1014	2.36%			
VISA INCORPORATION ORD	US92826C8394	2.08%			
MASTERCARD ORD	US57636Q1040	1.90%			
HOME DEPOT ORD	US4370761029	1.79%			
JOHNSON&JOHNSON ORD	US4781601046	1.79%			

ETF Fundamentals	
ETF PE Ratio (Forward)	23.69
ETF PE Ratio (Trailing)	30.63
Number of Securities in the Fund	276

Source: DWS

Index information	
Index Name	MSCI USA Low Carbon SRI Leaders Index
Index Provider	MSCI INC.
Bloomberg Symbol	NU717287
Index Type	Total Return Net
Index Base Currency	USD
Index Rebalance Frequency	Quarterly

Source: Index Provider

Additional share classes available						
Share Class	ISIN	Currency Hedged	Income	AuM		
2C - EUR Hedged	IE0000MMQ5M5	EUR	Capitalising	USD 96.00 mn		
1D	IE000UMV0L21	_	Distribution	USD 199.04 mn		

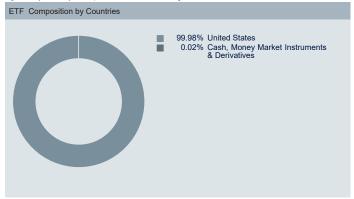
#### **Further information on Xtrackers**

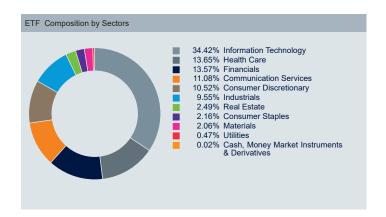
DWS Investments UK Limited 21 Moorfields London EC2Y 9DB United Kingdom

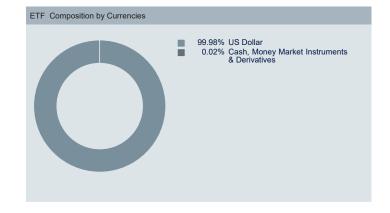
Hotline: +44 (0)20 7547 1747 Website: www.Xtrackers.com E-Mail: Xtrackers@dws.com

### MSCI USA ESG UCITS ETF

Source: DWS Figures may not always add up to 100.00% due to rounding







### **Additional Information**

A Glossary of Terms is available at Xtrackers.com.

ETF performance is shown on NAV basis, net of fees and index replication costs. Index performance is calculated on a total return basis. Volatility is calculated since launch of the share class.

This document is intended for information purposes only and does not create any legally binding obligations on the part of DWS Group GmbH & Co. KGaA and/or its affiliates (DWS)

This document has been prepared without consideration of the investment needs, objectives or financial circumstances of any investor. Without limitation, this document does not constitute an offer, an invitation to offer or a recommendation to enter into any transaction.

before making an investment decision, investors need to consider, with or without the assistance of an investment adviser, whether the investments and strategies described or provided by DWS are appropriate in light of their particular investment needs, objectives and financial circumstances.

Information in this document has been obtained or derived from sources believed to be reliable and current. However, accuracy or completeness of the sources cannot be guaranteed.

Information in this document has been obtained or derived from sources believed to be reliable and current. However, accuracy or completeness of the sources cannot be guaranteed. This document is not directed to, or intended for distribution to or use by, any person or entity who is a citizen or resident of or located in any locality, state, country or other jurisdiction, including the United States, where such distribution, publication, availability or use would be contrary to law or regulation or which would subject DWS to any registration or licensing requirement within such jurisdiction not currently met within such jurisdiction. Persons into whose possession this document may come are required to inform themselves of, and to observe, such restrictions. Xtrackers (IE) plc is an undertaking for collective investment in transferable securities (UCITS) in accordance with the applicable laws and regulations and set up as open-ended investment company with variable capital and segregated liability amongst its respective compartments. Investors must buy and must usually sell shares in Xtrackers UCITS ETFs on a secondary market with the assistance of an intermediary (e.g. a stockbroker) and may incur fees for doing so. In addition, investors may pay more than the current net asset value when buying shares and may receive less than the current net asset value when selling them. Before making any investment decision, investors should refer to the Risk Factors in the Prospectus and Key Investor Information Document.

decision, investors should refer to the risk if actions in the 1 prospectus and rey investor.

Tax treatment of the Xtrackers UCITS ETFs depends on the individual circumstances of each investor.

Xtrackers (IE) plc is incorporated in Ireland with registered number 393802 and has its registered office at 78 Sir John Rogerson's Quay, Dublin 2, Ireland. DWS Investment S.A. acts as the

Arrackers (IE) pic is incorporated in Ireland with registered number 3930/2 and has its registered onice at 78 Sir John Rogerson's Quay, Dublin 2, Ireland. DWS investment S.A. acts as the management company of Xtrackers (IE) pic. The Investment Company may decide to terminate the arrangements made for the marketing of this fund. Any investment decision in relation to a fund should be based solely on the latest version of the prospectus, the audited annual and, if more recent, un-audited semi-annual reports and the Key Investor Information Document (KIID), all of which are available in English upon request to DWS Investment S.A., 2, Boulevard Konrad Adenauer, L-1115 Luxembourg or on www.Xtrackers.com. A summary of investor rights is available at www.etf.dws.com under "About Us – How to Complain?".

PAST PERFORMANCE DOES NOT PREDICT FUTURE RETURNS.

© DWS Investments UK Limited, 2024. Authorised and regulated by the Financial Conduct Authority

## Index Disclaimer

The funds or securities referred to herein are not sponsored, endorsed, or promoted by MSCI, and MSCI bears no liability with respect to any such funds or securities or any index on which such funds or securities are based. The Prospectus of Xtrackers MSCI USA ESG UCITS ETF contains a more detailed description of the limited relationship MSCI has with Xtrackers and any related