# > BNY Mellon Global High Yield Bond Fund

## INVESTMENT MANAGER



#### Newton Investment Management: Newton aims to deliver outcomes for its clients across active equities,

income, absolute return, multi-asset, thematic and sustainable strategies. Its capabilities are driven by its global investment research platform which

harnesses a breadth of both fundamental and quantitative research.

## **GENERAL INFORMATION**

Total net assets (million) Distribution yield (%)	£ 67.07 6.44
Performance Benchmark	BofA Merrill Lynch Glo HY ex
	Bnk Cp&Jr Sub TR
IA Sector	£ High Yield
Lipper sector Lipper Gl	obal - Bond Global High Yield
Fund type	ICVC
Fund domicile	UK
Fund manager	Scott Freedman
Alternate	Ashwin Palta
Base currency	GBP
Currencies available	GBP
Fund launch	02 Oct 2000
Distribution dates	Monthly

## INSTITUTIONAL SHARES W (ACC.) SHARE

ASS		

OLAGO DE TAILO	
Inception date	03 Sep 2012
Min. initial investment	£ 500,000
Annual mgmt charge	0.50%
ISIN	GB00B7KWF216
Bloomberg	NEEHYWA
Sedol	B7KWF21
Registered for sale in:	GB
Ongoing charge*	0.65%

\*It should be noted that the ongoing charge figure shown includes ongoing charges in respect of other open-ended investment funds but excludes ongoing charges from closed-ended funds held. The ongoing charges from closed-ended funds held were 0.04% as at 31 December 2023.

For more details please read the KIID document.

# DEALING

09:00 to 17:00 each business day Valuation point: 12:00 London time

#### FUND STATISTICS - 3 YEARS

Jensen Alpha	-0.15
Beta	0.96
Correlation	0.95
Annualised Information Ratio	-0.65
Annualised Sharpe Ratio	-0.56
Annualised Tracking Error	2.65
R <sup>2</sup>	0.90
Annualised Standard Deviation	8.15
Maximum Drawdown	-20.87
VaR Normal 95%	-4.07

## INVESTMENT OBJECTIVE

The Fund aims to achieve income over the medium term (3-5 years).

PERFORMANCE DISCLOSURE

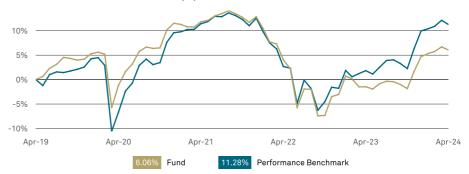
Past performance is not a guide to future performance. The value of investments can fall. Investors may not get back the amount invested. Income from investments may vary and is not guaranteed.

## PERFORMANCE BENCHMARK

The Fund will measure its performance against the ICE Bank of America Global High Yield ex Bank Capital & Junior Subordinated (100% Hedged into sterling) TR Index as a comparator benchmark (the "Benchmark"). The Fund will use the Benchmark as an appropriate comparator because it includes a broad representation of the asset class, credit quality, sectors and geographical areas in which the Fund predominantly invests.

The Fund is actively managed, which means the Investment Manager has absolute discretion to invest outside the Benchmark subject to the investment objective and policies disclosed in the Prospectus. While the Fund's holdings may include constituents of the Benchmark, the investment weightings in the portfolio are not influenced by the Benchmark. The investment strategy does not restrict the extent to which the Investment Manager may deviate from the Benchmark.

#### **5 YEAR CUMULATIVE PERFORMANCE (%)**



# PERFORMANCE SUMMARY (%)

						Annualise	d
	1M	3M	YTD	1YR	2YR	3YR	5YR
Institutional Shares W (Acc.)	-0.59	0.70	1.29	7.64	0.95	-1.75	1.18
Sterling Income Shares	-0.64	0.57	1.12	7.05	0.38	-2.30	0.61
Performance Benchmark	-0.76	0.80	1.20	9.28	4.09	-0.04	2.16
Sector	-0.33	0.88	1.62	9.70	3.67	0.91	2.70
No. of funds in sector	32	32	32	32	32	32	26
Quartile Institutional Shares W (Accumulation)	3	3	2	4	4	4	4
	2	019	2020	2021	:	2022	2023
Fund	1	0.66	5.92	1.21	-	14.10	7.99
Performance Benchmark	1:	2.22	5.11	2.71	-	12.74	11.96
Sector	1	1.46	3.94	4.46	-	10.82	11.10

### ANNUAL PERFORMANCE TO LAST QUARTER END (%)

From	Mar 2019	Mar 2020	Mar 2021	Mar 2022	Mar 2023
То	Mar 2020	Mar 2021	Mar 2022	Mar 2023	Mar 2024
Fund	-5.08	17.50	-3.12	-8.19	8.30

Source for all performance: Lipper as at 30 April 2024. Fund Performance for the Institutional Shares W (Accumulation) calculated as total return, including reinvested income net of UK tax and charges, based on net asset value. All figures are in GBP terms. The impact of an initial charge (currently not applied) can be material on the performance of your investment. Further information is available upon request.

SHARE CLASS TABLE

	Ongoing charge	ISIN	Sedol	Min. initial investment
Sterling Income Shares	1.19%	GB0009633073	963307	£ 1,000

# **CREDIT QUALITY BREAKDOWN (%)**

TOP 10 ISSUERS (%)

XTRACKERS USD HY

Brazil (Republic of)

Vodafone Group plc

**CPUK Finance Limited** 

Infineon Technologies

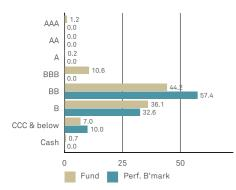
Colombia (Republic of)

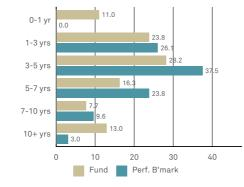
Mexico (United Mexican States)

ISHARES EURO H/Y CORP BOND

ISHARES USD H/Y CORP BOND

Petrobras Global Finance B.V.





# ASSET ALLOCATION (%)

Fund

3.4

3.1

3.0

2.3

2.3

2.0

1.9

1.4

1.4 1.3 **MATURITY DISTRIBUTION (%)** 

	Fund
Consumer	17.2
Industrial	15.3
Finance	13.5
Telecommunications	12.1
Technology	5.2
Media	2.2
Utility	1.6
Asset Backed/Securitisation	0.5
Cash	0.7
Other	31.8

## ACTIVE MONEY TOP OVERWEIGHT (%)

	Fund	Perf. B'mark			
Telecommunications	12.1	7.1			
Finance	13.5	9.3			
Technology	5.2	4.1			
Asset Backed/ Securitisation	0.5	0.0			
ACTIVE MONEY TOP UN	ACTIVE MONEY TOP UNDERWEIGHT (%)				

	Fund	Perf. B'mark
Industrial	15.3	28.5
Consumer	17.2	26.6
Media	2.2	6.0
Utility	1.6	4.8

# PORTFOLIO CHARACTERISTICS

	Fund	Perf. B'mark
Duration (in years)	3.2	3.6
No. of issuers	147	1,434

#### Source: BNY Mellon Investment Management EMEA Limited

#### **IMPORTANT INFORMATION**

For Professional Clients only. This is a financial promotion and is not investment advice. For a full list of risks applicable to this fund, please refer to the Prospectus. Before subscribing, investors should read the most recent Prospectus and KIID for each fund in which they want to invest. Go to www.bnymellonim.com. The Prospectus and KIID are available in English and in an official language of the jurisdictions in which the Fund is registered for public sale. Portfolio holdings are subject to change, for information only and are not investment recommendations. Calls may be recorded. For more information visit our Privacy Policy at www.bnymellonim.com. BNY Mellon is the corporate brand of The Bank of New York Mellon Corporation and its subsidiaries. The Fund is a sub-fund of BNY Mellon Investment Funds, an open-ended investment company with variable capital (ICVC) with limited liability between sub-funds. Incorporated in England and Wales: registered number IC27. The Authorised Corporate Director (ACD) is BNY Mellon Fund Managers Limited (BNY MFM), incorporated in England and Wales: No. 1998251. Registered address: BNY Mellon Centre, 160 Queen Victoria Street, London EC4V 4LA. Authorised and regulated by the Financial Conduct Authority. Issued in the UK by BNY Mellon Investment EMEA Limited, BNY Mellon Centre, 160 Queen Victoria Street, London EC4V 4LA. Registered in England No. 1118580. Authorised and regulated by the Financial Conduct Authority. Newton is a member of the IA.

MIS0015-300624

Issued on 12/05/2024