

# FIXED INTEREST MONTHLY INCOME FUND

Annualised

# I Acc ISIN GB00BXVMC989

# Investment objective

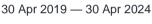
The Fund aims to provide a high income. Performance target: To outperform the IA Sterling Strategic Bond sector average, after the deduction of charges, over any 5 year period. For the fund's investment policy, refer to the Additional fund information on page 3. Past performance does not predict future returns.

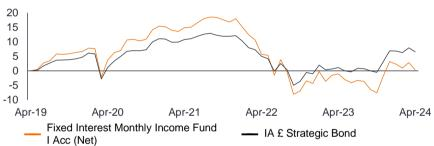
# Performance (%)

Returns	•	3 Month		1 Year	3 Year	5 Year	10 Year	Since inception (19/06/15)
I Acc (Net)	-2.43	-1.95	-2.74	1.43	-4.42	0.07	_	2.14
Peer Group	-1.28	-0.24	-0.32	5.38	-1.30	1.28	_	2.17

Cumulative

## **Cumulative growth - GBP**





12 month rolling	Mar 2023- Mar 2024	Mar 2022- Mar 2023	Mar 2021- Mar 2022	Mar 2020- Mar 2021	Mar 2019- Mar 2020
I Acc (Net)	4.39	-10.98	-2.56	16.07	-1.42
Peer Group	7.27	-6.20	-2.39	13.04	-2.13

Performance is on a net of fees basis, with gross income reinvested. Source: at 30/04/24. © 2024 Morningstar, Inc. All rights reserved. The information contained herein: (1) is proprietary to Morningstar and/or its content providers; (2) may not be copied or distributed; and (3) is not warranted to be accurate, complete, or timely. Neither Morningstar nor its content providers are responsible for any damages or losses arising from any use of this information. Past performance does not predict future returns. Performance/performance target related data will display only where relevant to the share class inception date and annualised target time period. The value of an investment and the income from it can fall as well as rise and you may not get back the amount originally invested. Source for target returns (where applicable) - Janus Henderson Investors.

## **Fund details**

Inception date	28 March 1979
Total net assets	1.07bn
Asset class	Fixed Income
Domicile	United Kingdom
Structure	Unit Trust
Base currency	GBP
Peer group	IA Sterling Strategic Bond
i eei gioup	sector

For benchmark/usage description, refer to Additional fund information on page 3.

## Share class information

Inception date	19 June 2015
Distribution type	Accumulation Net
Distribution frequency	Monthly
Distribution yield	4.90%
Underlying yield	4.30%
Currency	GBP
Minimum initial investment	3,000,000

The Distribution and Underlying Yields are based on a snapshot of the portfolio on that day. The yield does not include any preliminary charge and investors may be subject to tax on distributions.

# Portfolio management

John Pattullo, ASIP	Manager since 2011
Jenna Barnard, CFA	Manager since 2012
Nicholas Ware	Manager since 2011

# Ratings

Morningstar Medalist Rating<sup>TM</sup>

Effective 25/08/2023



Analyst-Driven%: 100.00 Data Coverage%: 100.00



For more information, refer to page 3.

Marketing communication Page 1 / 4

### Characteristics

Number of holdings: Debt issues	230
Duration (years)	8.01
Weighted average life (years)	10.01
Yield to worst (%)	5.60

Top sectors (%)	Fund
High Yield Non-Financial Corporate Bonds	40.02
Investment Grade Financial Corporate Bonds	20.85
Investment Grade Non-Financial Corporate Bonds	16.40
High Yield Financial Corporate Bonds	5.85
Government Bonds	4.66
Loans	4.27
Asset or Mortgage Backed	3.63
Cash and Derivatives	2.24
Preference Shares	2 07

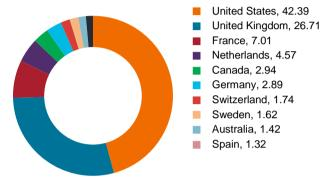
Credit quality of fixed income holdings (%)	Fund
AAA	3.62
AA	4.68
A	3.47
BBB	33.78
BB	25.07
В	20.80
Not Rated	2.07
Secured Loans	4.27

Bond credit quality ratings provided by Janus Henderson Investors is based on the average of ratings from Moody's, Standard & Poor's and Fitch where all three agencies have provided a rating. If only two agencies rate a security, the average is on those. If only one agency rates a security, that rating is used. Ratings are measured on a scale that ranges from AAA (highest) to CCC (lowest). Swaps, Options, Cash and Bond Futures are separately grouped.

Top holdings (%)	Fund
Nationwide Building Society	2.07
Service Corp International 4.625% 2027	1.74
Fannie Mae Pool 3.00% 2052	1.60
Canadian Government Bond 3.00% 2034	1.55
Ziggo 4.875% 2030	1.46
TMNL 3.75% 2029	1.37
Galaxy Bidco 6.50% 2026	1.35
Lorca Telecom Bondco 4.00% 2027	1.32
Scottish Widows 7.00% 2043	1.28
Co-operative Group 2011 7.50% 2026	1.07
Total	14.80

References made to individual securities should not constitute or form part of any offer or solicitation to issue, securities mentioned in the report.

## Top countries (%)



### Codes

ISIN	GB00BXVMC989
Bloomberg	HEFIMIA
SEDOL	BXVMC98
WKN	A2QSAJ

# Fees & charges (%)

Annual management charge (AMC)	0.60
Ongoing charge (OCF)	0.70

All ongoing charges stated are as per latest published report and accounts.

Fund charges will impact the value of your investment. In particular, the ongoing charges applicable to each fund will dilute investment performance, particularly over time. For further explanation of charges please visit our Fund Charges page at www.janushenderson.com.

Under some circumstances initial charges may apply. Please refer to the Prospectus for more details.

## Additional fund information

Tax assumptions and reliefs depend upon an investor's particular circumstances and may be subject to change. From 18 March 2021, the Janus Henderson Preference & Bond Fund merged into the Janus Henderson Fixed Interest Monthly Income Fund. Sector Breakdown: Preference Shares value includes Nationwide CCDS (core capital deferred share) and Cash includes the present value of FX contracts. Fund size at 12pm on last business day of month. 100% of the Annual Management Charge is taken from capital. Please note: due to rounding the figures in the holdings breakdowns may not add up to 100%. Performance for the share class is calculated at 12pm and performance of the index is calculated as at close of business. Note that any differences among portfolio securities currencies, share class currencies and costs to be paid or represented in currencies other than your home currency will expose you to currency risk. Costs and returns may increase or decrease as a result of currency and exchange rate fluctuations. The month-end duration of the fund (in years) is shown on page 2. Duration measures the sensitivity of a bond fund to interest rate changes; the larger the figure, the more sensitive is the bond fund to a movement in interest rates. Investment into the fund will acquire units/shares of the fund itself and not the underlying assets owned by the fund. Cash balances and exposures are based on settled and unsettled trades as at the reporting date. The Investment Association (IA) groups funds with similar geographic and/or investment remit into sectors. The Fund's ranking within the sector (as calculated by a number of data providers) forms the basis of the Fund's performance target and can be a useful performance comparison against other funds with similar aims.

### Investment policy

The Fund invests at least 80% of its assets in a global portfolio of bonds of any quality, including high yield (non-investment grade) bonds, issued by governments, companies or any other type of issuer. Where investments are made in assets in currencies other than Sterling, the Fund will seek to hedge at least 80% of those assets back to Sterling to largely remove the risk of currency exchange rate movements. The Fund may also hold other assets including preference shares, cash and money market instruments. In certain market conditions, the Fund may invest more than 35% of its assets in government bonds issued by any one body. The Investment Adviser may use derivatives (complex financial instruments), including total return swaps, with the aim of making investment gains in line with the Fund's objective, to reduce risk or to manage the Fund more efficiently. The Fund is actively managed with reference to the IA Sterling Strategic Bond sector average, which is based on a peer group of broadly similar funds, as this forms the basis of the Fund's performance target. The Investment Adviser has complete freedom to choose individual investments for the Fund and to vary allocations between different types of bonds.

## Investment strategy

The Investment Adviser aims to build a diverse portfolio of high yielding fixed interest securities to provide a reliable monthly income over the long term with an acceptable level of risk. With no formal index benchmark to follow, but with a strong focus on income generation, the portfolio managers actively respond to economic and market conditions and alter the portfolio to benefit from the best available sources of income in the developed fixed income markets through careful macroeconomic research and company analysis.

#### Fund specific risks

When the Fund, or a share/unit class, seeks to mitigate exchange rate movements of a currency relative to the base currency (hedge), the hedging strategy itself may positively or negatively impact the value of the Fund due to differences in short-term interest rates between the currencies. The Fund could lose money if a counterparty with which the Fund trades becomes unwilling or unable to meet its obligations, or as a result of failure or delay in operational processes or the failure of a third party provider. CoCos can fall sharply in value if the financial strength of an issuer weakens and a predetermined trigger event causes the bonds to be converted into shares/units of the issuer or to be partly or wholly written off. An issuer of a bond (or money market instrument) may become unable or unwilling to pay interest or repay capital to the Fund. If this happens or the market perceives this may happen, the value of the bond will fall. When interest rates rise (or fall), the prices of different securities will be affected differently. In particular, bond values generally fall when interest rates rise (or are expected to rise). This risk is typically greater the longer the maturity of a bond investment. The Fund invests in high yield (non-investment grade) bonds and while these generally offer higher rates of interest than investment grade bonds, they are more speculative and more sensitive to adverse changes in market conditions. The Fund may use derivatives to help achieve its investment objective. This can result in leverage (higher levels of debt), which can magnify an investment outcome. Gains or losses to the Fund may therefore be greater than the cost of the derivative. Derivatives also introduce other risks, in particular, that a derivative counterparty may not meet its contractual obligations. Securities within the Fund could become hard to value or to sell at a desired time and price, especially in extreme market conditions when asset prices may be falling, increasing the risk of investment losses. Som

## Source for fund ratings/awards

Overall Morningstar Rating™ is shown for Janus Henderson share classes achieving a rating of 4 or 5. Morningstar Medalist Rating™ Ratings should not be taken as a recommendation. For more detailed information about Morningstar Ratings, including its methodology, please go to <a href="www.global.morningstar.com/managerdisclosures">www.global.morningstar.com/managerdisclosures</a>. Funds worthy of Square Mile recommendation's may be rated as AAA, AA or A. Square Mile expects any active fund to add value over a corresponding passive strategy where such an option exists and this should be reflected in the fund's objective. This added value is provided by the production of relatively high risk adjusted returns over a suitable time period. When rating funds Square Miles constantly ask themselves whether they would be happy to invest our own money in the funds. The Square Mile A rating is assigned to funds in which they have confidence that the fund over an investment cycle will meet its stated objectives. FE fundinfo Crown Fund Rating is shown for Janus Henderson funds achieving a Crown Fund Rating of 3, 4 or 5.

# Glossary

#### Discount

When the market price of a security is thought to be less than its underlying value, it is said to be 'trading at a discount'. Within investment trusts, this is the amount by which the price per share of an investment trust is lower than the value of its underlying net asset value. The opposite of trading at a premium.

#### **Distribution Yield**

The Distribution Yield reflects the amounts that may be expected to be distributed over the next 12 months as a percentage of the mid-market share price of the fund at the date shown.

#### Duration

How far a fixed income security or portfolio is sensitive to a change in interest rates, measured in terms of the weighted average of all the security/portfolio's remaining cash flows (both coupons and principal). It is expressed as a number of years. The larger the figure, the more sensitive it is to a movement in interest rates. 'Going short duration' refers to reducing the average duration of a portfolio. Alternatively, 'going long duration' refers to extending a portfolio's average duration.

#### Future

A contract between two parties to buy or sell a tradable asset, such as shares, bonds, commodities or currencies, at a specified future date at a price agreed today. A future is a form of derivative.

#### Gilts

British government bonds sold by the Bank of England, done to finance the British national debt.

### High yield bond

A bond which has a lower credit rating below an investment grade bond. It is sometimes known as a sub-investment grade bond. These bonds usually carry a higher risk of the issuer defaulting on their payments, so they are typically issued with a higher coupon to compensate for the additional risk.

#### Ontion

A derivative instrument where one party pays/receives the total return of the underlying asset or market index, in exchange for payments typically linked to LIBOR.

#### Swaps

A derivative contract between two parties where pre-determined cash flows of two financial instruments are exchanged. Swaps can help to hedge risk and minimise uncertainty; for example currency swaps can be used to minimise foreign currency exposure.

#### Tracking error

This measures how far a portfolio's actual performance differs from its benchmark index. The lower the number, the more closely it resembles the index.

#### **Underlying Yield**

The Underlying Yield reflects the annualised income net of expenses of the fund (calculated in accordance with relevant accounting standards) as a percentage of the mid-market share price of the fund at the date shown.

### Weighted Average Life (WAL)

The average time taken (in years) for the principal to be repaid for securitised assets, or the probable time to maturity for non-securitised assets. Securitised assets, also known as 'asset backed' securities, represent a pool of other interest bearing assets such as loans and mortgages. The value is based on the cash flows of the underlying assets.

## Yield to worst

If a bond has special features, such as a call (ie, the issuer can call the bond back at a date specified in advance), the yield to worst is the lowest yield the bond can achieve provided the issuer does not default.

## FOR MORE INFORMATION PLEASE VISIT JANUSHENDERSON.COM



Unless otherwise indicated all figures sourced from Morningstar, Datastream, BNP Paribas and Janus Henderson Investors. Marketing Communication. Past performance does not predict future returns. Please note the views, opinions and forecasts expressed in this document are based on Janus Henderson Investors research, analysis and house views at the time of publication. Third party data is believed to be reliable, but its completeness and accuracy is not guaranteed. Please read all scheme documents before investing. Before entering into an investment agreement in respect of an investment referred to in this document, you should consult your own professional and/or investment adviser. The value of an investment and the income from it can fall as well as rise and you may not get back the amount originally invested. Tax assumptions and reliefs depend upon an investor's particular circumstances and may change if those circumstances or the law change. If you invest through a third party provider you are advised to consult them directly as charges, performance and terms and conditions may differ materially than those shown on this document. Nothing in this document is intended to or should be construed as advice. This communication does not constitute an offer or a recommendation to sell or purchase any investment. It does not form part of any contract for the sale or purchase of any investment. Any investment application will be made solely on the basis of the information contained in the Prospectus (including all relevant covering documents), which will contain investment restrictions. This document is intended as a summary only and potential investors must read the prospectus, and where relevant, the key investor information document before investing. We may record telephone calls for our mutual protection, to improve customer service and for regulatory record keeping purposes. Issued in UK by Janus Henderson Investors. Janus Henderson Investors is the name under which investment products and services are provided by Janus Henderson Investors International Limited (reg no. 3594615), Janus Henderson Investors UK Limited (reg. no. 906355), Janus Henderson Fund Management UK Limited (reg. no. 2678531), (each registered in England and Wales at 201 Bishopsgate, London EC2M 3AE and regulated by the Financial Conduct Authority) and Janus Henderson Investors Europe S.A. (reg no. B22848 at 78, Avenue de la Liberté, L-1930 Luxembourg, Luxembourg and regulated by the Commission de Surveillance du Secteur Financier). In Ireland the Facilities Agent is BNP Paribas Fund Administration Services (Ireland) Limited. Janus Henderson is a trademark of Janus Henderson Group plc or one of its subsidiaries. © Janus Henderson Group plc.