

This factsheet is as at 28 March 2024 unless otherwise specified.

# Xtrackers MSCI Africa Top 50 Swap UCITS ETF 1C

## a sub fund of Xtrackers

#### At a Glance

- Exposure to African equities
- Provides diversified exposure to the top 50 blue chip African stocks, with 85% market representation
- Index includes Emerging Market and Frontier Market Countries

Fund information	
ISIN	LU0592217524
Share class currency	USD
Fund Currency	USD
Fund launch date	09 May 2011
Domicile	Luxembourg
Portfolio Methodology	Substitute Basket + Swap
Sub-Portfolio Manager	DWS Investments UK Ltd
Investment Manager	DWS Investments UK Ltd
Custodian	State Street Bank International GmbH, Luxembourg Branch
All-in fee <sup>1</sup>	0.65% p.a.
Income treatment	Capitalising
Active swap counterparties	HSBC Bank Plc
NAV per Share	USD 6.35
Total Fund Assets	USD 27.56 Million
Total Shares Outstanding	4.34 Million
Reporting Fund	Yes

#### Please see additional information / Glossary.

#### Reference Index key features

The MSCI EFM Africa Top 50 Capped TRN Index aims to reflect the performance of the following market:

- Large and mid-cap companies from Africa
- Covers approximately 85% of free-float market capitalisation
- Weighted by free-float adjusted market capitalisation, with caps to ensure compliance with UCITS diversification laws
- Reviewed on a quarterly basis

Additional information on the index, selection and weighting methodology is available at www.msci.com

#### **Key Risks**

- —The value of your investment may go down as well as up and past performance does not predict future returns. Investor capital may be at risk up to a total loss.
- —The Fund is exposed to the currency markets which may be highly volatile. Large price swings can occur in such markets within very short periods and may result in your investment suffering a loss.
- —The value of an investment in shares will depend on a number of factors including, but not limited to, market and economic conditions, sector, geographical region and political events.
- —The Fund is exposed to market movements in a single country or region which may be adversely affected by political or economic developments, government action or natural events that do not affect a fund investing in broader markets.
- —The Fund will enter into a derivative with a counterparty. If the counterparty fails to make payments (for example, it becomes insolvent) this may result in your investment suffering a loss.
- —The Fund is exposed to less economically developed economies (known as frontier / pre-emerging markets) which involve much greater risks than well-developed economies and emerging markets. Political unrest, less government regulation, economic downturn and limited liquidity may be much more likely and could therefore affect the value of your investment.

Listing and trading information							
Exchange	Bloomberg Ticker	Reuters RIC	Trading Currency				
London Stock Exchange	XMAF LN	XMAF.L	USD				
Xetra	XMKA GY	XMKA.DE	EUR				

Cumulative performance figures						
	1 Month	3 Months	6 Months	1 Year	3 Years	Annualised Volatility
Share Class	-1.15%	-6.34%	3.45%	-2.82%	-19.73%	19.78%
Index	-1.06%	-6.08%	4.01%	-1.73%	-16.98%	19.40%
Tracking Difference	-0.09%	-0.26%	-0.56%	-1.10%	-2.74%	-
Tracking Error	0.03%	0.03%	0.04%	0.04%	0.05%	-

Calendar year performance figure	es					
	2019	2020	2021	2022	2023	YTD
Share Class	12.83%	-9.12%	5.00%	-12.93%	-1.51%	-6.34%
Index	14.13%	-7.17%	6.60%	-12.09%	-0.37%	-6.08%
Tracking Difference	-1.30%	-1.95%	-1.60%	-0.85%	-1.14%	-0.26%
Tracking Error	0.05%	0.07%	0.07%	0.04%	0.04%	0.03%

Historical F	Performance
%	
30	"A.,
15	MANA MANA MANA
0	A A MANAGE TO A MANAGEMENT TO A MANAGEMENT OF THE PARTY O
-15	
-30	A Maria A Maria
-45	
	—Fund —Benchmark
Date	Mar12 Mar14 Mar16 Mar18 Mar20 Mar22 Mar24

Source: DWS, Index Provider

Rolling performance figures											
	3/14 - 3/15	3/15 - 3/16	3/16 - 3/17	3/17 - 3/18	3/18 - 3/19	3/19 - 3/20	3/20 - 3/21	3/21 - 3/22	3/22 - 3/23	3/23 - 3/24	Since launch
Share Class	-0.80%	-19.72%	2.03%	25.82%	-17.91%	-33.16%	54.96%	5.34%	-21.58%	-2.82%	-1.67%
Index	0.20%	-18.88%	4.08%	27.26%	-16.92%	-32.24%	58.32%	6.54%	-20.71%	-1.73%	-0.49%
Tracking Difference	-1.00%	-0.85%	-2.05%	-1.44%	-0.99%	-0.92%	-3.36%	-1.21%	-0.87%	-1.10%	-1.04%
Tracking Error	0.04%	0.06%	0.78%	0.04%	0.04%	0.07%	0.07%	0.06%	0.04%	0.04%	0.23%

Past performance does not predict future returns.

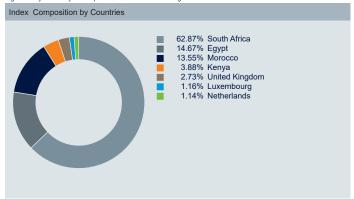


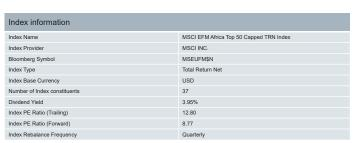
This factsheet is as at 28 March 2024 unless otherwise specified.

	Top 10 index constituents							
	Issuer	ISIN	Weight					
	ATTIJARIWAFA BANK SA ORD	MA0000012445	9.42%					
	COMMERCIAL INTERNATIONAL BANK ORD	EGS60121C018	8.32%					
	NASPERS-N- ORD	ZAE000325783	8.21%					
	EFG HERMES HOLDING SAE ORD	EGS69101C011	6.35%					
	FIRSTRAND ORD	ZAE000066304	5.03%					
	STANDARD BK GRP ORD	ZAE000109815	4.84%					
	GOLD FIELDS ORD	ZAE000018123	4.79%					
	DOUJA PROMOTION GROUPE ADDOHA ORD	MA0000011512	4.12%					
	SAFARICOM ORD	KE1000001402	3.88%					
	MTN ORD	ZAE000042164	3.53%					

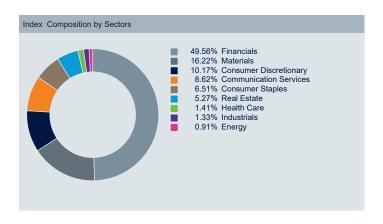
### MSCI EFM Africa Top 50 Capped TRN Index

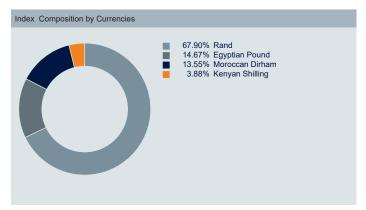
Source: Index provider as at 29 December 2023 Figures may not always add up to 100.00% due to rounding





Source: Index Provider





#### **Further information on Xtrackers**

DWS Investments UK Limited 21 Moorfields London EC2Y 9DB United Kingdom

Hotline: +44 (0)20 7547 1747 Website: www.Xtrackers.com E-Mail: Xtrackers@dws.com

# **Additional Information**

A Glossary of Terms is available at Xtrackers.com.

ETF performance is shown on NAV basis, net of fees and index replication costs. Index performance is calculated on a total return basis. Volatility is calculated since launch of the share class.

#### Disclaimer

This document is intended for information purposes only and does not create any legally binding obligations on the part of DWS Group GmbH & Co. KGaA and/or its affiliates (DWS).

This document has been prepared without consideration of the investment needs, objectives or financial circumstances of any investor. Without limitation, this document does not constitute an offer, an invitation to offer or a recommendation to enter into any transaction.

Before making an investment decision, investors need to consider, with or without the assistance of an investment adviser, whether the investments and strategies described or provided by DWS are

appropriate in light of their particular investment needs, objectives and financial circumstances.

Information in this document has been obtained or derived from sources believed to be reliable and current. However, accuracy or completeness of the sources cannot be guaranteed

This document is not directed to, or intended for distribution to or use by, any person or entity who is a citizen or resident of or located in any locality, state, country or other jurisdiction, including the United States, where such distribution, publication, availability or use would be contrary to law or regulation or which would subject DWS to any registration or licensing requirement within such jurisdiction not currently met within such jurisdiction. Persons into whose possession this document may come are required to inform themselves of, and to observe, such restrictions.

Ktrackers is an undertaking for collective investment in transferable securities (UCITS) in accordance with the applicable laws and regulations and set up as open-ended investment company with variable capital and segregated liability amongst its respective compartments.

Investors must buy and must usually sell shares in Xtrackers UCITS ETFs on a secondary market with the assistance of an intermediary (e.g., a stockbroker) and may incur fees for doing so. In addition,

investors may pay more than the current net asset value when buying shares and may receive less than the current net asset value when selling them. Before making any investment decision, investors should refer to the Risk Factors in the Prospectus and Key Investor Information Document.

Tax treatment of the Xtrackers UCITS ETFs depends on the individual circumstances of each investor.

Xtrackers is incorporated in the Grand Duchy of Luxembourg, is registered with the Luxembourg Trade and Companies' Register under number B-119.899 and has its registered office at 49, avenue J.F. Kennedy, L-1855 Luxembourg. DWS Investment S.A. acts as the management company of Xtrackers. The Investment Company may decide to terminate the arrangements made for the marketing

Any investment decision in relation to a fund should be based solely on the latest version of the prospectus, the audited annual and, if more recent, un-audited semi-annual reports and the Key Investor Information Document (KIID), all of which are available in English upon request to DWS Investment S.A., 2, Boulevard Konrad Adenauer, L-1115 Luxembourg or on www.Xtrackers.com. A summary of investor rights is available at www.etf.dws.com under "About Us – How to Complain?".

PAST PERFORMANCE DOES NOT PREDICT FUTURE RETURNS.

© DWS Investments UK Limited, 2024. Authorised and regulated by the Financial Conduct Authority.

#### **Index Disclaimer**

The funds or securities referred to herein are not sponsored, endorsed, or promoted by MSCI, and MSCI bears no liability with respect to any such funds or securities or any index on which such funds or securities are based. The Prospectus of Xtrackers MSCI Africa Top 50 Swap UCITS ETF contains a more detailed description of the limited relationship MSCI has with Xtrackers and any related funds.