

This factsheet is as at 28 March 2024 unless otherwise specified.

Xtrackers Harvest FTSE China A-H 50 UCITS ETF 1D

a sub fund of Xtrackers

At a Glance

- Direct investment in Chinese equities
- Top 50 largest companies tradied on the Shanghai or Shenzhen Stock Exchange
- Unique combination of A and H shares

Reference Index key features

The FTSE China A-H 50 Index Total Return Gross aims to reflect the performance of the following market:

- Chinese stocks listed in mainland China, and overseas
- The 50 largest and most liquid companies (H Shares, A Shares)
- Weighted by free-float adjusted market capitalisation
- Quarterly index review, largest component capped at 9%

Additional information on the index, selection and weighting methodology is available at www.ftse.com

Fund information	
ISIN	LU1310477036
Share class currency	USD
Fund Currency	USD
Fund launch date	22 March 2016
Domicile	Luxembourg
Portfolio Methodology	Direct Replication
Sub-Portfolio Manager	Harvest Global Investments Ltd
Investment Manager	Harvest Global Investments Ltd
Custodian	State Street Bank International GmbH, Luxembourg Branch
All-in fee ¹	0.65% p.a.
Income treatment	Distribution
NAV per Share	USD 23.59
Total Fund Assets	USD 9.43 Million
Total Shares Outstanding	400,000.00
Reporting Fund	Yes

¹ Please see additional information / Glossary.

Key Risks

- —The value of your investment may go down as well as up and past performance does not predict future returns. Investor capital may be at risk up to a total loss.
- —The Fund is exposed to less economically developed economies (known as emerging markets) which involve greater risks than well developed economies. Political unrest and economic downturn may be more likely and will affect the value of your investment.
- —The value of an investment in shares will depend on a number of factors including, but not limited to, market and economic conditions, sector, geographical region and political events.
- —The Fund is exposed to market movements in a single country or region which may be adversely affected by political or economic developments, government action or natural events that do not affect a fund investing in broader markets.

Listing and trading information				
Exchange	Bloomberg Ticker	Reuters RIC	Trading Currency	
London Stock Exchange	AH50 LN	AH50.L	USD	
Xetra	AH50 GY	AH50.DE	EUR	

Cumulative performance figures						
	1 Month	3 Months	6 Months	1 Year	3 Years	Annualised Volatility
Share Class	1.28%	1.36%	-3.85%	-13.67%	-33.78%	22.02%
Index	1.40%	1.72%	-3.29%	-12.61%	-31.60%	20.33%
Tracking Difference	-0.13%	-0.36%	-0.57%	-1.06%	-2.19%	-
Tracking Error	0.48%	0.51%	0.50%	0.48%	0.79%	-

Calendar year performance figures						
	2019	2020	2021	2022	2023	YTD
Share Class	36.74%	28.05%	-5.88%	-21.40%	-11.97%	1.36%
Index	38.86%	29.52%	-4.97%	-20.34%	-11.11%	1.72%
Tracking Difference	-2.12%	-1.46%	-0.91%	-1.06%	-0.86%	-0.36%
Tracking Error	1.87%	1.76%	1.34%	0.69%	0.49%	0.51%



Source: DWS, Index Provider

Rolling performance figures									
	3/16 - 3/17	3/17 - 3/18	3/18 - 3/19	3/19 - 3/20	3/20 - 3/21	3/21 - 3/22	3/22 - 3/23	3/23 - 3/24	Since launch
Share Class	13.42%	30.12%	1.31%	-5.78%	47.09%	-15.87%	-8.82%	-13.67%	4.04%
Index	15.21%	31.42%	2.37%	-4.74%	49.24%	-15.15%	-7.75%	-12.61%	5.28%
Tracking Difference	-1.79%	-1.30%	-1.06%	-1.05%	-2.15%	-0.72%	-1.07%	-1.06%	-1.70%
Tracking Error	1.07%	1.85%	3.12%	1.93%	1.71%	1.18%	0.53%	0.48%	1.68%

Past performance does not predict future returns.

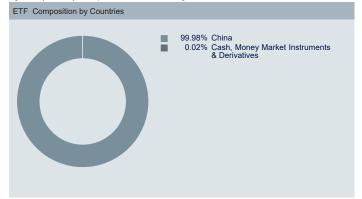


This factsheet is as at 28 March 2024 unless otherwise specified.

Top 10 ETF constituents						
Issuer	ISIN	Weight				
MOUTAI ORD A	CNE0000018R8	15.12%				
CONTEMPORARY AMPEREX TECHNOLOGY LT	CNE100003662	5.92%				
CHINA MERCHANTS BANK LTD H	CNE1000002M1	4.62%				
CHINA YANGTZE POWER LTD A	CNE000001G87	4.33%				
WULIANGYE YIBIN LTD A	CNE000000VQ8	4.22%				
PING AN INSURANCE (GROUP) CO OF CH	CNE1000003X6	2.95%				
AGRICULTURAL BANK OF CHINA LTD H	CNE100000Q43	2.83%				
INDUSTRIAL AND COMMERCIAL BANK OF	CNE1000003G1	2.79%				
BYD LTD H	CNE100000296	2.57%				
SHENZHEN MINDRAY BIO-MEDICAL ELECT	CNE100003G67	2.42%				

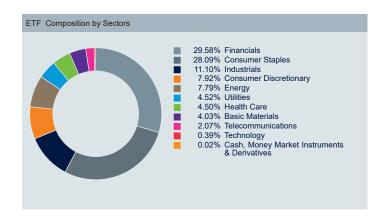
Harvest FTSE China A-H 50 UCITS ETF

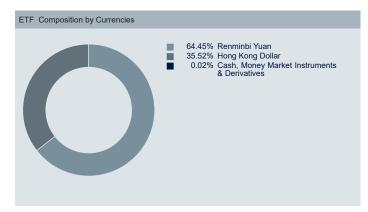
Source: DWS Figures may not always add up to 100.00% due to rounding



Index information	
Index Name	FTSE China A-H 50 Index Total Return Gross
Index Provider	FTSE International Limited
Bloomberg Symbol	FCAH50TR
Index Type	Total Return Gross
Index Base Currency	CNY
Index Rebalance Frequency	Quarterly

Source: Index Provider





Further information on Xtrackers

DWS Investments UK Limited 21 Moorfields London EC2Y 9DB United Kingdom

Hotline: +44 (0)20 7547 1747 Website: www.Xtrackers.com E-Mail: Xtrackers@dws.com

Additional Information

A Glossary of Terms is available at Xtrackers.com.

ETF performance is shown on NAV basis, net of fees and index replication costs. ETF performance includes reinvested dividends. Index performance is calculated on a total return basis. Volatility is calculated since launch of the share class.

This document is intended for information purposes only and does not create any legally binding obligations on the part of DWS Group GmbH & Co. KGaA and/or its affiliates (DWS).

This document has been prepared without consideration of the investment needs, objectives or financial circumstances of any investor. Without limitation, this document does not constitute an offer, an invitation to offer or a recommendation to enter into any transaction.

Before making an investment decision, investors need to consider, with or without the assistance of an investment adviser, whether the investments and strategies described or provided by DWS are appropriate in light of their particular investment needs, objectives and financial circumstances.

Information in this document has been obtained or derived from sources believed to be reliable and current. However, accuracy or completeness of the sources cannot be guaranteed.

This document is not directed to, or intended for distribution to or use by, any person or entity who is a citizen or resident of or located in any locality, state, country or other jurisdiction, including the United States, where such distribution, publication, availability or use would be contrary to law or regulation or which would subject DWS to any registration or licensing requirement within such jurisdiction not currently met within such jurisdiction. Persons into whose possession this document may come are required to inform themselves of, and to observe, such restrictions.

Xtrackers is an undertaking for collective investment in transferable securities (UCITS) in accordance with the applicable laws and regulations and set up as open-ended investment company with variable capital and segregated liability amongst its respective compartments. Investors must buy and must usually sell shares in Xtrackers UCITS ETFs on a secondary market with the assistance of an intermediary (e.g. a stockbroker) and may incur fees for doing so. In addition, investors may pay more than the current net asset value when buying shares and may receive less than the current net asset value when selling them. Before making any investment decision, investors should refer to the

may pay more than the current net asset value when buying shares and may receive less than the current net asset value when selling them. Before making any investment decision, investors should refer to the Risk Factors in the Prospectus and Key Investor Information Document.

Tax treatment of the Xtrackers UCITS ETFs depends on the individual circumstances of each investor.

Xtrackers is incorporated in the Grand Duchy of Luxembourg, Is registered with the Luxembourg Trade and Companies' Register under number B-119.899 and has its registered office at 49, avenue J.F. Kennedy, L-1855 Luxembourg, DWS Investment S.A. acts as the management company of Xtrackers. The Investment Company may decide to terminate the arrangements made for the marketing of this fund.

Any investment decision in relation to a fund should be based solely on the latest version of the prospectus, the audited annual and, if more recent, un-audited semi-annual reports and the Key Investor Information Document (KIID), all of which are available in English upon request to DWS Investment S.A., 2, Boulevard Konrad Adenauer, L-1115 Luxembourg or on www.Xtrackers.com. A summary of investor rights is available at www.etf.dws.com under "About Us — How to Complain?".

PAST PERFORMANCE DOES NOT PREDICT FUTURE RETURNS.

© DWS Investments Us Invited 3024 Authority of the prospect of the prospect

© DWS Investments UK Limited, 2024. Authorised and regulated by the Financial Conduct Authority.

All rights in the FTSE China A-H 50 Index Total Return Gross (the "Index") vest in FTSE International Limited ("FTSE"). "FTSE®" is a trade mark of the London Stock Exchange Group companies and is used by FTSE under licence. The Xtrackers Harvest FTSE China A-H 50 UCITS ETF (the "ETF") has been developed solely by Deutsche Bank Asset Management. The Index is calculated by FTSE or its agent. FTSE and its licensors are not connected to and do not sponsor, advise, recommend, endorse or promote the ETF and do not accept any liability whatsoever to any person arising out of (a) the use of, reliance on or any error in the Index or (b) investment in or operation of the ETF. FTSE makes no claim, prediction, warranty or representation either as to the results to be obtained from the ETF or the suitability of the Index for the purpose to which it is being put by Deutsche Bank Asset Management.