ES River and Mercantile EUROPEAN FUND

CLASS B GBP (Income)

PAST PERFORMANCE

The chart and tables below show the performance of the fund's GBP B (Inc) share class since the launch of the share class on 16 October 2020.

Source: River and Mercantile Asset Management LLP. Fund performance is calculated using midday published prices. Benchmark performance is calculated using close of business mid-market prices. Past performance is not a reliable guide to future results.

PERFORMANCE SINCE INCEPTION



CUMULATIVE PERFORMANCE

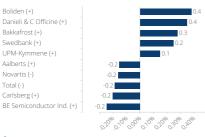
| | 1 month | 3 months | 1 year | 3 years | 5 years | 10 years | Since inception |
|-------------------------|---------|----------|--------|---------|---------|----------|--------------------|
| B class GBP (Inc) % | -1.8 | -2.8 | 14.6 | - | - | - | 28.3 |
| MSCI Eur ex UK IMI % | -1.3 | -2.1 | 18.4 | - | - | - | 22.9 |

DISCRETE 12 MONTH PERFORMANCE

| | 12 months to 30/09/2019 | 12 months to 30/09/2020 | 12 months to 30/09/2021 | 12 months to 30/09/2022 | 12 months to 30/09/2023 |
|-------------------------|----------------------------|----------------------------|----------------------------|----------------------------|----------------------------|
| B class GBP (Inc) % | - | - | - | -13.4 | 14.6 |
| MSCI Eur ex UK IMI % | - | - | - | -14.1 | 18.4 |

TOP 5 PERFORMANCE CONTRIBUTORS & DETRACTORS (%)

The best and worst contributors to the fund's performance relative to the benchmark

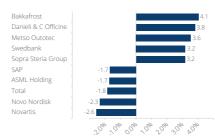


Ocontribution (%) + Overweight - Underweight

Source: Bloomberg LP

TOP 5 OVERWEIGHTS & UNDERWEIGHTS (%)

The securities in which the portfolio weight differs most from that of the benchmark



• Active Weight (%)

Source: Bloomberg LP

RIVER AND MERCANTILE

INVESTMENT OBJECTIVE

To achieve a return (income and growth in the value of your investment (known as "capital growth")) over a rolling period of at least five years, by investing in a core concentrated portfolio of shares of European companies.

PORTFOLIO MANAGER

James Sym

PORTFOLIO & RISK CHARACTERISTICS

| Number of Holdings | 47 |
|----------------------------------|-------|
| Fund Volatility | 12.1% |
| MSCI Europe ex UK IMI Volatility | 11.9% |
| Beta | 0.86 |
| Active Money | 82.3% |
| Tracking error | 6.6% |

KEY FACTS

| Fund launch date | 30/09/2020 |
|--------------------|-----------------------|
| Share class launch | date 16/10/2020 |
| Benchmark name | MSCI Europe ex UK IMI |
| IA sector | Europe Excluding UK |
| Total fund size | £134.6M |
| Domicile | UK |
| Fund type | UK UCITS |
| SEDOL | BMX64P1 |
| ISIN | GB00BMX64P13 |
| Bloomberg | ESRMEBI |
| Distribution type | Income |


FEES & CHARGES

| Initial Charge | Up to 5.25% |
|------------------------------|-------------|
| AMC | 0.75% |
| Ongoing Charge (including AM | IC) 0.94% |

DEALING INFORMATION

| Dealing frequency | Daily |
|----------------------|-----------|
| Dealing cut-off time | 12pm (UK) |
| Valuation point | 12pm (UK) |
| Settlement | T+4 |
| Minimum investment | £1.000 |

SYNTHETIC RISK & REWARD INDICATOR (SRRI)

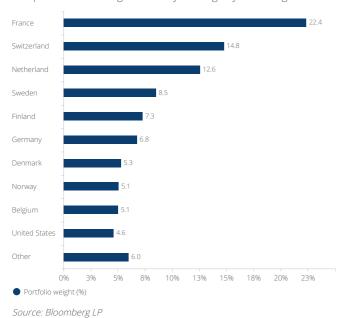


CONTACT DETAILS

| Telephone | 0345 603 3618 |
|-----------|--------------------|
| Email | etfs@bnymellon.com |

TOP 10 COUNTRY WEIGHTS (%)

The portfolio's ten largest country holdings by total weight.



TOP 10 HOLDINGS (%)

The ten largest positions by weight held in the portfolio.

| | Weight (%) |
|--|--------------------------|
| Roche Holdings | 4.4 |
| Bakkafrost | 4.1 |
| Danieli & C Officine | 3.9 |
| Metso Outotec | 3.7 |
| Air Liquide | 3.5 |
| Swedbank | 3.4 |
| Sopra Steria Group | 3.2 |
| Boliden | 3.2 |
| UPM-Kymmene | 3.2 |
| BNP Paribas | 3.1 |
| Swedbank Sopra Steria Group Boliden UPM-Kymmene | 3.4 3.2 3.2 3.2 |

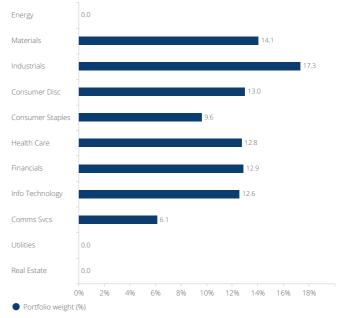
Source: River and Mercantile Asset Management LLP

FUND RATINGS



SECTOR WEIGHTS (%)

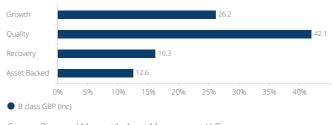
Portfolio weightings within specific sectors.



Source: Bloomberg LP

CATEGORIES OF POTENTIAL (%)

The weighting of the portfolio across the four categories of potential, related to stages of a company's life cycle.



Source: River and Mercantile Asset Management LLP

OTHER INFORMATION

| Authorised Corporate Director | r Equity Trustees Fund Services Ltd |
|-------------------------------|---|
| Investment Manager | River and Mercantile Asset Management LLP |
| Depositary | The Bank of New York Mellon (International) Limited |

IMPORTANT INFORMATION

This document has been prepared and issued by River and Mercantile Asset Management LLP ("R&M"), registered in England and Wales under Company No. OC317647, with its registered office at 30 Coleman Street, London EC2R 5AL. R&M is authorised and regulated by the UK Financial Conduct Authority (FRN 45308). Equity Trustees Fund Services Ltd is the Authorised Corporate Director (the "ACD") of the ES River and Mercantile Funds ICVC and of its sub-funds, including this fund. The ACD is authorised in the United Kingdom and regulated by the Financial Conduct Authority (FRN 227807) and has its registered office at Pountney Hill House, 4th floor, 6 Laurence Pountney Hill, London EC4R 0BL.

This document is intended for use by individuals who are familiar with investment terminology. Please contact your financial adviser if you need an explanation of the terms used. For further details of the specific risks and the overall risk profile of this fund; as well as the share classes within it, please refer to the Key Investor Information Documents and ES River and Mercantile Funds ICVC Prospectus which are available on our website www.riverandmercantile.com.

The value of investments and any income generated may go down as well as up and is not guaranteed. An investor may not get back the amount originally invested. Past performance is not a reliable guide to future results. Changes in exchange rates may have an adverse effect on the value, price or income of investments. Please refer to the ES River and Mercantile ICVC principal prospectus for further details of the financial commitments and risks involved in connection with an investment in this Fund. The information and opinions contained in this document are subject to updating and verification and may be subject to amendment. The information and opinions do not purport to be full or complete. No representation, warranty, or undertaking, express or limited, is given as to the accuracy or completeness of the information or opinions contained in this document by R&M, its partners or employees. No liability is accepted by such persons for the accuracy or completeness of any such information or opinions. As such, no reliance may be placed for any purpose on the information and opinions contained in this document.

Please note that individual securities named in this report may be held by the Portfolio Manager or persons closely associated with them and/or other members of the Investment Team personally for their own accounts. The interests of clients are protected by operation of a conflicts of interest policy and associated systems and controls which prevent personal dealing in situations which would lead to any detriment to a client.

The Global Industry Classification Standard ("GICS") was developed by and is the exclusive property and a service mark of MSCI Inc ("MSCI") and Standard & Poor's, a division of The McGraw-Hill Companies, Inc. ("S&P") and is licensed for use by R&M. Neither MSCI, S&P nor any third party involved in making or compiling the GICS or any GICS classifications makes any express or implied warranties or representations with respect to such standard or classification (or the results to be obtained by the use thereof), and all such parties hereby expressly disclaim all warranties of originality, accuracy, completeness, merchantability and fitness for a particular purpose with respect to any of such standard or classification. Without limiting any of the foregoing, in no event shall MSCI, S&P, any of their affiliates or any third party involved in making or compiling the GICS or any GICS classifications have any liability for any direct, indirect, special, punitive, consequential or any other damages (including lost profits) even if notified of the possibility of such damages. Neither MSCI nor any other party involved in or related to compiling, computing or creating the MSCI data makes any express or implied warranties or representations with respect to such data (or the results to be obtained by the use thereof), and all such parties hereby expressly disclaim all warranties of originality, accuracy, completeness, merchantability or fitness for a particular purpose with respect to any such data. Without limiting any of the foregoing, in no event shall MSCI, any of its affiliates or any third party involved in or related to compiling, computing or creating the data have any liability for any direct, indirect, special, punitive, consequential or any other damages (including lost profits) even if notified of the possibility of such damages. No further distribution or dissemination of the MSCI data is permitted without MSCI's express written consent.