

SPOL

# iShares MSCI Poland UCITS ETF U.S. Dollar (Accumulating)

# iShares V plc

# iShares. by BlackRock

March 2024

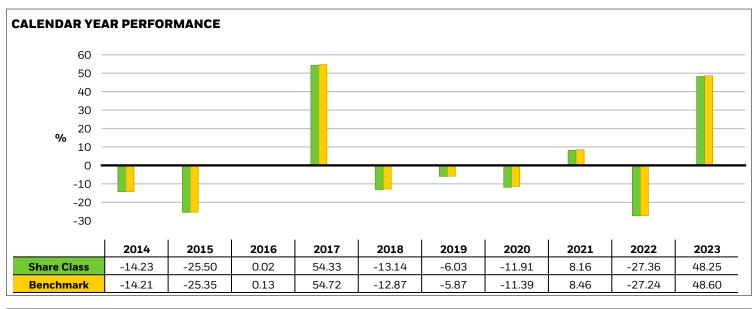
### Performance, Portfolio Breakdowns and Net Asset information as at: 31-Mar-2024. All other data as at 05-Apr-2024. This document is marketing material. For Investors in the UK. Investors should read the KIID/PRIIPs document and prospectus prior to investing,

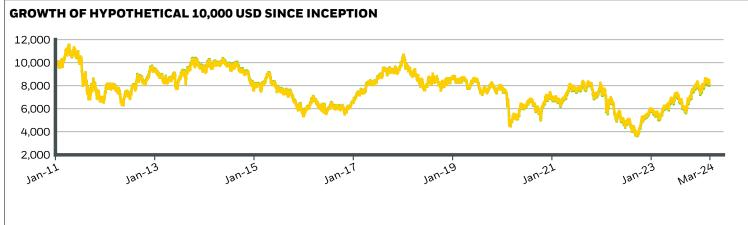
and should refer to the prospectus for the funds full list of risks.

FUND OVERVIEW The Fund seeks to track the performance of an in	PRODUCT INFORMATION		
(EY BENEFITS	Share Class Launch Date : 21-Jan-2011		
. Exposure to a broad range of companies in	Poland	Share Class Currency : USD	
. Direct investment in Polish companies	Total Expense Ratio : 0.74%		
Single country exposure	Use of Income : Accumulating		
	Net Assets of Share Class (M): 160.40 USD		
RISK INDICATOR		KEY FACTS	
_ower Risk	Higher Risk	Asset Class : Equity	
Potentially Lower Rewards	Potentially Higher Rewards	Benchmark : MSCI Poland Index	
	i otentially higher Rewards	Fund Launch Date: 21-Jan-2011	
		Net Assets of Fund (M): 160.40 USD	
1 2 3 4	5 6 7	SFDR Classification : Other	
APITAL AT RISK: The value of investments and	the income from them can fall as well as rise	Domicile : Ireland	
nd are not guaranteed. Investors may not get ba		Methodology: Replicated	
EY RISKS:		Issuing Company : iShares V plc	
Emerging markets are generally more sensiti	ve to economic and political conditions than	Product Structure : Physical	
developed markets. Other factors include	e greater 'Liquidity Risk', restrictions on	ISA Eligibility : Yes	
investment or transfer of assets, failed/delay Fund and sustainability-related risks.	yed delivery of securities or payments to the	SIPP Available : Yes	
5	<ul> <li>Investment risk is concentrated in specific sectors, countries, currencies or companies.</li> </ul>		
This means the Fund is more sensitive to	sectors, countries, currencies or companies.	IIK Departing Status Vec	
		UK Reporting Status : Yes	
sustainability-related or regulatory events.	any localised economic, market, political,	UK Reporting Status : Yes PORTFOLIO CHARACTERISTICS	
	any localised economic, market, political,		
sustainability-related or regulatory events. Currency Risk: The Fund invests in other of therefore affect the value of the investment. The value of equities and equity-related seco	any localised economic, market, political, currencies. Changes in exchange rates will urities can be affected by daily stock market	PORTFOLIO CHARACTERISTICS	
sustainability-related or regulatory events. Currency Risk: The Fund invests in other of therefore affect the value of the investment. The value of equities and equity-related second movements. Other influential factors income	any localised economic, market, political, currencies. Changes in exchange rates will urities can be affected by daily stock market	PORTFOLIO CHARACTERISTICS Price to Book Ratio : 1.20x	
<ul> <li>sustainability-related or regulatory events.</li> <li>Currency Risk: The Fund invests in other of therefore affect the value of the investment.</li> <li>The value of equities and equity-related second movements. Other influential factors inclusion and significant corporate events.</li> </ul>	any localised economic, market, political, currencies. Changes in exchange rates will urities can be affected by daily stock market lude political, economic news, company	PORTFOLIO CHARACTERISTICS Price to Book Ratio : 1.20x Price to Earnings Ratio : 7.79x	
<ul> <li>sustainability-related or regulatory events.</li> <li>Currency Risk: The Fund invests in other of therefore affect the value of the investment.</li> <li>The value of equities and equity-related second movements. Other influential factors inclusion earnings and significant corporate events.</li> <li>Counterparty Risk: The insolvency of any safekeeping of assets or acting as counterparts.</li> </ul>	any localised economic, market, political, currencies. Changes in exchange rates will urities can be affected by daily stock market lude political, economic news, company y institutions providing services such as	PORTFOLIO CHARACTERISTICS Price to Book Ratio : 1.20x Price to Earnings Ratio : 7.79x 3y Beta : 1.00	
<ul> <li>sustainability-related or regulatory events.</li> <li>Currency Risk: The Fund invests in other of therefore affect the value of the investment.</li> <li>The value of equities and equity-related second movements. Other influential factors inclusion and significant corporate events.</li> <li>Counterparty Risk: The insolvency of any</li> </ul>	any localised economic, market, political, currencies. Changes in exchange rates will urities can be affected by daily stock market lude political, economic news, company y institutions providing services such as arty to derivatives or other instruments, may	PORTFOLIO CHARACTERISTICS Price to Book Ratio : 1.20x Price to Earnings Ratio : 7.79x 3y Beta : 1.00	

## iShares MSCI Poland UCITS ETF **U.S. Dollar (Accumulating)** iShares V plc







CUMULATIVE & ANNUALISED PERFORMANCE								
	CUMULATIVE (%)				ANNUALISED (% p.a.)			
	1m	3m	6m	YTD	ly	Зу	5у	Since Inception
Share Class	0.52	3.34	42.39	3.34	54.99	9.23	0.08	-1.38
Benchmark	0.58	3.45	42.80	3.45	55.27	9.46	0.35	-1.25

The figures shown relate to past performance. Past performance is not a reliable indicator of current or future performance and should not be the sole factor of consideration when selecting a product or strategy. Share Class and Benchmark performance displayed in USD, hedged share class benchmark performance is displayed in USD. Performance is shown on a Net Asset Value (NAV) basis, with gross income reinvested where applicable. The return of your investment may increase or decrease as a result of currency fluctuations if your investment is made in a currency other than that used in the past performance calculation. Source: BlackRock

Share Class iShares MSCI Poland UCITS ETF U.S. Dollar (Accumulating)

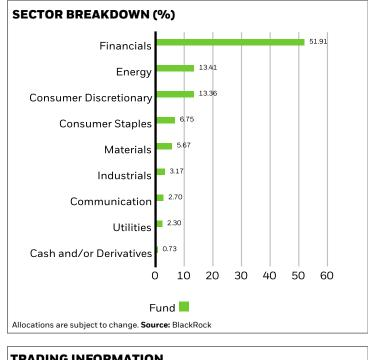
Benchmark MSCI Poland Index

## iShares MSCI Poland UCITS ETF U.S. Dollar (Accumulating) iShares V plc

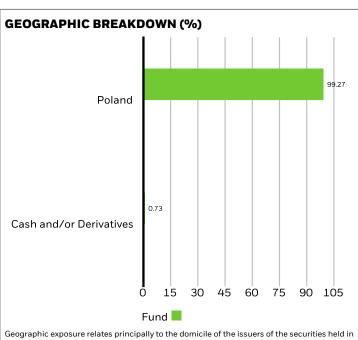


## TOP 10 HOLDINGS (%)

TOP IO HOEDINGS (70)	
POWSZECHNA KASA OSZCZEDNOSCI BANK	18.44%
ORLEN SA	13.41%
BANK PEKAO SA	11.86%
PZU SA	10.48%
SANTANDER BANK POLSKA SA	7.23%
DINO POLSKA SA	6.75%
ALLEGRO SA	6.21%
LPP SA	6.05%
KGHM POLSKA MIEDZ SA	5.67%
MBANK SA	3.91%
Total of Portfolio	90.01%
Holdings are subject to change.	



TRADING INFORMATION				
Excha	nge	London Stock Exchange	London Stock Exchange	Berne Stock Exchange
Ticker		SPOL	IPOL	SPOL
Bloom	berg Ticker	SPOL LN	IPOL LN	SPOL BW
RIC		SPOL.L	IPLD.L	SPOL.BN
SEDO	L	B4LVDS8	B4M7GH5	BMT9TH1
Listing	g Currency	GBP	USD	USD
This product is also listed on: Bolsa Mexicana De Valores,Deutsche Boerse Xetra				



Geographic exposure relates principally to the domicile of the issuers of the securities held in the product, added together and then expressed as a percentage of the product's total holdings. However, in some instances it can reflect the location where the issuer of the securities carries out much of their business.

### MARKET CAPITALISATION (%)

Exposure breakdowns data is unavailable at this time.

## SUSTAINABILITY CHARACTERISTICS

Sustainability Characteristics can help investors integrate non-financial, sustainability considerations into their investment process. These metrics enable investors to evaluate funds based on their environmental, social, and governance (ESG) risks and opportunities. This analysis can provide insight into the effective management and long-term financial prospects of a fund.

The metrics below have been provided for transparency and informational purposes only. The existence of an ESG rating is not indicative of how or whether ESG factors will be integrated into a fund. The metrics are based on MSCI ESG Fund Ratings and, unless otherwise stated in fund documentation and included within a fund's investment objective, do not change a fund's investment objective or constrain the fund's investable universe, and there is no indication that an ESG or Impact focused investment strategy or exclusionary screens will be adopted by a fund. For more information regarding a fund's investment strategy, please see the fund's prospectus.

MSCI ESG % Coverage	100.00%	MSCI ESG Fund Rating (AAA-CCC)	А
MSCI ESG Quality Score - Peer Percentile	-	MSCI ESG Quality Score (0-10)	5.77
Funds in Peer Group	7	Fund Lipper Global Classification	Equity Poland
MSCI Weighted Average Carbon Intensity % Coverage	99.22%	MSCI Weighted Average Carbon Intensity (Tons CO2E/\$M SALES)	193.38
MSCI Implied Temperature Rise (0-3.0+ °C)	> 2.0° - 2.5° C	MSCI Implied Temperature Rise % Coverage	99.22%

All data is from MSCI ESG Fund Ratings as of **21 Mar 2024**, based on holdings as of **29 Feb 2024**. As such, the fund's sustainable characteristics may differ from MSCI ESG Fund Ratings from time to time.

To be included in MSCI ESG Fund Ratings, 65% (or 50% for bond funds and money market funds) of the fund's gross weight must come from securities with ESG coverage by MSCI ESG Research (certain cash positions and other asset types deemed not relevant for ESG analysis by MSCI are removed prior to calculating a fund's gross weight; the absolute values of short positions are included but treated as uncovered), the fund's holdings date must be less than one year old, and the fund must have at least ten securities.

### **IMPORTANT INFORMATION:**

Certain information contained herein (the "Information") has been provided by MSCI ESG Research LLC, a RIA under the Investment Advisers Act of 1940, and may include data from its affiliates (including MSCI Inc. and its subsidiaries ("MSCI")), or third party suppliers (each an "Information Provider"), and it may not be reproduced or redisseminated in whole or in part without prior written permission. The Information has not been submitted to, nor received approval from, the US SEC or any other regulatory body. The Information may not be used to create any derivative works, or in connection with, nor does it constitute, an offer to buy or sell, or a promotion or recommendation of, any security, financial instrument or product or trading strategy, nor should it be taken as an indication or guarantee of any future performance, analysis, forecast or prediction. Some funds may be based on or linked to MSCI indexes, and MSCI may be compensated based on the fund's assets under management or other measures. MSCI has established an information barrier between equity index research and certain Information. None of the Information in and of itself can be used to determine which securities to buy or sell or when to buy or sell them. The Information is provided "as is" and the user of the Information assumes the entire risk of any use it may make or permit to be made of the Information. Neither MSCI ESG Research nor any Information Party makes any representations or express or implied warranties (which are expressly disclaimed), nor shall they incur liability for any errors or omissions in the Information, or for any damages related thereto. The foregoing shall not exclude or limit any liability that may not by applicable law be excluded or limited.



#### GLOSSARY

**SFDR Classification: Article 8:** Products that promote environmental or social characteristics and promote good governance practices. **Article 9:** Products that have sustainable investments as an objective and follow good governance practices. **Other:** Products that do not meet the criteria to be classified as Article 8 or 9.

**Funds in Peer Group:** The number of funds from the relevant Lipper Global Classification peer group that are also in ESG coverage.

**MSCI ESG Fund Rating (AAA-CCC):** The MSCI ESG Rating is calculated as a direct mapping of ESG Quality Scores to letter rating categories (e.g. AAA = 8.6-10). The ESG Ratings range from leader (AAA, AA), average (A, BBB, BB) to laggard (B, CCC).

**MSCI Implied Temperature Rise (0-3.0+** °C): Implied Temperature Rise (ITR) is used to provide an indication of alignment to the temperature goal of the Paris Agreement for a company or a portfolio. ITR employs open source 1.55°C decarbonization pathways derived from the Network of Central Banks and Supervisors for Greening the Financial System (NGFS). These pathways can be regional and sector specific and set a net zero target of 2050. We make use of this feature for all GHG scopes. A net zero emissions economy is one that balances emissions and removals. Because the ITR metric is calculated in part by considering the potential for a company within the fund's portfolio to reduce its emissions over time, it is forward looking and prone to limitations. As a result, BlackRock publishes MSCI's ITR metric for its funds in temperature range bands. The bands help to underscore the underlying uncertainty in the calculations and the variability of the metric.

**MSCI ESG Quality Score - Peer Percentile:** The fund's ESG Percentile compared to its Lipper peer group.

**MSCI Weighted Average Carbon Intensity % Coverage:** Percentage of the fund's holdings for which MSCI Carbon Intensity data is available. The MSCI Weighted Average Carbon Intensity metric is displayed for funds with any coverage. Funds with low coverage may not fully represent the fund's carbon characteristics given the lack of coverage.

**Price to Earnings:** A valuation ratio of a company's current share price compared to its per-share earnings in the current forecast year, calculated as current share price divided by current earnings per share.

**MSCI ESG % Coverage:** Percentage of the fund's holdings for which the MSCI ESG ratings data is available. The MSCI ESG Fund Rating, MSCI ESG Quality Score, and MSCI ESG Quality Score - Peer Percentile metrics are displayed for funds with at least 65% coverage.

**Fund Lipper Global Classification:** The fund peer group as defined by the Lipper Global Classification.

**MSCI Implied Temperature Rise % Coverage:** Percentage of the fund's holdings for which MSCI Implied Temperature Rise data is available. The MSCI Implied Temperature Rise metric is displayed for funds with at least 65% coverage.

**MSCI ESG Quality Score (0-10):** The MSCI ESG Quality Score (0 - 10) for funds is calculated using the weighted average of the ESG scores of fund holdings. The Score also considers ESG Rating trend of holdings and the fund exposure to holdings in the laggard category. MSCI rates underlying holdings according to their exposure to industry specific ESG risks and their ability to manage those risks relative to peers.

**MSCI Weighted Average Carbon Intensity (Tons CO2E/\$M SALES):** Measures a fund's exposure to carbon intensive companies. This figure represents the estimated greenhouse gas emissions per \$1 million in sales across the fund's holdings. This allows for comparisons between funds of different sizes.

**Price to Book Ratio:** represents the ratio of the current closing price of the share to the latest quarter's book value per share.

#### **IMPORTANT INFORMATION:**

In the UK and Non-European Economic Area (EEA) countries: This is issued by BlackRock Advisors (UK) Limited, which is authorised and regulated by the Financial Conduct Authority. Registered office: 12 Throgmorton Avenue, London, EC2N 2DL, Tel: +44 (0)20 7743 3000. Registered in England and Wales No. 00796793. For your protection, calls are usually recorded. Please refer to the Financial Conduct Authority website for a list of authorised activities conducted by BlackRock.

iShares plc, iShares II plc, iShares III plc, iShares IV plc, iShares V plc, iShares VI plc and iShares VII plc (together 'the Companies') are open-ended investment companies with variable capital having segregated liability between their funds organised under the laws of Ireland and authorised by the Central Bank of Ireland.

Further information about the Fund and the Share Class, such as details of the key underlying investments of the Share Class and share prices, is available on the iShares website at www.ishares.com or by calling +44 (0)845 357 7000 or from your broker or financial adviser. The indicative intra-day net asset value of the Share Class is available at http://deutsche-boerse.com and/or http://www.reuters.com. A UCITS ETF's units / shares that have been acquired on the secondary market cannot usually be sold directly back to the UCITS ETF itself. Investors who are not Authorised Participants must buy and sell shares on a secondary market with the assistance of an intermediary (e.g. a stockbroker) and may incur fees and additional taxes in doing so. In addition, as the market price at which the Shares are traded on the secondary market may differ from the Net Asset Value per Share, investors may pay more than the then current Net Asset Value per Share when buying shares and may receive less than the current Net Asset Value per Share when selling them.

**For investors in the UK:** This document is marketing material. This document is intended for information purposes only and does not constitute investment advice or an offer to sell or a solicitation of an offer to buy the products described within and no steps may be taken which would constitute or result in a public offering in the UK. This document is strictly confidential and may not be distributed without authorisation from BlackRock Advisors (UK) Limited. Any decision to invest must be based solely on the information contained in the Prospectus, Base Prospectus, Key Investor Information Document, Key Information Document and the latest half-yearly report and unaudited accounts and/or annual report and audited accounts which are available at www.ishares.com in English. Investors should read the specific risks in the Key Investor Information Document the Prospectus and the Base Prospectus. BlackRock may terminate marketing at any time.

**Capital at risk:** Past performance is not a reliable indicator of current or future results and should not be the sole factor of consideration when selecting a product or strategy. Changes in the rates of exchange between currencies may cause the value of investments to diminish or increase. Fluctuation may be particularly marked in the case of a higher volatility fund and the value of an investment may fall suddenly and substantially. Levels and basis of taxation may change from time to time. BlackRock has not considered the suitability of this investment against your individual needs and risk tolerance. The data displayed provides summary information. Investment should be made on the basis of the relevant Prospectus which is available from the manager. The products mentioned in this document are intended for information purposes only and do not constitute investment advice or an offer to sell or a solicitation of an offer to buy the securities described within. This document may not be distributed without authorisation from BlackRock.

**Restricted Investors:** This document is not, and under no circumstances is to be construed as an advertisement or any other step in furtherance of a public offering of shares in the United States or Canada. This document is not aimed at persons who are resident in the United States, Canada or any province or territory thereof, where the companies/securities are not authorised or registered for distribution and where no prospectus has been filed with any securities commission or regulatory authority. The companies/securities may not be acquired or owned by, or acquired with the assets of, an ERISA Plan.

iShares funds are not sponsored, endorsed, or promoted by MSCI, and MSCI bears no liability with respect to any such funds or any index on which such funds are based. The Prospectus contains a more detailed description of the limited relationship that MSCI has with BlackRock and any related funds.

Any research in this document has been procured and may have been acted on by BlackRock for its own purpose. The results of such research are being made available only incidentally. The views expressed do not constitute investment or any other advice and are subject to change. They do not necessarily reflect the views of any company in the BlackRock Group or any part thereof and no assurances are made as to their accuracy.

© 2024 BlackRock, Inc. All Rights reserved. BLACKROCK, BLACKROCK SOLUTIONS and iSHARES are trademarks of BlackRock, Inc. or its subsidiaries in the United States and elsewhere. All other trademarks are those of their respective owners.