

Spectra Systems is an established world leader in providing security technology that includes software and advanced materials for use in banknotes, tax and postage stamps, product authentication, and gaming.

Spectra provides integrated solutions comprised of engineered materials for authentication and hardware and software systems which verify the unique signatures of our proprietary authentication materials. Through a series of strategic supply and licensing agreements with governmental, institutional and corporate partners, we have become industry leaders in the high-level currency and document authentication markets, including high-speed sensors, as well as field units. We have developed and perfected, through collaborative efforts with a major central bank, Fusion™, our polymer banknote substrate. Fusion™ is the world's first machine-readable polymer substrate for banknotes. Through our partnership with Toray Industries and our acquisition of Cartor Security Printers (CSP) we have created a solid supply chain to provide both conventional and machine-readable covert substrates to take advantage of this rapidly growing segment of the industry.

Spectra's solutions are also used for authenticating and tracking well-established consumer branded products such as energy drinks, shampoo, wine, spirits, and tobacco. This area has been expanded through the acquisition of CSP, a world leader in security printing of postage and tax stamps. The CSP acquisition has allowed us to accelerate our product commercialization, particularly in the area of smartphone-readable tax stamps.

Spectra's security software also provides secure Internal Control Systems (ICS) to US and international lotteries including Norsk Tipping in Norway, the Netherlands, and Canada and 17 US lottery jurisdictions including Puerto Rico. Spectra Systems is an associate member and active participant in the North American and Provincial Lottery Association (NASPL) and the World Lottery Association (WLA).

STRATEGIC REPORT

- Highlights
- 2 Spectra at a glance
- 4 Investment case
- 5 Strategy
- Stakeholder engagement
- 7 Chief Executive Officer's statement

CORPORATE GOVERNANCE

- 11 Board of Directors
- 13 Senior management
- 14 Corporate governance statement
- 17 Committee reports
- 19 Directors' report

FINANCIAL STATEMENTS


- 22 Independent auditor's report
- 23 Consolidated balance sheets
- 24 Consolidated statements of income
- 25 Consolidated statements of comprehensive income
- 26 Consolidated statements of stockholders' equity
- 27 Consolidated statements of cash flows
- 28 Notes to the financial information
- 44 Shareholder and corporate information

HIGHLIGHTS

Revenue (US\$ million)

49.2

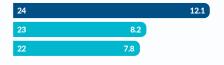
(2023: 20.3)



Adjusted PBTA (US\$ million)

12.1


(2023: 8.2)



Adjusted earnings per share (US¢)

18.9

(2023: 13.9)



Financial highlights

- > Revenue of US\$49,191k (2023: US\$20,288k), up 142.5%
- > Adjusted EBITDA1 up 77.9% at US\$14,929k (2023: US\$8,394k)
- > Adjusted PBTA¹ up 46.6% to US\$12,064k (2023: US\$8,231k)
- Adjusted earnings per share² up 36% to US 18.9 cents (2023: US 13.9 cents)
- Cash generated from operations of US\$9,899k (2023: US\$7,542k)
- Cash³ of US\$13,354k (2023: US\$13,253k) and debt⁴ of US\$4,358k (2023: US\$5,583k) at December 31
- The Board is declaring an annual dividend of US\$0.116 per share (2023: US\$0.116) to be paid in June 2025

Operational highlights

- > Sensor manufacturing contract signed on July 12, 2024
- Sensor development program transitioning to manufacturing in Q3 2025
- Central bank materials order for 2023–2024 period completed on schedule
- Final third party component test with Middle Eastern central bank successfully passed resulting in approval of our substrate with this security feature
- Successful print trials with a major tax stamp partner for newest version of smartphone authentication
- 1 Before stock compensation expense and excludes non-controlling interest
- 2 Before amortization and stock compensation expense, and excludes non-controlling interest
- 3 Excludes US\$2 million (2023: US\$513k) of restricted cash and investments
- 4 Cartor Holdings Limited debt as part of the CSP acquisition on 21 December 2023

Spectra is a highly responsive organization that develops advanced solutions for its customers.



Spectra authentication products are comprised of engineered materials and hardware systems which verify the unique signatures of the authentication materials in banknotes, tax stamps and brand products.

With our acquisition of Cartor Security Printers, we will be able to rapidly advance the commercialization of several of our tax stamp and passport products, as well as our polymer banknote substrates.

Our gaming software platforms are used by lotteries to validate the large number of transactions processed each day.

45 billion

banknotes with our security features are circulating worldwide.

950 million

dollars of energy drinks sold annually that contain our materials.

25 million

transactions processed by our ICS gaming technology on a daily basis.

60 million

bottles of hair product are protected from counterfeiting with our SpectraGuard technology.

2.4 billion

coffee pods produced with our covert optical materials annually.

OUR CUSTOMERS

Our end customers include a G7 central bank and one of the world's largest commercial security printers, which has previously supplied our technology to a second G7 central bank and numerous other central banks.

With the acquisition of Cartor Security Printers we are now the exclusive supplier of postage stamps to Royal Mail in the United Kingdom, as well as numerous other postal jurisdictions. Through accelerated business development fueled by key introductions, as well as commercial scale testing, we have traction with our newest smartphone application for tax stamps.

Additionally, several recognizable brand authentication customers use our technologies to protect their consumer goods brands, while our Secure Transactions Group provides solutions for 22 lotteries, 17 in the United States of America and five international.

Our solutions have been used by:

- > 20 central banks including two G7 central banks:
- > commercial security printers and papermakers;
- Crane & Co.:
- > suppliers of security threads for world currencies;
- > LMI Packaging Solutions;
- > Fres-Co System USA, Inc.;
- Vins Plastics;
- > multinational consumer product companies;
- governments of Turkey, India, Malaysia, the Netherlands and Norway;
- > Intralot SA:
- > Scientific Games International Inc.;
- > International Game Technology PLC;
- > lotteries in 17 states within the United States of America;
- > lotteries in five countries;
- > Royal Mail; and
- > PostNord AB.

OUR MARKETS

With over 150 billion banknotes manufactured annually worldwide and 85% of all transactions performed using banknotes, this business area has proven to be a high margin, long-term revenue source for the Company.

Our largest G7 central bank orders received in 2024 were on the high side of pre-Covid-19 orders and highlight the importance of continued demand for reserve bank currencies as a store of value. With 20 central banks having used our products and newly developed technologies for polymer banknotes, we expect continued strong earnings from this sector. With polymer substrate banknotes growing at 16% CAGR, we are positioned to enter this market with conventional and machine-readable substrates through our exclusive supply agreement with Toray Plastics America, and in-house printing capability at our Cartor facility; we expect to penetrate this market within five years. In 2024 we introduced environmentally relevant substrates which are part of a sustainable recycling supply chain.

With billions of dollars lost to counterfeit goods, the ability to empower anyone with a smartphone to authenticate products and banknotes containing our materials transforms the market. Our newest improved versions of the TruBrand™ and TruStamp™ suite of solutions have been greatly enhanced and are the only materials-based smartphone authentication technologies in the world and rely on our proprietary materials rather than easily counterfeited images. These developments have opened new opportunities in tax stamps.

Spectra's current suite of portable reader-based solutions as well as related optical materials can be used for authenticating and tracking consumer and tax-bearing products.

Consumer confidence is central to strong lottery sales and any perceptions of indiscretions in the lottery operation can destroy years of effort in building a strong customer base. Lotteries expect visibility and assurance that their operation is playing by the rules. Many lottery jurisdictions require that an independent Internal Control System (ICS), such as our Premier64 Integrity ICS, be in place to meet consumer assurance requirements.

OUR SOLUTIONS

Authentication systems

Our sophisticated capabilities allow us to invent, develop and manufacture integrated solutions comprised of a system of taggant materials and sensor equipment to authenticate banknotes and security documents at all levels of security.

- Level I: Provides unique overt, luminescent visual effects.
- Level II: Provides the public with a smartphone-based and materials-based solution to examine banknotes and documents for authenticity.
- Level III:
 - Has been used by 20 central banks, including two G7 banks; our covert materials and sensors provide the highest level of banknote security worldwide.
 - Is the world's first machinereadable polymer substrate.

Optical materials

In the course of developing our authentication solutions for over a decade, we have created a large number of unique optical materials which are responsive to various forms of excitation, from light to ambient environmental conditions, including gaseous constituents. These products are used in secure documents as well as K-cups and banknote security threads.

This segment of our business has grown with K-cups having added a new printer in 2023 that placed orders in 2024.

In addition, there is strong traction assisted by CSP in our improved smartphone technology, particularly for tax stamps.

Polymer banknote substrates: security and sustainability

Our entrance into the growing polymer substrate market has gained traction rapidly. We are poised to penetrate this market ahead of schedule with ongoing central bank trials and aggressive marketing to private printers, several of which print commemorative notes for central banks considering the switch to polymer.

We were the first company to close the security gap between paper and polymer with our breakthrough technology for producing crystal clear yet covert machine-readable biaxially oriented substrates. We also recently launched our sustainable circular polymer substrate which has an audited supply chain that ensures that equivalent amounts of materials are recycled.

Secure transactions

Spectra's Secure Transactions Group is a leading supplier of independent Internal Control Systems (ICS) for real-time fraud control and risk management to government-sanctioned gaming operators. Currently deployed in North America, Europe and Asia, our systems monitor and audit more than US\$30 billion in annual sales for online, internet and mobile phone-based lotteries and pari-mutuel organizations.

Our Premier64 Integrity ICS benefits and advantages include:

- fully automated independent real-time monitoring;
- > support of both online and instant lottery games; and
- monitoring online systems from all major gaming operators.

INVESTMENT CASE



Our core strengths

Spectra is a profitable, cash–generative technology business with a small debt at interest rates below 1% post the acquisition of Cartor Security Printers and predictable long-term income streams and excellent growth opportunities.



Discover more online www.spsy.com



SECURE LONG-TERM FINANCIAL BASE

- Successfully commercialized optical technologies across multiple sectors
- Approximately 45 billion banknotes worldwide and 155 million US passports contain our security technologies
- Long-term security features for central banks, governments and global corporations which once installed are near permanent features on multi-year contracts
- > For the twelve months to December 31, 2024:
 - Generated revenues of US\$49.2 million
 - Adjusted profit before tax of US\$11.3 million
 - Generated cash from operations of US\$9.9 million

2

TECHNICAL ADVANTAGES AND INTELLECTUAL PROPERTY

- > Very little reliance on third parties
- Manufacturing, servicing and R&D all managed in house
- Long-term management team holds the technical expertise and is fully aligned to shareholders with a collective shareholding of 49.9 million (including share options)
- Next generation of products includes potentially transformative growth from polymer banknote substrates
- Advanced smartphone authentication of tax stamps
- > Hybrid barcoded postage stamps

3

FUTURE GROWTH WITHIN BANKNOTES, PASSPORTS AND IDENTITY DOCUMENTS

- ➤ Growth in use of polymer banknotes is a clear opportunity for Spectra to sell Fusion™, its newly developed machine-readable and sustainable polymer substrate
- Significant scope to increase market share of the growing banknote authentication market through innovative materials
- Breakthrough technology for disinfecting banknotes for casinos and central banks in the event of another pandemic
- A comprehensive contract with a major world central bank for the development, manufacture and servicing of a sensor system with the potential of generating US\$20 million of profits between 2025 and 2027

Focused on our future growth.

Our strategic priorities

Spectra's aim is to generate attractive returns for shareholders made up of capital and income growth (historical dividend yield exceeding 4%).

STRATEGIC AIM

Capitalize on existing customer relationships and suite of security products

Development strategy

- Future development of covert materials and sensors will continue to be primarily externally funded
- Engage with existing customers, including central banks and security suppliers, to promote the concept of upgrading their security features to incorporate public and machine-readable security

Progress

- Completed supply chain mitigation program with central bank worth US\$1.3 million for preparation and received go ahead for production in 2023 at 22% price increase
- Revenue from our optical and security phosphor materials remained strong
- Continued momentum towards customer acceptance of latest pre-production sensor units
- Expansion of sensor capabilities to detect exotic counterfeits
- Development and sale of a Banknote Disinfection System

Outlook

- Completion of sensor development and revenue recognition of development payments by Q1 2027
- First sensor shipments to a major world central bank expected in Q2 2025
- New online Quality Control system contract with central bank with delivery of three units in 2026
- Smartphone readable tax stamp contract in 2025

STRATEGIC AIM

Open new sales channels for the full spectrum of our product offering: Cartor Security Printers acquisition

Development strategy

- Engage with security ink suppliers, commercial printers, government agencies and brand owners to promote the use of our public and machine-readable security materials and detection systems
- Acquisition of Cartor Security Printers leverages its sales channels to accelerate sales of our optical materials as proven by tax stamp traction
- Continue development of authentication technologies designed to address evolving counterfeiting threats

Progress

- ➤ Our recent development of new and modified smartphone technology based on our TruBrand[™] patents to leverage the Cartor Security Printers sales pipeline
- > Print trials in progress
- Sales of our material with a Canada-based K-cup lid printer
- Sales traction with EU passport

Outlook

- Increased sales of our newest phosphor products
- Further growth of our K-cup materials business
- New opportunities with passport integrators
- Orders for several billion tax stamps per annum expected in 2025–2026

STRATEGIC AIM

Grow our newest technology for polymer banknotes

Development strategy

- Increase sales and marketing programs to promote our Fusion™ polymer banknote substrate offering through conferences, partners, and directly to customers
- Actively engage with the three major stakeholders in the banknote industry, which include ink manufacturers, security printers, and state print works, to validate our Fusion™ polymer substrate

Progress

- > Strong presence and new prospects at Banknote 2024 conference
- > Produced a large number of print-ready Fusion™ polymer sheets for a Middle Eastern central bank laboratory print trial and completed all requirements
- ➤ Received central bank request to provide large quantities of Fusion™ substrate for a large print trial ongoing in 2024
- Qualified our substrates with two major polymer banknote printers:
 - Oberthur Technologies
 - > Polish Security Printing Works

Outlook

- > Full qualification with central bank in 2025
- > Initial order in 2025
- Production of high-quality house notes to aid in joint marketing programs
- Participate in tender by a significant central bank
- House notes for Brazil and Oberthur Technology

STAKEHOLDER ENGAGEMENT

Engaging with our stakeholders.

Section 172

Section 172 of the Companies Act 2006 requires the Board of Directors to take into consideration the interests of stakeholders and other matters in their decision making. The Board of Directors of the Company believes that it has acted in a way to best promote the success of the Company. The Directors fulfill their duty by ensuring that there is a strong governance structure at the Board level and throughout the Company. The Board regularly reviews our principal stakeholders and how we engage with these stakeholders and has identified our shareholders, customers, employees and suppliers as our key stakeholders. The Board takes seriously the views of these stakeholders in setting and implementing our strategy. In the following pages, we set out how we have engaged with these key stakeholders.

In addition to these key stakeholders, the impact on the environment and the communities in which the Company operates is considered when making decisions.

During 2021, the Company donated US\$35,000 to the Leicester Royal Infirmary SACT Suite Extension project. In terms of protecting the environment, we converted to LED lighting at our research and development and manufacturing facilities to reduce our carbon footprint and reduce electric consumption by an estimated 59,000 kWh annually. In addition, we actively recycle solvents whenever possible and utilize recycled labeling products.

We continued our efforts to improve sustainability with particular focus on our product manufacturing processes. Our raw materials are sourced from suppliers with sustainability programs in effect and our Fusion™ polymer banknote substrate is produced by our manufacturing partners which have implemented solar farms and cogeneration plants, followed a zero landfill policy, and deployed new manufacturing equipment that operates on 30% less energy.

Shareholders

Why we engage

- To ensure that our strategy is aligned with the interests of shareholders
- > To increase the share price and total shareholder return
- To give a clear and consistent message

How we engage

- Investor interaction via phone calls, face to face meetings, Zoom meetings, site visits and investor roadshows
- Regular investor meetings following the full-year and mid-year results
- Issuance of the annual report, mid-year results and RNS documents throughout the year
- Updating our investor relations website
- Participating in recorded interviews which are disseminated and posted on our website

Employees

Why we engage

- To ensure we maintain a highly motivated and skilled workforce
- To ensure ongoing focus on health and safety and employee wellbeing
- To support employee educational advancement

How we engage

- Regularly scheduled meetings to encourage the generation of new ideas
- Senior management maintains an open door policy and invites discussion from our employees
- Professional development and a tuition reimbursement program
- Covid-19 protocols to safeguard the health of our employees
- Senior and long-serving staff are incentivized through the Company Share Option Plan, with 1.7 million options currently outstanding to employees
- Annual holiday party and Company outing to foster camaraderie

Customers

Why we engage

- To exceed the expectations of our customers and build long-term relationships
- To maintain a high level of product quality

How we engage

- A dedicated account team for our customers to provide timely responses
- Regular customer meetings to discuss the "customer experience"
- Service-level agreements and quality standards
- Providing 24x7 support for critical customer needs
- Going "above and beyond" to meet the complete satisfaction of our customers

Suppliers

Why we engage

- To manage supply chain risk, especially in regards to Covid-19
- To build a global supply chain and develop long-term relationships to make materials and services available when needed
- To ensure the use of the best quality materials and resources we can source
- To ensure security of supply and high supplier standards
- To ensure our suppliers have sustainability programs in place

How we engage

- Regular communication with our key suppliers
- Supplier evaluations and audits

As the innovative leader in the authentication industry, we continue to develop cutting-edge technologies that offer our shareholders the springboard to even bigger growth of their company.

Introduction

We are delighted to report that we outperformed the 2023 earnings results with revenue for the year up 142.5% at US\$49,191k (2023: US\$20,288k), primarily driven by pre-production development contracts as well as strong demand for our materials to meet the production requirements of our long-standing central bank customer, as well as the addition of Cartor Holdings in our operations.

As a result of the increased revenue, adjusted EBITDA (before stock compensation expense) for the year increased 77.9% to US\$14,929k compared to the prior year of US\$8,394k.

Having generated cash from operations of US\$9,899k (2023: US\$7,524k), cash at the end of the period was US\$13,354k (2023: US\$13,253k), excluding US\$2 million of restricted cash and investments (2023: US\$513k). This also follows the US\$5,595k paid to shareholders during June in the form of the Company's dividend of US\$0.116 per share.

The Company has significantly increased revenue, adjusted profit before tax and amortization and adjusted EBITDA all ahead of the prior year and in line with market expectations around the executed sensor manufacturing contract. EPS has increased 36% from the prior year, including the issuance of additional shares to Cartor Security Printers as part of the acquisition cost. Our cash position remains strong after the Cartor Security Printers (CSP) acquisition. Cash generation was driven by sensor development milestone payments, a US\$9.4 million sensor manufacturing prepayment, expected strong pre-Covid-19 sales of covert materials to a central bank, and strong optical materials sales.

The acquisition of CSP is transformative and brings security printing and polymer substrate printing into the core capabilities of the Company. Through efforts at CSP, we have continued our progress with a major central bank to achieve qualification and eventual near-term participation in a tender for polymer banknote substrates. CSP also brings many optical materials opportunities through its existing sales pipelines and has provided Spectra with rapid access to a number of large corporate partners which can effectively adopt and drive sales of our cutting-edge authentication technologies.

The combination of the sensor revenues expected with the execution of the manufacturing contract, the expected sensor maintenance contract in 2025, the increased opportunities for optical materials with smartphone verification, and downstream polymer substrate sales is expected to result in record revenues, cash generation, and continued long-term growth.

The Board therefore believes that the Company is on track to achieve record earnings in 2025.

Review of operations

Physical and Software Authentication Systems Business

The Physical and Software Authentication Systems Business generated revenue of US\$30,958k (2023: US\$18,411k) and adjusted EBITDA of US\$13,299k (2023: US\$8,266k). Authentication Systems revenues were driven by strong pre-Covid-19 levels of covert materials sales, continuing funding for sensor development by our customer and sensor manufacturing revenues. Of particular importance for future high-margin revenues is CSP's support of industrial scale testing of our optical materials as well as production of our polymer substrate for qualification and marketing needs.

Our optical materials business received orders from a new K-cup customer in 2024 and has significantly grown the potential of this side of the business around the enhanced and upgraded smartphone technology which has been validated on an industrial scale by CSP.

On the software security side of the Company's business, the Secure Transactions Group generated an adjusted EBITDA of US\$(8)k (2023: US\$132k) on revenue of US\$1,956k (2023: US\$1,670k). The 2024 results are higher in revenue but not in line with earnings expectations. The earnings are lower due to hedging on staffing with expensive contract employees which in hindsight could have been converted to employees. We expect 2025 to achieve record revenues and significantly positive earnings associated with this software operation.

CHIEF EXECUTIVE OFFICER'S STATEMENT continued

Review of operations continued

Security Printing Business (CSP)

CSP generated revenue of US\$16,277k and adjusted EBITDA of US\$1,638k for the period ended 31 December 2024. During 2024, additional development expenses of US\$265,000 were required to complete all the substrate requirements, including the incorporation of a third party security feature which was the last outstanding requirement and not under our control. We expect that in 2025 we will receive full qualification by a central bank that has been evaluating our substrate for over two years.

Post-successful integration, key CSP staff as well as our UK-based Sales Director have daily calls with the Spectra materials and business development team in Rhode Island. Discussions take place on all aspects of the business with a focus on polymer substrate qualification and scale-up printing of our newest smartphone materials and technology which has resulted in strong traction with corporate partners important for commercial success.

On the back of a full polymer substrate qualification, we will implement an already planned reduction of workforce at CSP UK and France to both improve productivity and restructure the business around polymer substrate production and a select group of customers in areas where contracts are long term and Spectra's technology can be the differentiating factor to win new business and increase margins.

Corporate governance

Spectra Systems is an AIM listed company and has always worked to abide by best practices as advised by our bankers as well as our shareholders.

Our Board has comprised the same Directors during 2024. Directors include BJ Penn, Non-executive Chairman, Government Security Committee Chairman and Nominating Committee Chairman, Nabil Lawandy, Chief Executive Officer, Dr. Barbara Paldus, Non-executive Director, Jeremy Fry, Non-executive Director and Audit Committee Chairman, and Donald Stanford, Non-executive Director and Compensation Committee Chairman.

With regard to Director option grants, the Company has adopted a new policy which will allow new Directors to receive a one-time option grant upon joining the Board of Directors. Going forward, no Directors will be issued new options beyond the ones received on joining the Board. This is a compromise position relative to US standards and UK guidance that non-executive directors hold no options.

Prospects

The Company continues to have a number of new short-term and long-term prospects. The short-term opportunities are expected in the 2025–2027 period and the long-term opportunities are expected in the 2027–2030 time frame.

The short-term opportunities include:

- execution of a new maintenance agreement for sensors currently being manufactured;
- delivery of all sensors to our customers to increase cash to the highest levels in Company history;
- full qualification of our Fusion polymer substrate with a major central bank;
- sales of Fusion polymer substrate to a central bank and an invitation to tender for another;
- providing laminate printing including Spectra optical materials for a major Asian passport authority;
- > Swiss Post postage stamp contract;
- adoption of our smartphone technology and sale of our material for several billion tax stamps per annum with a corporate partner; and
- > adoption of our covert technology in EU passports.

Long-term opportunities include:

- further increase of covert authentication material sales by a central bank customer;
- > covert materials sales for passports;
- > two additional central bank tenders;
- sale of covert machine-readable polymer substrate to a central bank; and
- > spirit tracking with two-level continuous ink jet materials developed for a major player in tax and revenue stamps.

The combination of these prospects generated directly by Spectra Systems Rhode Island and CSP independently and collaboratively has positioned the Company to accelerate its revenue and earnings growth over the coming years. We continue to develop cutting-edge technologies with our expanded security printing capabilities and expertise to remain a technology leader in the authentication industry and to offer our shareholders growth through innovation, serving both new and existing customers.


Dividend

With the Company having a ninth year of sustainable profits, reaching their highest levels ever, and having sufficient resources to execute on its growth plans with its existing cash reserves, the Board is delighted to again issue a dividend. Our dividend policy takes account of the Group's profitability, underlying growth, and maintenance of sufficient cash reserves. The Board therefore intends to pay an annual dividend of US\$0.116 per share on or about June 27, 2025 to shareholders of record as of June 13, 2025.

Nabil M. Lawandy Chief Executive Officer March 31, 2025







Sustainability through a Certified Circular Supply Chain



Our polymer banknote substrate, Fusion™, offers central banks the world's first machine-readable polymer substrate uniquely delivered via a sustainable, circular supply chain.



BOARD OF DIRECTORS

to the Board of Directors and stockholders of Spectra Systems Corporation

Our Board of Directors has a collective responsibility to shareholders for the sustainable long-term success of the business.

Committee key:

A Audit Committee

G Government Security Committee



C Compensation Committee

Nominating Committee

BJ PENN

Non-executive Chairman

Mr. Penn was Acting Secretary of the US Navy from March to May 2009, having previously been Assistant Secretary of the US Navy (Installations and Environment) since 2005. Mr. Penn began his career as a Naval Aviator and was named EA-6B Pilot of the Year in 1972. Throughout his distinguished career, significant leadership assignments included: Executive Officer/Commanding Officer VAQ 33, Battalion Officer at the US Naval Academy, Air Officer on the USS America, Special Assistant to the Chief of Naval Operations, Commanding Officer of NAS North Island, CA, and Deputy Director of the Navy Office of Technology Transfer & Security Assistance. Mr. Penn left the Navy in 1995, joining Loral Corporation as Director of International Business. In 1996, Loral sold its defense

electronics and system integration businesses to Lockheed Martin and Mr. Penn was assigned to Lockheed Martin's corporate staff. Mr. Penn returned to the US Navy in 2001 as Director of Industrial Base Assessments.

Mr. Penn received his BS in Industrial Technology from Purdue University and his MS in Human Resource Management and Personnel Administration from the George Washington University. Mr. Penn has also received certificates in Aerospace Safety from the University of Southern California and in National Security for Senior Officials from the Kennedy School, Harvard University. Mr. Penn serves as Trustee at the George Washington University and is on the board of the Naval Aviation Museum.

NABIL M. LAWANDY

President and Chief Executive Officer



CGN

Dr. Lawandy is the Founder, President and Chief Executive Officer of the Company. Dr. Lawandy started his career at the NASA Goddard Space Flight Center, where he was a pioneer in the development of sub-millimeter optically pumped lasers. From 1981 to 1999, Dr. Lawandy was a tenured full professor of Engineering and Physics at Brown University, where his work focused on instabilities in single and multimode lasers and a wide spectrum of non-linear optics and atom-field interaction problems. In addition to Spectra Systems Corporation, Dr. Lawandy has founded two other companies, Spectra Disc Corporation and Solaris Nanosciences, and has raised over US\$80 million in investment capital.

Dr. Lawandy holds a BA in Physics, and an MS and PhD in Chemistry, all from Johns Hopkins University. Dr. Lawandy has authored over 180 reviewed scientific papers and is an inventor on over 80 US and foreign issued patents. His entrepreneurial and scientific work has been covered in several high-profile publications including the London Financial Times, the Economist, Scientific American, Science News, the Wall Street Journal, the Los Angeles Times, the Boston Globe, Fox News and BBC Television. Dr. Lawandy has also received a Presidential Young Investigator Award, an Alfred P. Sloan Fellowship, a Cottrell Award, a Rolex Award for Enterprise and a Samuel Slater Award for Innovation.

BOARD OF DIRECTORS continued

to the Board of Directors and stockholders of Spectra Systems Corporation

DR. BARBARA PALDUS

Non-executive Director



Dr. Paldus has over 20 years of industry expertise in developing emerging domestic and international marketplaces, including bio-processing, personalized medicine, cell therapy, biotech beauty, and analytical process equipment. Dr. Paldus founded two companies whose combined revenue exceeded US\$250 million in 2021. Dr. Paldus also has a doctorate in Electrical and Electronics Engineering from Stanford University.

Dr. Paldus was a Founder of Picarro in 1998, a leading provider of cavity-ring-down instruments (CRDS) and solutions to measure greenhouse gas (GHG) concentrations, trace gases, and stable isotopes across many scientific applications, along with the energy, life science, and utilities markets which she successfully exited in 2006. In 2005 she founded Finess Solutions, a leader in the development of scalable control automation systems and

software for bioproduction. Its proprietary Smart technology, which consists of sensors, controllers, and software, is designed to optimize the bioproduction workflow. Finess Solutions was sold to Thermo Fisher in 2017. Dr. Paldus has been an operating partner for Sekhmet Ventures since 2018. Sekhmet focuses primarily on companies with science-based products in the beauty and wellness markets. Sekhmet provides capital with an extensive and mature distribution system for beauty products throughout the world.

Dr. Paldus is currently the CEO and Founder of Codex Labs. a global collection of biotech-based skincare solutions based on disruptive plant-based biotech ingredients, cGMP manufacturing, industry-leading carbon-footprint minimizing packaging, and data-driven clinical testing.

DONALD STANFORD

Non-executive Director







Mr. Stanford, who was from 1979 until 2001 the Chief Technical Officer of GTECH Corporation, is an Adjunct Professor of Computer Science and Engineering at Brown University and is an instructor in the Program in Innovation, Management, and Entrepreneurship (PRIME). Mr. Stanford is also on the faculty of Brown's School of Professional Studies. Mr. Stanford is a founding member of GTECH (renamed IGT) and, over the course of 30 years, he held every technical leadership position, including Vice President of Advanced Development and Chief Technology Officer. Mr. Stanford serves on several boards including YearUp Providence and the Business Innovation Factory. Mr. Stanford is a founding board member of Times2 STEM Charter School in Providence and served on its board for 20 years. In 2008, Mr. Stanford was re-engaged by IGT as a consultant.

Mr. Stanford is a past member of the RI Science and Technology Advisory Council. Mr. Stanford also served on the Brown advisory councils to the President and the School of Engineering. Mr. Stanford holds a BA in International Relations and an MS in Computer Science and Applied Mathematics, both from Brown University. In 1999, Mr. Stanford received both the Black Engineer of the Year Award for Professional Achievement and the Honorable Thurgood Marshall Award for Community Service from the NAACP. In 2002, Mr. Stanford received the Brown Graduate School's Distinguished Graduate Award and the RI Professional Engineers Award for Community Service.

JEREMY FRY

Non-executive Director







Mr. Fry has over 30 years of experience in finance and operations and in particular intellectual property. Following a successful executive international career with large-scale enterprises, Mr. Fry, who is based in the UK, established his own consultancy business in 2005. Since forming the consultancy business, he has worked across a broad spectrum of business clients, advising start-ups to publicly listed enterprises. Over the past 15 years he has assumed numerous roles including Executive Chairman, Non-executive Chairman, Non-executive Director, CEO and COO, leading and supporting a number of successful investor acquisitions and exits.

Mr. Fry, a Chartered Marketeer, holds a degree in Biochemistry and Molecular Biology from Cardiff Metropolitan University (formerly Llandaff Technical College), a postgraduate diploma in Marketing from the Chartered Institute of Marketing via Cardiff Business School and an Executive MBA from the University of Reading.

Our senior management team highlights our strong internal talent base, providing clear direction and support for all areas of the business.

EDWARD SPIES,

Chief Financial Officer and Company Secretary

Mr. Spies is an experienced accounting and finance professional with over 25 years of expertise in financial planning and analysis, mergers and acquisitions, and business process improvement. He brings decades of experience in the technology industry, having started his career at PricewaterhouseCoopers, and worked in various finance leadership roles since then. Recently, he served as CFO of Mearthane Products Corporation, a polymer component manufacturer. Prior to that, he held positions as a Corporate Controller and VP of Finance at

several VC and PE backed portfolio companies. He also helped build the CFO services practice for CFGI and embarked on a successful consulting career providing accounting and finance support for start-up and publicly traded companies. Mr. Spies has considerable expertise in manufacturing, cost and profit margin analysis, and financial management. He earned his CPA earlier in his career and holds a Bachelor's degree from Clarkson University and an MBA/MS in Accounting from Northeastern University.

WILLIAM GOLTSOS,

Vice President of Engineering



Dr. Goltsos has been Spectra's Vice President, Engineering, from April 2000 to the present. From September 1996 to April 2000, Dr. Goltsos served as a Senior Systems Engineer for Spectra. Prior to that, from 1992 to 1996, Dr. Goltsos served as a Staff Member

of the MIT/Lincoln Laboratory's Optical Communications Group. Dr. Goltsos holds a PhD in Physics from Brown University, an MS in Physics from Brown University, and a BS in Physics from Rensselaer Polytechnic Institute.

JAMES CHERRY,

Director of Business Development

Mr. Cherry serves as Director of Business Development. Mr. Cherry joined the Company in 2002 from Auspex Systems, an enterprise network data storage system business, where he had been involved

in marketing and product management for seven years. Prior to that, Mr. Cherry had worked for five years at DuPont in product management.

ANDREI SMUK,

Director of Research and Development

Dr. Smuk, who joined the Company in 2000, was appointed Director of Research and Development in 2006. Dr. Smuk is responsible for the development of advanced materials and innovative sensor systems.

Dr. Smuk received a PhD in Physics from Brown University in 2000 and an MS in Applied Physics from the Moscow Institute of Physics and Technology in 1994.

CHRISTOPHER LAL,

Director of ICS Operations

Mr. Lal joined the Company in 2023 as Director of ICS Operations and is responsible for Spectra's lottery business. Mr. Lal has over 20 years' experience managing professional services delivery and software development in various roles across government, financial, pharmaceuticals, and education verticals. Recently, Mr. Lal worked for Appnovation Technologies where he ran his own business unit as Group Director responsible for delivery of professional services across North America for over six years focusing on portfolio and

project management. Previously, Mr. Lal worked for Syscon Justice Systems as a Senior Project Manager responsible for successful enterprise-wide system implementations for several justice and public safety institutions. Mr. Lal holds a Bachelor of Arts, Economics from the University of British Columbia as well as a post-graduate diploma in Applied Information Technology from Information Technology Institute (ITI). Mr. Lal has been certified as a Project Management Professional (PMP) since 2009.

CORPORATE GOVERNANCE STATEMENT

Chairman's statement

The Board of Directors recognizes the importance of sound corporate governance to give our shareholders and other stakeholders confidence in our business as it grows in size with an international footprint. As Chairman of the Board, I have ultimate responsibility for ensuring that the Board adopts and implements a recognized corporate governance code in accordance with our stock market listing on the AIM market of the London Stock Exchange. The Board has adopted the Quoted Companies Alliance (QCA) Corporate Governance Code 2018. The Chief Executive Officer (CEO) has responsibility for the implementation of governance throughout our organization under the direction of the Board.

The QCA Corporate Governance Code 2018 has ten key principles and we set out below how we apply those principles to our business.

The Honorable BJ Penn

Chairman of the Board May 5, 2025

PRINCIPLE 1

Establish a strategy and business model which promote long-term value for shareholders

Please refer to pages 2 to 5 for the details of our strategy and business model. The Company is engaged in inventing, developing, manufacturing and selling technologically leveraged products. Technology leverage is at the core of our high margins and is the key to providing long-term value and growth for our shareholders.

PRINCIPLE 2

Seek to understand and meet shareholder needs and expectations The Board is committed to understanding and meeting the needs and expectations of its shareholders and believes that maintaining good communications is the best way to do so. The Company informs shareholders through regulatory news announcements and on its corporate website. All shareholders are encouraged to attend the Annual General Meeting. Subject to confidentiality and regulatory restrictions, the CEO meets with shareholders by appointment, which the Board believes has been successful.

PRINCIPLE 3

Take into account wider stakeholder and social responsibilities and their implications for long-term success The long-term success of the Company is dependent on its relationships with its various stakeholders: customers, suppliers and employees amongst others. The Company has built strong relationships with its customers and considers itself a business partner, helping its customers develop solutions to meet their needs. The management team is in constant contact with its customers and seeks feedback to determine customer needs. The Company also maintains relationships with its key suppliers to ensure it is updated on new developments that may be utilized to the benefit of its customers. Our employees are also a key factor in the successful growth of the Company. Management is in constant contact with its employees and encourages employees to generate new ideas. To align employees with the long-term success of the Company, key employees have been granted stock options.

PRINCIPLE 4

Embed effective risk management, considering both opportunities and threats, throughout the organization As a small cap company quoted on the AIM market of the London Stock Exchange, the Board is sensitive to the impact of risks upon the Company. The Board meets with Company management on a regular basis to monitor the risks facing the Company and identify appropriate measures to mitigate any potential impact. The Board assures itself of the efficacy of risk management and related control systems through corporate performance and periodic reports.

PRINCIPLE 5

Maintain the Board as a well-functioning, balanced team led by the Chairman

The Board is responsible for formulating, reviewing and approving the Company's strategy, budgets and corporate actions. Please refer to pages 11 and 12 for the details of our Board structure and Committees. Given the size of the Board, Committee topics are often discussed by the full Board rather than limited to each Committee's members. This allows the full Board to stay informed of the particular issues being addressed by each Committee. Please refer to the Directors' report on page 20 for Board attendance.

PRINCIPLE 6

Ensure that between them the Directors have the necessary up-to-date experience, skills and capabilities

The Board of Directors brings a broad range of skills to address the challenges faced by a company that sells its products worldwide. The Board consists of highly experienced professionals with complementary backgrounds that meet the needs of the Company. Each Director is responsible for maintaining his or her own skill set, part of which is achieved by remaining active in industry. The Nominating Committee of the Board is tasked with finding and nominating qualified candidates to serve on the Board. Please refer to our Directors' biographies on pages 11 and 12 for more information on our Board of Directors. In addition to the Directors, our Chief Financial Officer and outside General Counsel attend all Board meetings and bring financial, legal and business acumen to Board discussions. The Board and its Committees will also seek external expertise and advice where required.

PRINCIPLE 7

Evaluate Board performance based on clear and relevant objectives, seeking continuous improvement The Board evaluation process is designed to identify opportunities for improving the performance of the Board and to ensure it has the necessary skills and experience to fulfill its responsibilities both today and in the future, through adequate succession planning to the degree appropriate given the size of the Company. Given the current size of the Company, the evaluation process is performed internally, by the Board, on an ongoing basis. Any deficiencies identified will be addressed in a constructive manner and, if necessary, changes of the Board will be considered in conjunction with the Nominating Committee.

PRINCIPLE 8

Promote a corporate culture that is based on ethical values and behaviors

The transnational nature of our business operations requires firm action on our part to work with integrity. As a Company, we strive to conduct ourselves according to the highest standards of ethical conduct. Throughout its operations, Spectra seeks to avoid even the appearance of impropriety in the actions of its Directors, officers, employees and agents. The Board has implemented policies to promote ethical conduct and relies on the management team to ensure ethical values and behaviors are respected.

CORPORATE GOVERNANCE STATEMENT continued

PRINCIPLE 9

Maintain governance structures and processes that are fit for purpose and support good decision making by the Board The Board takes responsibility for the performance of the Company and ensures that all decisions are taken in the best interest of the Company. Although the Board has delegated the operational management of the Company to the CEO and other senior management, the Board retains oversight of their actions and retains approval authority for acquisitions, dividend payments and significant expenditures and contracts.

The Chairman is responsible for leadership of the Board and ensuring its effectiveness. The Chairman, with the assistance of the CEO, sets the Board's agenda and ensures that adequate time is available for proper discussion of all items.

The CEO is responsible for running the business and implementing the decisions and policies of the Board. The CEO is also responsible for accurate, appropriate and timely communications with shareholders.

While not a Board member, the CFO attends all Board meetings. The CFO is responsible for the Company's finances, human resources and compliance activities. The CFO seeks the advice of outside General Counsel when necessary.

The Non-executive Directors are appointed to provide strategic advice and independent oversight as well as to challenge the CEO.

The Board may create or disband Committees depending on the operations of the Company. The Board has established the following Committees to assist with oversight and governance: Audit, Compensation, Nominating and Government Security.

The Audit Committee has primary responsibility for monitoring the quality of internal controls and ensuring that the financial performance of the Company is properly measured and reported on. It will receive and review reports from the Company's management and auditor relating to the interim and annual accounts and the accounting and internal control systems in use throughout the Company. The Audit Committee intends to meet no less than three times each financial year and will have unrestricted access to the Company's auditor. The Audit Committee comprises Jeremy Fry as Chairman, Donald Stanford and Barbara Paldus.

The Compensation Committee reviews the performance of the CEO and makes recommendations to the Board on matters relating to his remuneration and terms of employment. The Committee also makes recommendations to the Board on proposals for the granting of share options and other equity incentives pursuant to any share option scheme or equity incentive scheme in operation from time to time. The Compensation Committee comprises Donald Stanford as Chairman, Jeremy Fry, BJ Penn and Barbara Paldus.

The Nominating Committee comprises BJ Penn as Chairman, Donald Stanford, Jeremy Fry and Barbara Paldus. The Committee seeks and nominates qualified candidates for election or appointment to Spectra's Board of Directors.

The Government Security Committee is responsible for ensuring the implementation within the Company of all procedures, organizational matters and other aspects pertaining to the security and safeguarding of information, including the exercise of appropriate oversight and monitoring of operations to ensure that protective measures are effectively maintained and implemented. The Government Security Committee comprises BJ Penn as Chairman and Nabil Lawandy.

PRINCIPLE 10

Communicate how the Company is governed and is performing by maintaining a dialogue with shareholders and other relevant stakeholders The Board is committed to maintaining good communication with all of its stakeholders, including shareholders. The Company's website, and its Investor Relations section in particular, provides useful information to assist stakeholders in assessing the performance of the Company.

Results of shareholder meetings and details of votes cast will be publicly announced through the regulatory information system. The Board will seek to understand the reasons behind any significant votes cast against a resolution at any general meeting.

Board Committee reports are included on pages 17 and 18.

COMMITTEE REPORTS

Audit Committee report

Dear Shareholder

I am pleased to present our Audit Committee report for 2024 which describes our activities and areas of focus during the year ended December 31, 2024. The Board is satisfied that the members of the Audit Committee bring a wide range of skills, expertise, experience and competence relevant to the sector in which the Company operates and that Jeremy Fry possesses the necessary recent and relevant financial experience to effectively chair the Committee.

The main role of the Audit Committee includes:

- monitoring the integrity of the Company's financial statements, including reviewing its annual and half-year financial statements and accounting policies;
- reviewing the effectiveness of the internal controls and risk management; and
- > overseeing the relationship with the Company's auditor, Miller Wachman LLP, and assessing the effectiveness of the external audit.

The Audit Committee intends to meet no less than three times each financial year. Given the size of the Company, all Board members typically attend the Audit Committee meetings. In addition, the Chief Financial Officer and the Company's outside General Counsel typically attend the Audit Committee meetings. During 2024, the Audit Committee:

- re-appointed Miller Wachman LLP as the Company's external auditor;
- reviewed and recommended to the Board the approval of the 2023 annual report and the 2024 half-year results announcement;
- reviewed the accounting treatment related to the recognition of revenue for certain development contracts;
- > reviewed the provision for excess and obsolete inventory; and
- reviewed the audit approach and scope of the audit work to be undertaken by the external auditor and associated fee.

Jeremy Fry

Chairman

May 5, 2025

Nominating Committee report

Dear Shareholder

I am pleased to present our Nominating Committee report for 2024 which describes our activities and areas of focus during the year ended December 31, 2024. The main role of the Committee is to review the structure, size and composition of the Board, identify and propose to the Board suitable candidates to fill Board positions and keep under review the leadership needs of the Company.

Given the size of the Company, all Board members typically attend the Nominating Committee meetings. In addition, the Chief Financial Officer and the Company's outside General Counsel typically attend the Nominating Committee meetings. During 2024, the Nominating Committee:

- reviewed the composition, size and structure of the Board; and
- > recommended the re-election of the existing Board members.

The Honorable BJ Penn

Chairman

May 5, 2025

COMMITTEE REPORTS continued

Compensation Committee report

Dear Shareholder

I am pleased to present our Compensation Committee report for 2024 which describes our activities and areas of focus during the year ended December 31, 2024. The Compensation Committee reviews the performance of the CEO and makes recommendations to the Board on matters relating to his compensation and terms of employment. The Committee also makes recommendations to the Board on proposals for the granting of share options and other equity incentives pursuant to any share option scheme or equity incentive scheme in operation from time to time. The Compensation Committee aims to provide a competitive compensation package which will attract and retain Directors and management with the requisite experience and ability to manage the Company and generate superior long-term performance. The four main elements of the compensation package are: base salary, annual bonus,

benefits and share options. Given the size of the Company, all Board members typically attend the Compensation Committee meetings. In addition, the Chief Financial Officer and the Company's outside General Counsel typically attend the Compensation Committee meetings.

During 2024, the Compensation Committee:

> assessed the 2023 performance of the Chief Executive Officer and approved a bonus of US\$100,000 based on the excellent financial results for 2023.

Donald Stanford

Chairman

May 5, 2025

Directors' interests

The Directors' beneficial interests in the common stock of the Company were as follows:

	De	cember 31,
Ordinary shares	2024	2023
N. Lawandy	3,918,859	2,247,736
B. Penn	107,436	107,436
D. Stanford	119,636	30,797
	4,145,931	2,387,991

Directors' compensation

The following table details the Directors' earned compensation for the year ended December 31, 2024:

	Salary and bonus	Benefits	Board fees	Total compensation
Executive Directors				
N. Lawandy	\$ 493,750	\$ 19,996	\$ _	\$ 513,746
Non-executive Directors				
B. Penn	_	_	31,500	31,500
J. Fry	_	_	31,500	31,500
D. Stanford	_	_	31,500	31,500
B. Paldus	_	_	31,500	31,500
Total	\$ 493,750	\$ 19,996	\$ 126,000	\$ 639,746

Directors' share options

At December 31, 2024, Directors had options or warrants to purchase ordinary shares under the Company's stock option plan as follows:

	Options held at December 31, 2024	Weighted average exercise price	Options vested at December 31, 2024
N. Lawandy	150,000	\$ 1.88	100,000
B. Penn	100,000	0.31	100,000
J. Fry	60,000	2.25	60,000
D. Stanford	_	_	_
B. Paldus	60,000	1.60	40,000
	370,000	\$ 1.40	300,000

DIRECTORS' REPORT

for the year ended December 31, 2024

The Directors present their report and the audited consolidated financial statements for the year ended December 31, 2024.

Domicile

Spectra Systems Corporation is a C corporation and is registered and domiciled in the United States of America.

Principal activity

The principal activity of the Company is to invent, develop and sell integrated optical systems that provide customers with increased efficiency, security tracking and product life. The integrated systems combine consumables and engineered optical materials with software and hardware for use in applications. The Company also provides software tools to the lottery and gaming industries for fraud, money laundering and match fixing detection, as well as statistical analysis.

Results and dividends

The Company's consolidated statements of income and comprehensive income are set out on pages 24 and 25 and show the results for each year.

There are nominal federal and state income tax liabilities on the respective income tax returns due to timing differences arising between items of income and expense recorded on the books and those reported on the tax returns.

The Directors intend to pay a dividend of US\$0.116 per share on or about June 27, 2025 to shareholders of record as of June 13, 2025.

Review of business and future developments

A review of the operations of the Group is contained in the Spectra at a glance review on pages 2 and 3.

Principal risks and uncertainties and financial risk management Complex products

Certain of the products produced by the Company are highly complex and are designed to be used in complex systems. Failure to correct errors or other problems identified after deployment could result in events that may have a negative effect on the Company's business and financial condition.

Technological change

Markets for the Company's products may become characterized by rapidly changing technology, evolving industry standards and increasingly sophisticated customer requirements. The introduction of products embodying new technology and the emergence of new industry standards could render the Company's existing products obsolete and unmarketable and may exert pricing pressure on existing products.

If the Company could not then develop products that remain competitive in terms of technology and price and that meet customer needs, this could have a negative impact on the business.

Expiry of patents

All patents have a limited duration of enforceability. US patents generally have a duration of 20 years from the filing date. Once a patent expires, the invention disclosed in the patent may be freely used by the public without accounting to the patent owner, as long as there are no other unexpired patents that embrace an aspect of the invention. There is no certainty that any improvement, new use or new formulation will be patented to extend the protection of the underlying invention or provide additional coverage to adequately protect the invention. As a result, the public may have the right to freely use the invention described in and previously protected by an expired patent.

Dependence on key personnel

The success of the Company's revenues is dependent on a limited number of employees, in particular the Chief Executive Officer and other managers with technological and development input. The Company has endeavored to ensure that its key employees are incentivized but cannot guarantee the retention of these staff.

Forward-looking statements

All statements, other than statements of historical fact, contained in this document constitute "forward-looking statements". In some cases, forward-looking statements can be identified by terms such as "may", "intend", "might", "will", "should", "could", "would", "believe", or the negative of these terms and similar expressions. Such forward-looking statements are based on assumptions and estimates, and involve risks, uncertainties and other factors which may cause the actual results, financial condition, performance or achievements of the Company, or industry results to be materially different from any future results, performance or achievements expressed or implied by such forward-looking statements. New factors may emerge from time to time that could cause the Company's business not to develop as it expects and it is not possible for the Company to predict all such factors. Given these uncertainties, investors are cautioned not to place any undue reliance on such forward-looking statements. Except as required by law, the Company disclaims any obligation to update any such forward-looking statements in this document to reflect future events or developments.

Key performance indicators (in thousands)

- > Revenue of US\$49,191k (2023: US\$20,288k), up 142.5%
- > Adjusted EBITDA up 77.9% at US\$14,929k (2023: US\$8,394k)
- > Adjusted PBTA up 46.6% to US\$12,064k (2023: US\$8,231k)
- Adjusted earnings per share up 36% to US 18.9 cents (2023: US 13.9 cents)

Post-reporting date events

None.

Financial instruments

Details of the use of financial instruments by the Company are contained in note B of the financial statements.

CORPORATE GOVERNANCE

DIRECTORS' REPORT continued

for the year ended December 31, 2024

Directors' responsibilities

The Directors are responsible for preparing the Directors' report and the financial statements on the basis of preparation set out in note A of the financial statements and in accordance with United States Generally Accepted Accounting Principles (US GAAP). The Directors of the Company are responsible for the document in which the financial information is included.

In preparing these financial statements, the Directors are required to:

- > select suitable accounting policies and then apply them consistently;
- > make judgments and accounting estimates that are reasonable and prudent; and
- > state whether they have been prepared in accordance with US GAAP, subject to any material departures disclosed and explained in the financial statements.

The Directors are responsible for keeping adequate accounting records that are sufficient to show and explain the Company's transactions, disclose with reasonable accuracy at any time the financial position of the Company and enable them to ensure that the financial statements comply with all legal requirements. They are also responsible for safeguarding the assets of the Company and hence for taking reasonable steps for the prevention and detection of fraud and other irregularities.

Substantial shareholdings

The following shareholders held 3% or more of the issued common stock of the Company at December 31, 2024:

	Ordinary shares	% issued
Charles Stanley Group	5,111,993	10.60%
Close Asset Management Limited	5,018,168	10.40%
Mr. and Mrs. N. Slater	4,964,101	10.29%
Sandon Capital	4,005,000	8.30%
N. Lawandy	3,918,859	8.12%
Hargreaves Landsdown PLC	3,272,227	6.78%
Interactive Investor	2,526,628	5.24%
	28,816,976	59.74%

Corporate governance

As of December 31, 2024, the Board comprised one Executive Director, Nabil Lawandy, and four independent Non-executive Directors, BJ Penn as Chairman, Jeremy Fry, Donald Stanford and Barbara Paldus. The Board usually meets at least every three months to closely monitor the progress of the Company towards the achievement of budgets, targets and strategic objectives.

Board attendance in 2024

N. Lawandy	President and Chief Executive Officer	4/4	100%
B. Penn	Non-executive Chairman	4/4	100%
J. Fry	Non-executive Director	4/4	100%
D. Stanford	Non-executive Director	4/4	100%
B. Paldus	Non-executive Director	4/4	100%

The Board also operates four Committees, the Audit Committee, the Compensation Committee, the Nominating Committee and the Government Security Committee.

The Audit Committee comprised Jeremy Fry as Chairman, Donald Stanford and Barbara Paldus. It has primary responsibility for monitoring the quality of internal controls and ensuring that the financial performance of the Company is properly measured and reported on. It will receive and review reports from the Company's management and auditor relating to the interim and annual accounts and the accounting and internal control systems in use throughout the Company. The Audit Committee intends to meet no less than three times each financial year and will have unrestricted access to the Company's auditor.

The Compensation Committee comprised Donald Stanford as Chairman, BJ Penn, Jeremy Fry and Barbara Paldus. It reviews the performance of the Executive Directors and makes recommendations to the Board on matters relating to remuneration and terms of employment. The Committee also makes recommendations to the Board on proposals for the granting of share options and other equity incentives pursuant to any share options scheme or equity incentive scheme in operation from time to time.

The Nominating Committee comprised BJ Penn as Chairman, Donald Stanford, Jeremy Fry and Barbara Paldus. The Committee seeks and nominates qualified candidates for election or appointment to Spectra's Board of Directors.

The Government Security Committee comprises BJ Penn as Chairman and Nabil Lawandy. It is responsible for ensuring the implementation within the Company of all procedures, organizational matters and other aspects pertaining to the security and safeguarding of information, including the exercise of appropriate oversight and the monitoring of operations to ensure that protective measures are effectively maintained and implemented.

The Board intends to comply with Rule 21 of the AIM Rules relating to Directors' dealings and will also take all reasonable steps to ensure compliance by the Company's applicable employees. The Company has adopted a share dealing code for this purpose on substantially the same terms as the Model Code.

Website publication

The Directors are responsible for ensuring the annual report and the financial statements are made available on a website. Financial statements are published on the Company's website in accordance with legislation in the United Kingdom governing the preparation and dissemination of financial statements, which may vary from legislation in other jurisdictions. The maintenance and integrity of the Company's website is the responsibility of the Directors. The Directors' responsibility also extends to the ongoing integrity of the financial statements contained therein.

Auditor

All of the current Directors have made themselves aware of any information needed by the Company's auditor for the purpose of its audit and have established that the auditor is aware of that information. The Directors are not aware of any relevant information of which the auditor is unaware.

Miller Wachman LLP has expressed its willingness to continue as the Company's auditor and a resolution to re-appoint Miller Wachman LLP will be proposed at the Annual General Meeting.

By order of the Board

Edward Spies

Chief Financial Officer and Company SecretaryMay 5, 2025

FINANCIAL STATEMENTS

INDEPENDENT AUDITOR'S REPORT

to the Board of Directors and stockholders of Spectra Systems Corporation

Opinion

We have audited the accompanying consolidated financial statements of Spectra Systems Corporation and subsidiaries (the "Company"), which comprise the consolidated balance sheets as of December 31, 2024 and 2023, and the consolidated related statements of income and comprehensive income, stockholders' equity, and cash flows for the years then ended, and the related notes to the consolidated financial statements.

In our opinion, the consolidated financial statements referred to above present fairly, in all material respects, the financial position of the Company as of December 31, 2024 and 2023, and the results of its operations and its cash flows for the years then ended in accordance with accounting principles generally accepted in the United States of America.

Basis for Opinion

We conducted our audits in accordance with auditing standards generally accepted in the United States of America. Our responsibilities under those standards are further described in the Auditor's Responsibilities for the Audit of the Financial Statements section of our report. We are required to be independent of the Company and to meet our other ethical responsibilities in accordance with the relevant ethical requirements relating to our audits. We believe that the audit evidence we have obtained is sufficient and appropriate to provide a basis for our audit opinion.

Responsibilities of Management for the Financial Statements

Management is responsible for the preparation and fair presentation of these consolidated financial statements in accordance with accounting principles generally accepted in the United States of America; this includes the design, implementation, and maintenance of internal control relevant to the preparation and fair presentation of consolidated financial statements that are free from material misstatement, whether due to fraud or error.

In preparing the consolidated financial statements, management is required to evaluate whether there are conditions or events, considered in the aggregate, that raise substantial doubt about the Company's ability to continue as a going concern within one year after the date that the consolidated financial statements are available to be issued.

Auditor's Responsibility for the Audit of the Financial Statements

Our objectives are to obtain reasonable assurance about whether the consolidated financial statements as a whole are free from material misstatement, whether due to fraud or error, and to issue an auditor's report that includes our opinion. Reasonable assurance is a high level of assurance but is not absolute assurance and therefore is not a guarantee that an audit conducted in accordance with generally accepted auditing standards will always detect a material misstatement when it exists. The risk of not detecting a material misstatement resulting from fraud is higher than for one resulting from error, as fraud may involve collusion, forgery, intentional omissions, misrepresentations, or the override of internal control. Misstatements, including omissions, are considered material if there is a substantial likelihood that, individually or in the aggregate, they would influence the judgment made by a reasonable user based on the consolidated financial statements.

In performing an audit in accordance with generally accepted auditing standards, we:

- > Exercise professional judgment and maintain professional skepticism throughout the audit;
- > Identify and assess the risks of material misstatement of the consolidated financial statements, whether due to fraud or error, and design and perform audit procedures responsive to those risks. Such procedures include examining, on a test basis, evidence regarding the amounts and disclosures in the financial statements;
- > Obtain an understanding of internal control relevant to the audit in order to design audit procedures that are appropriate in the circumstances, but not for the purpose of expressing an opinion on the effectiveness of the Company's internal control. Accordingly, no such opinion is expressed;
- > Evaluate the appropriateness of accounting policies used and the reasonableness of significant accounting estimates made by management, as well as evaluate the overall presentation of the consolidated financial statements; and
- > Conclude whether, in our judgment, there are conditions or events, considered in the aggregate, that raise substantial doubt about the Company's ability to continue as a going concern for a reasonable period of time.

We are required to communicate with those charged with governance regarding, among other matters, the planned scope and timing of the audit, significant audit findings, and certain internal control related matters that we identified during the audit.

Miller Wachman LLP

Boston, Massachusetts March 26, 2025

CONSOLIDATED BALANCE SHEETS

December 31, 2024 and 2023

	2024	2023
Assets		
Current assets		
Cash and cash equivalents	\$ 13,354,435	\$ 13,253,219
Accounts receivable, net of allowance for doubtful accounts of US\$4,934		
and US\$127,228 in 2024 and 2023, respectively	2,999,906	3,777,129
Other receivables	4,597,340	1,394,480
Inventory	6,206,049	6,507,042
Prepaid expenses	1,151,798	1,206,954
Total current assets	28,309,528	26,138,824
Property, plant and equipment, net	9,048,055	11,098,278
Operating lease right-of-use assets, net	5,684,195	6,308,453
Other assets		
Investments	94,238	95,479
Intangible assets, net	13,511,567	13,513,836
Restricted cash	2,062,962	512,623
Deferred tax assets	2,092,774	1,844,042
Other assets	171,070	584,924
Total other assets	17,932,611	16,550,904
Total non-current assets	32,664,861	33,957,635
Total assets	\$ 60,974,389	\$ 60,096,459
Liabilities and stockholders' equity		
Current liabilities		
Accounts payable	\$ 3,630,760	\$ 2,752,989
Accrued expenses and other liabilities	1,034,559	812,110
Operating lease liabilities – short-term	798,258	1,107,206
Third party loans – short term	1,711,456	1,454,285
Line of credit	453,513	561,241
Taxes payable	1,422,408	513,607
Deferred revenue – short term	4,967,184	6,058,427
Total current liabilities	14,018,138	13,259,865
Non-current liabilities	· · ·	
Operating lease liabilities – long-term	4,968,971	5,275,020
Third party loans – long term	2,646,496	4,129,094
Contingent consideration	2,513,020	3,819,090
Deferred revenue	499,449	1,499,927
Total non-current liabilities	10,627,936	14,723,131
Total liabilities	24,646,074	27,982,996
Stockholders' equity		
Common stock – US\$0.01 par value; 125,000,000 shares authorized		
at December 31, 2024 and 2023; 48,240,972 and 46,006,608 shares issued and outstanding as of December 31, 2024 and 2023, respectively	482,409	460,066
Additional paid-in capital – common stock	57,604,887	56,152,570
Accumulated other comprehensive loss	(378,230)	(210,832)
Accumulated other comprehensive loss Accumulated deficit	(21,935,469)	(24,860,954)
Total Spectra Systems Corporation stockholders' equity	35,773,597	31,540,850
Non-controlling interest	554,718	572,613
Total stockholders' equity	36,328,315	32,113,463
Total liabilities and stockholders' equity	\$ 60,974,389	\$ 60,096,459

FINANCIAL STATEMENTS

CONSOLIDATED STATEMENTS OF INCOME

for the years ended December 31, 2024 and 2023

	2024		2023
Revenues			
Product	\$ 43,052,629	\$	13,401,736
Service	6,138,706		6,452,511
Royalty	_		433,954
Total revenue	49,191,335		20,288,201
Cost of sales	25,702,081		6,664,330
Gross profit	23,489,254		13,623,871
Operating expenses			
Research and development	2,161,550		1,450,197
General and administrative	8,391,884		4,197,974
Sales and marketing	1,456,834		824,331
Total operating expenses	12,010,268		6,472,502
Income from operations	11,478,986		7,151,369
Other income (expense)			
Interest income	150,059		385,014
Interest expense	(197,875)	(9,125)
Foreign currency loss	(126,620	1	(72,991)
Total other income (expense)	(174,435		302,898
Income before provision for income taxes	11,304,551		7,454,267
Provision for income taxes	2,802,400		1,429,719
Net income	8,502,150		6,024,548
Net loss attributable to non-controlling interest	(17,895	1	(23,373)
Net income attributable to Spectra Systems Corporation	\$ 8,520,045	\$	6,047,921
Earnings per share			
Basic	\$ 0.18	\$	0.13
Diluted	\$ 0.17	\$	0.12
Weighted average number of common shares			
Basic	48,023,360		45,074,264
Diluted	48,958,589		48,761,954

CONSOLIDATED STATEMENTS OF COMPREHENSIVE INCOME

for the years ended December 31, 2024 and 2023

	2024	2023
Net income	\$ 8,502,150	\$ 6,024,548
Other comprehensive (loss) income		
Unrealized loss on currency exchange	(294,018)	(109,758)
Reclassification for realized loss in net income	126,620	72,991
Total other comprehensive loss	(167,398)	(36,767)
Comprehensive income	8,334,752	5,987,782
Net loss attributable to non-controlling interest	(17,895)	(23,373)
Comprehensive income attributable to Spectra Systems Corporation	\$ 8,352,647	\$ 6,011,155

CONSOLIDATED STATEMENTS OF STOCKHOLDERS' EQUITY

for the years ended December 31, 2024 and 2023

		Common stock	<		Accumulated other		Total
	Shares	Amount	Additional paid-in capital	Accumulated deficit	comprehensive loss	Non-controlling interest	stockholders' equity
Balance at December 31, 2022	45,011,001	\$450,110	\$53,177,719	\$(25,727,077)	\$(174,065)	\$595,986	\$28,322,673
Compensation cost related to amortization of stock options	_	_	180,224	_	_	_	180,224
Reclassification for realized gain in net income	-	_	_	_	72,991	_	72,991
Unrealized loss on currency exchange	_	_		_	(109,758)	_	(109,758)
Exercise of stock options	48,113	481	(481)	_	_	_	_
Investment in Cartor	947,494	9,475	2,795,108	_	_	_	2,804,583
Dividends paid	_	_	_	(5,181,798)	_	_	(5,181,798)
Net income	-	-	_	6,047,921	_	(23,373)	6,024,548
Balance at December 31, 2023	46,006,608	\$460,066	\$56,152,570	\$(24,860,954)	\$(210,832)	\$572,613	\$32,113,463
Compensation cost related to amortization of stock options	_	_	191,886	_	_	_	191,886
Reclassification for realized gain in net income	-	_	_	_	126,620	_	126,620
Unrealized loss on currency exchange	-	_		_	(294,018)	_	(294,018)
Exercise of stock options	1,830,552	18,305	(13,858)	_	_	_	4,447
Investment in Cartor	403,812	4,038	1,274,291	_	_	_	1,278,329
Dividends paid	_	_	_	(5,594,562)	_	_	(5,594,562)
Net income	_	_	_	8,520,045	_	(17,895)	8,502,150
Balance at December 31, 2024	48,240,972	\$482,409	\$57,604,889	\$(21,935,471)	\$(378,230)	\$554,718	\$36,328,315

The accompanying notes are an integral part of these consolidated financial statements.

CONSOLIDATED STATEMENTS OF CASH FLOWS

for the years ended December 31, 2024 and 2023

	2024	2023
Cash flows from operating activities		
Net income	\$ 8,502,150	\$ 6,024,548
Adjustments to reconcile net income to net cash provided by operating activities:		
Depreciation and amortization	3,193,747	1,054,959
Stock-based compensation expense	191,886	180,224
Lease expense	10,094	17,484
Deferred taxes	(227,850)	(886,281)
Changes in operating assets and liabilities:		
Accounts receivable	751,999	2,092,349
Unbilled and other receivable	(3,200,078)	244,781
Inventory	258,412	(1,469,814)
Prepaid expenses	445,475	(449,251)
Accounts payable	911,906	(345,389)
Accrued expenses and other liabilities	1,140,333	(189,740)
Deferred revenue	(2,079,315)	1,250,073
Net cash provided by operating activities	9,898,759	7,523,943
Cash flows from investing activities		
Acquisition of Cartor Holdings Limited, net of acquired cash	_	(6,200,986)
Restricted cash	(1,550,340)	_
Payment of patent and trademark costs	(688,973)	(331,616)
Proceeds from sale of property and equipment	_	9,319
Purchases of property, plant and equipment	(745,256)	(150,808)
Net cash used in investing activities	(2,984,569)	(6,674,091)
Cash flows from financing activities		
Dividends paid	(5,594,562)	(5,181,799)
Third party loan principle	(1,128,369)	(30,765)
Line of credit	(139,259)	112,501
Net cash used in financing activities	(6,862,190)	(5,100,063)
Effect of exchange rate on cash and cash equivalents	49,216	7,600
Net increase (decrease) in cash and cash equivalents	101,216	(4,242,611)
Cash and cash equivalents, beginning of the year	13,253,219	17,495,830
Cash and cash equivalents, end of the year	\$ 13,354,435	\$ 13,253,219
Supplemental disclosures of cash flow information		
Cash paid for income taxes, net of refunds	\$ 2,200,000	\$ 1,150,000
Non-cash investing activities		
Contingent consideration for investment in Cartor Holdings Group	_	3,819,090
Equity issued for investment in Cartor Holdings Group	1,278,329	2,804,583
Acquisition of patents included in accounts payable	\$ 67,622	\$ 70,670

FINANCIAL STATEMENTS

NOTES TO THE FINANCIAL INFORMATION

for the years ended December 31, 2024 and 2023

Note A - Corporate information

Spectra Systems Corporation (the "Company") develops and sells integrated optical systems that provide customers with increased efficiency, security tracking and product life. The integrated systems combine consumables and engineered optical materials with software and hardware for use in applications. The Company develops and sells its integrated solutions across a spectrum of markets, including currency manufacturing and cleaning, branded products, industrial logistics and other highly sensitive documents. The Company also provides software tools to the lottery and gaming industries for fraud, money laundering and match fixing detection, as well as statistical analysis. Operating from two manufacturing sites in the UK and France, a wholly owned UK subsidiary, "Cartor", delivers innovative solutions to over 180 administrations in the postal sector, where the Cartor name has become synonymous with highly creative and innovative stamp printing. The portfolio includes conventional and hybrid postage stamps, tax stamps, vouchers, coupons, certificates and high-security documents.

The Company was incorporated on July 3, 1996 in Delaware as Spectra Acquisition Corp. On August 26, 1996, the Company purchased substantially all of the assets of SSC Science Corporation and changed its name to Spectra Science Corporation. The assets were purchased for US\$1,654,000 in cash plus common stock warrants. The acquisition was accounted for using the purchase method of accounting.

On June 8, 2001, the Company changed its name to Spectra Systems Corporation.

On July 25, 2011, the Company raised US\$20,241,179, net of offering costs, on the London Stock Exchange in a placing of 18,592,320 common shares at a placing price of £0.753 per new common share, representing 41.09% of the enlarged common share capital of the Company. As a result of the offering, anti-dilution provisions found in the Company's Amended and Restated Certificate of Incorporation converted all of the issued and outstanding preferred shares into 17,185,052 common shares, giving 26,659,050 common shares in issue at the time of the placing.

Note B - Significant accounting policies

Basis of presentation and consolidation

The Company has prepared the accompanying consolidated financial statements in conformity with accounting principles generally accepted in the United States of America (US GAAP). The consolidated financial statements include the accounts of the Company, any wholly owned subsidiaries and variable interest entities (VIE) in which the Company is the primary beneficiary and entities in which the Company has a controlling interest. All material intercompany transactions and accounts are eliminated on consolidation.

Use of estimates

The preparation of financial statements in conformity with US GAAP requires management to make estimates and judgments that affect the amounts reported in the financial statements and accompanying notes. The accounting estimates that require management's most difficult and subjective judgments include the assessment of recoverability of property, plant and equipment; the valuation of inventory; intangible assets; revenue recognition; stock-based compensation; and the recognition and measurement of income tax assets and liabilities. The actual results may differ materially from management's estimates.

Cash and cash equivalents

The Company considers highly liquid investment purchases with a maturity of 90 days or less at the date of acquisition to be cash equivalents.

Restricted cash

Restricted cash represents a certificate of deposit held as collateral for certain performance requirements in accordance with terms of a services contract. As of December 31, 2024, a service contract required that US\$2,000,000 be maintained as collateral for contract performance. As of both December 31, 2024 and 2023, the Company collateralized the service contract with a certificate of deposit of US\$2,000,000 and US\$513,623, respectively.

Significant concentrations

Financial instruments, which potentially subject the Company to concentrations of credit risk, consist principally of cash and cash equivalents and trade accounts receivable. The Company's cash management policies restrict investments to low-risk highly liquid securities, and the Company restricts its transactions to financial institutions with good credit standing. The Company has cash and investments, including restricted, on deposit with financial institutions which are insured by either the Federal Deposit Insurance Corporation up to US\$250,000 per institution, the Canadian Deposit Insurance Corporation up to CAD\$100,000 per institution, the Financial Services Compensation Scheme up to £85,000 per institution or the France Deposit Insurance Fund up to €100,000 per institution. The Company also maintains cash on hand which is not subject to insurance. As of December 31, 2024, the amount of cash and equivalents as well as restricted cash not insured was approximately US\$14,658,000.

Concentrations of credit risk with respect to trade accounts receivable are limited due to the concentration of business with domestic and foreign government entities. The Company's management attempts to minimize credit risk on its accounts receivable by monitoring credit exposure on a regular basis.

Note B - Significant accounting policies continued

Significant concentrations continued

The following table summarizes the number of customers that individually comprise greater than 10% of total accounts receivable and their aggregate percentage of the Company's total accounts receivable as of:

	Decei	mber 31,
	2024	2023
Number of significant customers	2	3
Percentage of total receivables	51%	48%

The following table summarizes the number of customers that individually comprise greater than 10% of total revenues and their aggregate percentage of the Company's total revenues for the years ended:

	Decer	mber 31,
	2024	2023
Number of significant customers	3	2
Percentage of total revenue	74%	70%

The following table summarizes the geographic concentration of revenue for the years ended:

	December 31,			
		2024		2023
United States of America	\$	31,348,968	\$	17,789,647
Europe		14,449,378		1,511,831
Rest of World		3,392,989		986,723
	\$	49,191,335	\$	20,288,201

Accounts receivable

Accounts receivable are stated at the amount management expects to collect from outstanding customer accounts. Management provides for uncollectible accounts through a provision for bad debt expense. As of December 31, 2024 and 2023, the Company had US\$4,934 and US\$127,228, respectively, as allowance for doubtful accounts.

Fair value of financial instruments

As of both December 31, 2024 and 2023, the carrying amounts of the Company's financial instruments, which include cash and cash equivalents, accounts receivable and accounts payable, are carried in the financial statements at amounts that approximate their fair market values due to their short-term nature.

Fair value is the price that would be received from selling an asset or paid to transfer a liability in an orderly transaction between market participants at the measurement date. Fair value is estimated by applying the following hierarchy, which prioritizes the inputs used to measure fair value into three levels and bases the categorization within the hierarchy upon the lowest level of input that is available and significant to the fair value measurement:

- Level 1 Quoted prices in active markets for identical assets or liabilities.
- Level 2 Observable inputs other than quoted prices in active markets for identical assets and liabilities, quoted prices for identical or similar assets or liabilities in inactive markets, or other inputs that are observable or can be corroborated by observable market data for substantially the full term of the assets or liabilities.
- Level 3 Inputs that are generally unobservable and typically reflect management's estimate of assumptions that market participants would use in pricing the asset or liability.

As of both December 31, 2024 and 2023, the Company has certificates of deposit of approximately US\$2,000,000 and US\$513,000 respectively, which are included in restricted cash and investments. The Company considers this certificate of deposit as a Level 2 investment.

Contingent consideration represents contingent milestones and performance obligations related to acquisition and is measured at fair value, based on significant inputs that are not observable in the market, which represents a Level 3 measurement within the fair value hierarchy. The valuation of contingent consideration uses assumptions we believe would be made by a market participant. We assess these assumptions on an ongoing basis as additional data impacting the assumptions is obtained. The fair value of contingent consideration is recorded in business acquisition liabilities on our consolidated balance sheets, and changes in the fair value of contingent consideration are recognized in acquisition related costs in the consolidated statements of income and comprehensive income.

NOTES TO THE FINANCIAL INFORMATION continued

for the years ended December 31, 2024 and 2023

Note B - Significant accounting policies continued

Foreign currency translation

The functional currency of the Company's foreign operations is the applicable local currency: the Canadian Dollar, the British Pound Sterling or the Euro. The functional currency is translated into US Dollars for balance sheet accounts using currency exchange rates in effect as of the balance sheet date and for revenue and expense accounts using an average exchange rate in effect during the applicable period. The translation adjustments are deferred as a separate component of stockholders' equity in accumulated other comprehensive loss.

Inventory

Inventories are stated at the lower of cost or net realizable value. Cost is determined using the first-in, first-out method. The Company regularly reviews inventory quantities on hand and records a provision to write down excess and obsolete inventory to its estimated net realizable value if less than cost. Inventory includes finished goods, raw materials, labor and overhead.

Intangible assets

Goodwill represents the excess of purchase price over the fair value of the net assets acquired. Goodwill is not amortized but is subject to at least an annual assessment for impairment or whenever events or circumstances indicate that it might be impaired. Due to the acquisition of Cartor Holdings Group Limited, goodwill was increased by US\$3.5 million. There was no impairment noted during the year ended December 31, 2024.

Intangible assets consist of patents, trademarks and various intangible assets identified as part of a business combination such as contracts, customer relationships and technology. Patents and trademarks are recorded at cost. For intangible assets identified as part of a business combination, values are assigned using various valuation techniques, including the present value of expected future cash flows. Intangible assets are amortized using the straight-line method over their estimated useful lives ranging from seven to fifteen years. The Company evaluates the possible impairment of its intangible assets annually or whenever events or circumstances indicate the carrying value of the assets may not be recoverable.

Property and equipment

Property and equipment is stated on the basis of purchase price. Depreciation is calculated using the straight-line method over the following estimated useful lives:

Laboratory equipment 3–10 years

Computer and office equipment 3–5 years

Furniture and fixtures 7 years

Plant and machinery 3–15 years

Commercial vehicles 5 years

Leasehold improvements Shorter of lease term or estimated useful life

Software 3–7 years

Maintenance and repairs are charged to expense as incurred. When assets are retired or otherwise disposed of, the assets and related allowances for depreciation and amortization are eliminated from accounts and any resulting gain or loss is reflected in net income.

Leases

The Company determines if an arrangement is a lease at inception. Operating leases are included in operating lease right-of-use (ROU) assets and operating lease liabilities in our consolidated balance sheets. ROU assets represent the right to use an underlying asset for the lease term and lease liabilities represent the obligation to make lease payments arising from the lease. Operating lease ROU assets and liabilities are recognized at the commencement date of the lease based on the present value of lease payments over the lease term. Certain real estate leases include one or more options to renew, with renewal terms that can extend the lease term for up to five years. The exercise of lease renewal options are at the Company's sole discretion. When deemed reasonably certain of exercise, the renewal options are included in the determination of the lease term and lease payment obligation respectively. When readily determinable, the Company uses the rate implicit in the lease contract in determining the present value of lease payments. If the implicit rate is not provided, the Company uses its incremental borrowing rate based on information available at the lease commencement date, including the lease term. The operating lease ROU asset also includes any lease payments made and excludes lease incentives. Lease expense for lease payments is recognized on a straight-line basis over the lease term. The Company has lease agreements with lease and non-lease components and has elected to account for the lease and non-lease components as a single lease component.

Note B - Significant accounting policies continued

Investment in affiliates and other entities

During the course of business, the Company enters into various types of investment arrangements. The Company determines whether such investments involve a VIE. If the entity is determined to be a VIE, then management determines if the Company is the primary beneficiary of the entity and whether or not consolidation of the VIE is required. The primary beneficiary consolidating the VIE must normally have both: (i) the power to direct the activities of a VIE that most significantly affect the VIE's economic performance; and (ii) the obligation to absorb losses of the VIE or the right to receive benefits from the VIE, in either case that could potentially be significant to the VIE. When the Company is deemed to be the primary beneficiary, the VIE is consolidated and the other party's equity interest in the VIE is accounted for as a non-controlling interest.

On December 10, 2020, the Company invested in Solaris BioSciences ("Solaris") and increased its equity interest from 4.79% to 48.65% on an as-converted basis. The Company concluded that Solaris was a VIE and the Company was the primary beneficiary. The Company has consolidated the accounts of Solaris since December 10, 2020.

The Company accounts for investments in affiliates under the cost method of accounting if the Company owns less than 20% of the affiliates' outstanding capital. As of December 31, 2024, the Company held a 19% ownership in an affiliate, SpectraMed had significant losses in prior years, the Company had previously reduced its investments in SpectraMed to US\$nil.

On December 31, 2023, the Company acquired 100% of the shares of Cartor Holdings Limited ("Cartor"). See note P.

Acquisition

The Company applies the provisions of ASC 805 "Business Combinations" (ASC 805), in accounting for acquisitions. It requires us to recognize separately from goodwill the fair value of assets acquired and liabilities assumed on the acquisition date. Goodwill as of the acquisition date is measured as the excess of consideration transferred over the net of the acquisition date fair value of the assets acquired and the liabilities assumed. Significant estimates and assumptions are required to value assets acquired and liabilities assumed at the acquisition date as well as contingent consideration, where applicable. These estimates are inherently uncertain and subject to refinement and typically include the calculation of an appropriate discount rate and projection of the cash flows associated with each acquired asset. As a result, during the measurement period, which may be up to a one year from the acquisition date, we may record adjustments to the assets acquired and liabilities assumed with the corresponding offset to goodwill. Upon the conclusion of the measurement period or final determination of the fair value of assets acquired or liabilities assumed, whichever comes first, any subsequent adjustments are recorded to the consolidated statement of income.

Accounting for stock-based compensation

In accounting for the employee stock option plan, the Company uses the Black-Scholes option pricing model to calculate compensation costs associated with options granted to employees. Total compensation costs are recorded over the option vesting period, generally three years using the straight-line attribution method. The Company recognizes the effects of forfeitures in compensation cost when they occur.

FINANCIAL STATEMENTS

NOTES TO THE FINANCIAL INFORMATION continued

for the years ended December 31, 2024 and 2023

Note B - Significant accounting policies continued

Revenue recognition

General

On January 1, 2018, the Company adopted ASC 606 "Revenue from Contracts with Customers" (ASC 606).

The Company's sources of revenues are as follows:

- > product revenue includes sales of pigments and security taggants, sales of equipment, mail stamps, tax stamps, and passport and other government document printing;
- > service revenue includes:
 - Secure Transactions software licensing and support as well as development services to customize our software to meet specific customer needs:
 - > maintenance and repair services related to manufactured equipment; and
 - > research and development services; and
- > license and royalty for the use of the Company's know-how and technology.

Revenue is recognized when control of the promised goods or services is transferred to customers, in an amount that reflects the consideration expected to be entitled to in exchange for those goods or services. This condition normally is met when the product has been delivered or upon performance of services.

When contracts with customers include multiple performance obligations, significant judgment is involved in determining whether each performance obligation is distinct or should be combined with other performance obligations within the contract. In addition, the transaction price is allocated to each distinct performance obligation using an estimate of stand-alone selling price. Estimating the stand-alone selling price requires significant judgment and is generally based on observable prices or a cost plus margin approach.

Product revenue is generally recognized upon transfer of control of the product at a point in time upon delivery of the product to the customer pursuant to the terms of the contract. Product revenue is reported net of incentive rebates and discount.

Revenues for maintenance and repairs and research and development services are generally recognized over time as the services are performed. Revenues for fixed-price services are generally recognized over time applying input methods to estimate progress to completion.

Generally, our software contracts contain multiple promised goods and services, including the following: (i) term software license; (ii) installation and training; (iii) unspecified future enhancements; (iv) maintenance and support; and (v) optional professional services in the future. The term software license, installation and unspecified future enhancements are considered one performance obligation as the software is dependent on the installation and the enhancements are critical to the utility of the software. As the enhancements are delivered over time, revenue is recognized ratably over the term of the contract. Maintenance and support services are provided over the term of the contract and revenue is recognized over time based on the term of the contact. Future professional services, if any, are recognized over time based on hours incurred.

During 2021, the Company initiated work on contracts with a central bank to develop new sensors for the authentication of its banknotes. During 2022, the Company and this customer executed a contract amendment that increased the number of new sensors being developed. The Company has combined the contracts and amendment per ASC 606 guidance, considered to be a package and therefore a single performance obligation: prototype sensors. Revenue is recognized over time as the prototype sensors do not have an alternate use due to their specialized nature, and the customer controls the asset as it is being produced (continuous transfer of control). Revenue is recognized on a percentage of completion basis using costs incurred to date relative to total estimated costs at completion to measure progress. Interim milestone payments are received as work progresses.

Incurred costs represent work performed, which correspond with and best depict transfer of control to the customer. Contract costs can include labor, materials, subcontractors' costs, or other direct costs and indirect costs. Changes to the original cost amount may be required during the life of the contract and such estimates are reviewed on a regular basis. Sales and gross profits are adjusted using the cumulative catch-up method for revisions in estimated contract costs. Reviews of estimates have not generally resulted in significant adjustments to our results of operations.

Note B - Significant accounting policies continued

Revenue recognition continued

General continued

Under the typical payment terms of our government fixed-price contracts, the customer pays us either performance-based payments (PBPs) or progress payments. PBPs are interim payments equal to a negotiated percentage of the contract price based on quantifiable measures of performance or on the achievement of specified events or milestones. Because the customer retains a portion of the contract price until completion of the contract, our government fixed-price contracts could result in revenue recognized in excess of billings which we present as other receivables on the consolidated balance sheet. For some contracts, we may be entitled to receive an advance payment. We recognize a liability for advance payments in excess of revenue recognized and present it as deferred revenue on the consolidated balance sheet.

As of December 31, 2024, there was an unbilled receivable of approximately US\$4,269,333 within other receivables on the balance sheet which will be invoiced in 2025. As of December 31, 2023, there was an unbilled receivable of approximately US\$1,270,907 within other receivables on the balance sheet which was invoiced in 2024.

The following table summarizes the type of revenue for the years ended:

	December 31,			
		2024		2023
Product	\$	26,024,868	\$	11,585,181
Maintenance, repair and research and development services		4,934,197		6,452,511
License and royalty		_		433,954
Total Authentication Systems revenue		30,959,065		18,471,646
Security Printing revenue		16,276,971		146,064
Secure Transactions revenue		1,955,299		1,670,491
	\$	49,191,335	\$	20,288,201

Credit terms are predominantly short term in nature. As such, there is not a significant financing component within the customer contracts.

Contract balances and other disclosures

Timing of revenue recognition may differ from the timing of invoicing to customers. The Company records an unbilled receivable when revenue is recognized prior to invoicing and a contract liability (deferred revenue) when cash payments are received or due in advance of performance. Software customers typically pay an upfront license fee and equipment maintenance contracts are typically billed annually in advance. Deferred revenue expected to be realized within one year is classified as a current liability. The following table summarizes the activity in our contract liabilities for the reporting period and the ending balance by operating segment:

	December 31,			
		2024		2023
Balance, beginning of year	\$	7,558,354	\$	6,305,383
Currency translation		(10,349)		1,783
Deferral of revenue		17,229,131		7,557,762
Revenue recognized		(19,310,503)		(6,306,574)
Balance, end of year	\$	5,466,633	\$	7,558,354
Authentication Systems		4,312,774		6,510,911
Secure Transactions		1,153,859		1,047,443
	\$	5,466,633	\$	7,558,354

FINANCIAL STATEMENTS

NOTES TO THE FINANCIAL INFORMATION continued

for the years ended December 31, 2024 and 2023

Note B - Significant accounting policies continued

Contract balances and other disclosures continued

Revenue allocated to remaining performance obligations represents contracted revenue that has not yet been recognized ("contracted not recognized revenue"), which includes unearned revenue and amounts that will be invoiced and recognized as revenue in future periods. Contracted not recognized revenue was approximately US\$48 million as of December 31, 2024; we expect to recognize approximately 82.0% of the revenue over the next twelve months, 12.3% over the following twelve months and the remaining 5.7% thereafter. This percentage depends on our estimate of future work performed which cannot be predicted with certainty.

Warranties

If a warranty is applicable, a warranty liability is recorded at the time of sale. The warranty liability is estimated by assessing historical experience to the current applicable population. Warranty costs may differ from those estimated if actual claim rates are higher or lower than our historical rates.

Research and development

Internal research and development costs are expensed as incurred. Certain third party research and development costs are capitalized in connection with contracted work. These costs are expensed as certain milestones are achieved. Overhead, general and administrative and training costs are expensed as incurred.

Costs incurred internally in researching and developing a computer software product to be sold to customers are charged to expense until technological feasibility has been established for the product. Once technological feasibility is established, software costs are capitalized until the product is available for general release to customers. Judgment is required in determining when technological feasibility of a product is established. The amortization of these capitalized software costs is included in cost of revenue over the estimated life of the products which is estimated to be ten years.

Income tax

Deferred income taxes reflect the net tax effects of temporary differences between the carrying amounts of assets and liabilities for financial reporting purposes and the amounts used for income taxes. The benefits from net operating losses carried forward may be impaired or limited in certain circumstances. In addition, a valuation allowance can be provided for deferred tax assets when it is more likely than not that all or some portion of the deferred tax asset will not be realized. For 2024, estimated federal, state and foreign tax liabilities are US\$929,000, US\$309,000 and US\$184,000, respectively. For 2023, estimated federal, state and foreign tax liabilities are US\$283,000, US\$95,000 and US\$135,000, respectively.

Advertising costs

Advertising costs are charged to expense when incurred. Advertising expense was US\$nil for both 2024 and 2023.

Shipping and handling

The Company reports the cost of shipping and handling as an operating expense. Shipping and handling expense was US\$971,146 and US\$158,423 for 2024 and 2023, respectively.

Recent accounting guidance

In December 2023, the FASB issued ASU No. 2023-09 "Income Taxes (Topic 740): Improvements to Income Tax Disclosures" which requires disclosure of disaggregated information about a reporting entity's effective tax rate reconciliation as well as disclosures on income taxes paid by jurisdiction. ASU No. 2023-09 is effective for annual periods beginning after December 15, 2024. The guidance is required to be applied on a prospective basis, with the option to apply the standard retrospectively. Early adoption is permitted. We are currently evaluating the impact of the standard on our consolidated financial statement disclosures.

Note C - Related party transactions

On September 30, 2015, the Company purchased certain assets from Solaris in exchange for US\$213,917 in cash. The agreement required the Company to pay Solaris 10% of any revenues hereafter received by the Company from the commercial exploitation of the assets. The Chief Executive Officer of Solaris is also the Chief Executive Officer of Spectra. No royalty payments were made during the years ended December 31, 2024 and 2023.

Note D - Inventories

Inventories consist of the following:

	December 31,			
		2024		2023
Raw materials	\$	4,532,396	\$	5,540,541
Work in process		1,394,004		1,172,391
Finished goods		1,513,649		1,477,065
Total		7,440,049		8,189,997
Less: reserve for excess and obsolete inventory		(1,234,000)		(1,682,955)
	\$	6,206,049	\$	6,507,042

Note E - Property and equipment

Property and equipment consists of the following:

	December 31,			
	2024		2023	
Laboratory equipment	\$ 1,544,996	\$	1,515,931	
Computer and office equipment	710,663		546,403	
Furniture and fixtures	830,305		869,427	
Plant and machinery	9,146,144		10,345,982	
Commercial vehicles	_		9,923	
Leasehold improvements	1,972,294		1,814,032	
Software	496,646		488,154	
Total	14,701,048		15,589,852	
Less: accumulated depreciation	(5,652,993)		(4,491,574)	
	\$ 9,048,055	\$	11,098,278	

 $Depreciation\ expense\ amounted\ to\ US\$2,620,809\ and\ US\$466,630\ for\ the\ years\ ended\ December\ 31,2024\ and\ 2023,\ respectively.$

for the years ended December 31, 2024 and 2023

Note F - Leases

The Company holds five real estate leases. During 2018, the Company signed a lease agreement for corporate office space which expires in October 2023. The Company extended its lease agreement for manufacturing and warehouse space in East Providence through October 2027. To support the Secure Transactions Group, the Company signed a lease which has been extended through January 2025. The Company's lease for laboratory space in East Providence has been extended through May 2028. In September 2023, the Company signed a new lease to extend the current and secure additional laboratory space to support customer requirements and will run through May 2033. Certain real estate leases include one or more options to renew, with renewal terms that can extend the lease term for up to five years. Operating lease costs were US\$1,069,374 and US\$413,460 for the years ended December 31, 2024 and 2023, respectively. As part of the Cartor acquisition, the Company now leases the office and manufacturing facility in Wolverhampton, UK, at an annual lease cost of US\$581,775 over a ten-year term commencing January 1, 2024. In addition, Cartor has several lease obligations terms of one to five years.

Future minimum lease payments are as follows:

Υ	ear	end	ing	De	cem	nber	31,
---	-----	-----	-----	----	-----	------	-----

2025	\$ 943,940
2026	951,520
2027	934,115
2028	802,970
Thereafter	3,663,493
	\$ 7,298,038

Supplemental information related to leases are as follows:

	December	r 31, 2024
Weighted average remaining lease term	\$	8.35
Weighted average discount rate		7.4%

Note G - Intangible assets

Intangible assets consist of the following:

	December 31,			
		2024		2023
Patents	\$	6,159,502	\$	5,583,454
Customer relationships		4,871,556		4,871,556
Non-compete agreements		188,440		188,440
Developed technology		1,502,000		1,502,000
Tradename		1,346,337		1,346,337
Goodwill		6,597,897		6,597,897
Trademarks		203,647		222,251
Total		20,869,379		20,311,935
Less: accumulated amortization		(7,357,812)		(6,798,099)
	\$	13,511,567	\$	13,513,836

Amortization expense amounted to US\$559,713 and US\$575,104 for the years ended December 31, 2024 and 2023, respectively.

Note G - Intangible assets continued

Estimated amortization expense is as follows:

	Year ending December 31,
2025	\$ 860,721
2026	777,575
2027	758,976
2028	732,667
2029	575,368
Thereafter	3,208,363
	\$ 6,913,670

Goodwill by operating segment is as follows:

	December 31,			
	2024		2023	
Authentication Systems	\$ 1,763,661	\$	1,763,661	
Secure Transactions	1,276,946		1,276,946	
Security Printing	3,557,290		3,557,290	
	\$ 6,597,897	\$	6,597,897	

Note H - Other assets

Other assets consist of the following:

	December 31,			
		2024		2023
Supplier deposits	\$	110,795	\$	500,000
Rental deposits		7,375		18,799
Capitalized software costs, net		52,900		66,125
	\$	171,070	\$	584,924

Amortization expense of capitalized software costs amounted to US\$13,225 for both of the years ended December 31, 2024 and 2023.

Note I - Accrued expenses and other liabilities

Accrued expenses and other liabilities consist of the following:

	December 31,			
		2024		2023
Employee compensation	\$	500,389	\$	384,594
Sales allowance and rebates		31,389		40,773
Professional fees		200,000		214,359
Property and franchise taxes		_		9,680
Other		302,781		162,704
	\$	1,034,559	\$	812,110

for the years ended December 31, 2024 and 2023

Note J - Third party loans

The Company through its wholly owned subsidiary, Cartor, has several third party collateralized and non-collateralized capital loans totaling US\$4.4 million at December 31, 2024. These loans commenced on various dates from April 2018 through December 2024. The average remaining term is 5.4 years, and the average annual interest rate is 2.6%.

The following table summarizes the notes outstanding at December 31, 2024.

Туре	Balance	Interest rate	Maturity	Collateral
Equipment	\$ 1,405,321	0.2%-11%	2024-2027	Equipment
Operational	\$ 2,638,506	0%-0.5%	2026-2027	None
Other	\$ 314,138	6.99%	January 2025	Property
Total	\$ 4,357,952			

The five-year maturity payments are as follows:

	Year ending December 31,
2025	\$ 1,711,456
2026	1,234,726
2027	1,054,040
2028	258,162
Thereafter	99,569
	\$ 4,357,953

Note K - Line of credit

The Company, through its wholly owned subsidiary, Cartor, has four separate overdraft facilities with one-year terms at rates between 5.39% and 8.5%. The maximum borrowing of the overdrafts ranges from US\$125,000 to US\$400,000. The balance as of December 31, 2024 and 2023 was US\$453,513, and US\$561,241, respectively.

Note L - Income taxes

The approximate components of the income tax provision are as follows:

		December 31,				
	2024			2023		
Income tax provision (benefit) computed at:						
Federal statutory rate – current	\$	2,296,000	\$	1,793,000		
State statutory rate – current		765,000		598,000		
Foreign - current		(282,000)		(95,000)		
Federal - deferred		158,000		(626,000)		
State - deferred		53,000		(209,000)		
Foreign – deferred		(188,000)		(32,000)		
Income tax expense	\$	2,802,000	\$	1,429,000		

A reconciliation of the statutory federal income tax rate with our effective income tax rate was as follows:

	Dece	mber 31,		
	2024 20			
Statutory federal rate	21.0%	21.0%		
State income taxes, net of income tax benefit	6.0%	3.3%		
Non-deductible expenses and other	0.7%	(5.1)%		
Change in valuation allowance	(2.9)%	_		
Effective tax rate	24.8%	19.2%		

Note L - Income taxes continued

Approximate net deferred income tax assets are as follows:

	December 31,				
	2024		2023		
Deferred income tax assets					
Deferred revenue	\$ 1,705,000	\$	2,116,000		
Inventory	346,000		404,000		
ROU assets	_		6,000		
Net operating loss carryforward – foreign	783,000		711,000		
Valuation allowance - foreign	_		(325,000)		
Deferred income tax liabilities					
Depreciation and amortization	(738,000)		(1,048,000)		
Other	(3,000)		(20,000)		
Total deferred income tax assets	\$ 2,093,000	\$	1,844,000		

As of December 31, 2024, the tax losses arose from the Cartor acquisition and are expected to be utilized to offset foreign tax.

The Company accounts for the effect of any uncertain tax positions based on a "more likely than not" threshold to the recognition of the tax positions being sustained based on the technical merits of the position under scrutiny by the applicable taxing authority. If a tax position or positions are deemed to result in uncertainties of those positions, the unrecognized tax benefit is estimated based on a "cumulative probability assessment" that aggregates the estimated tax liability for all uncertain tax positions. The Company is not currently under examination by any taxing jurisdiction. The Company's federal and state income tax returns are generally open for examination for three years following the date filed.

Note M - Commitments and contingencies

The Company is involved from time to time in litigation incidental to the conduct of its business. The Company is not currently a party to any lawsuit or proceeding.

Supply agreements

As of December 31, 2024, the Company had commitments to purchase approximately US\$1,686,000 of materials and services during 2025.

Employment contracts

The Company has made contractual commitments to certain employees providing for severance payments, including salary continuation, upon the termination of employment by the Company without substantial cause or by the employee for good reason. The contracts also generally provide for certain protections in the event of a change in control of the Company. These protections include the payment of certain severance benefits, such as salary continuation, upon the termination of employment following a change in control.

Note N - Stockholders' equity

Common and preferred stock

On July 25, 2011, the Company raised US\$20,241,179, net of offering costs, on the London Stock Exchange in a placing of 18,592,320 common shares at a placing price of £0.753 per new common share, representing 41.09% of the enlarged common share capital of the Company. As a result of the offering, anti-dilution provisions found in the Company's Amended and Restated Certificate of Incorporation converted all of the issued and outstanding preferred shares into 17,185,052 common shares, giving 26,659,050 common shares in issue at the time of the placing. At December 31, 2024 there were 48,240,972 common shares outstanding and no preferred shares in issue.

for the years ended December 31, 2024 and 2023

Note N - Stockholders' equity continued

Dividends

The Board of Directors declared the following dividends:

Declaration date	Record date	Payment date	Divid	end per share	Amount
March 21, 2024	June 5, 2025	June 23, 2025	\$	0.116	\$ 5,694,562
March 21, 2023	June 5, 2023	June 23, 2023	\$	0.115	\$ 5,181,799

Stock option plan

In May 2007, the Company adopted the 2007 Stock Plan (the "2007 Plan"), which provided for the grant of incentive stock options and nonqualified stock options, stock awards and stock purchase rights for the purchase of up to 14,100,000 shares of the Company's common stock to officers, employees, consultants and Directors of the Company. The Board of Directors is responsible for administration of the 2007 Plan. The Board determines the term of each option, the option exercise price, the number of shares for which each option is granted and the rate at which each option is exercisable. Incentive stock options (ISOs) may be granted to an officer or employee at an exercise price per share of not less than the fair value per common share on the date of the grant (not less than 110% of fair value in the case of holders of more than 10% of the Company's voting stock) and with a term not to exceed ten years from the date of the grant (five years for ISOs granted to holders of more than 10% of the Company's voting stock). As the 2007 Plan is over ten years old, tax regulations prevent the issuance of further ISOs. Nonqualified stock options may be granted to consultants or Directors at an exercise price per share of not less than 85% of the fair value of the common stock. Stock options generally vest over three years and are exercisable over a period up to ten years from the date of grant. As of December 31, 2024, options to purchase 1,699,265 shares of common stock were outstanding and 3,175,418 shares of common stock have been issued under the 2007 Plan. As of December 31, 2024, 9,014,841 shares of common stock were available for grant under the 2007 Plan.

Information related to stock options granted by the Company is summarized as follows:

	Decembe	er 31	., 2024	December 31, 2023				
	Number of shares under option		Weighted average exercise price	Number of shares under option		Weighted average exercise price		
Outstanding at beginning of year	3,475,667	\$	0.84	3,593,667	\$	0.80		
Granted	282,000		1.55	270,000		2.14		
Exercised	1,830,552		0.34	48,113		0.60		
Forfeited/canceled	227,850		0.34	339,887		1.85		
Outstanding at end of year	1,699,265	\$	1.54	3,475,667	\$	0.84		

The following table summarizes information about stock options outstanding at December 31, 2024:

		Options outstanding		Options	able		
Exercise price range	Number of outstanding shares	Weighted average contractual life (years)		Weighted average exercise price	Number of shares		Weighted average exercise price
US\$0.30-US\$0.49	490,265	3.68	\$	0.31	340,265	\$	0.31
US\$1.31-US\$3.09	1,209,000	7.35		2.04	681,000	\$	1.88
	1,699,265	6.34	\$	1.54	1,021,265	\$	1.36

As of December 31, 2024, the weighted average contractual life for exercisable stock options was 4.98 years.

The Company's stock price closed at US\$2.93 (£2.34) on December 31, 2024. As of December 31, 2024, the aggregate intrinsic value for outstanding and exercisable stock options was US\$2,335,737 and US\$1,565,766, respectively. Intrinsic value for stock options is defined as the difference between the current market value of the stock and the exercise price. The intrinsic value represents the value that would have been received by the option holders had the option holders exercised all of their options as of that date.

The Company currently uses the Black-Scholes option pricing model to determine the fair value of its stock options. The valuations determined using this model are affected by assumptions regarding a number of complex and subjective variables including stock price, volatility, expected life of options, risk free interest rates, and expected dividends, if any. The weighted average grant date fair value of stock options granted was US\$0.60 and US\$2.14 for the years ended December 31, 2024 and 2023, respectively. The assumptions used to value stock option grants are as follows for the years ended December 31, 2024 and 2023:

Note N - Stockholders' equity continued

Stock option plan continued

	Decei	nber 31,
	2024	2023
Risk free rate	4.15%	4.15%
Expected life (years)	6.5	6.5
Assumed volatility	37.40%	39.32%
Expected dividends	4.27%	5.80%

The following table summarizes stock-based compensation expense for the year ended:

	December 31,			
	2024		2023	
Research and development	\$ 61,041	\$	57,711	
General and administrative	80,994		89,665	
Sales and marketing	49,851		32,868	
	\$ 191,886	\$	180,224	

As of December 31, 2024, there was approximately US\$226,183 of unrecognized compensation cost, related to unvested stock-based payments granted to our employees and Directors, which is expected to be recognized over a weighted average period of 1.5 years. Total unrecognized compensation cost will be adjusted for future changes in forfeitures and recognized over the remaining vesting periods of the stock grants.

Note O - Employee retirement plan

During 1999, the Company adopted a defined contribution plan, established under the guidelines of Section 401(k) of the Internal Revenue Code (IRC), which covers all employees. Employees are eligible to participate in the employee retirement plan (the "Plan") at the beginning of the first month following the date of hire. Employees may contribute up to the maximum allowed by the IRC of eligible pay on a pretax basis. The Company made a matching contribution of 50% of employee contributions up to 4% of eligible salary. Company-matched contributions vest at 25% after one year of service, 50% at the end of two years of service and 100% at the end of three years of service. For the years ended December 31, 2024 and 2023, the Company's matching contributions were US\$49,895 and US\$47,740, respectively.

In the UK, the Company operates a defined contribution pension scheme; the assets of the scheme are held separately from those of the Company in an independently administered fund. The employees and the Company both contribute 5% to the scheme and the pension cost charge made by the Company in the year amounted to £211,666 (2023: £6,179).

Note P - Business combinations

On December 21, 2023, the Company acquired 100% of the shares of Cartor Holdings Limited ("Cartor") in a cash and stock deal for a maximum consideration of £10.5 million. At completion, the Company paid £5.5 million in cash, issued 947,494 new shares of common stock of US\$0.01, at an issue price of £2.11 per share, and assumed £5.5 million in third party loans. An additional £3 million of shares will be to seller subject to certain contingent contract and milestone performance in the first 18 months post acquisition. The total consideration was approximately US\$13.4 million. During 2024, the Company released approximately GBP£1 million in contingent consideration for the Cartor purchase.

for the years ended December 31, 2024 and 2023

Note P - Business combinations continued

The purchase price allocation is as follows:

Estimates of fair value acquired	\$'000
Cash	\$ 376
Accounts receivable	2,672
Inventory	3,396
Fixed assets	9,244
Investments	96
Current liabilities	(2,480)
Debt	(5,628)
Brand name	1,151
Customer relationships	2,066
Deferred tax asset	(805)
Net asset fair value	10,088
Goodwill	3,310
Total consideration	\$ 13,398

Acquisition related costs charged to general and administrative expenses in 2023 were approximately US\$800,000.

Note Q - Segment reporting

In accordance with ASC 280, management has identified four operating segments. The first is the Authentication Systems Group, which captures the hardware, software and materials related to the authentication of banknotes, tax stamps and other high-value goods. The second segment is the Secure Transactions Group, which provides an Internal Control System (ICS) software offering to the lottery and gaming industries. ICS provides tools for fraud, money laundering and match fixing detection, as well as statistical analysis. The third segment is the Security Printing Group, which delivers conventional and hybrid postage stamps, tax stamps, vouchers, coupons, certificates and high-security documents. The fourth segment is the Banknote Cleaning Group, which captures the technology related to cleaning and disinfecting banknotes.

Information for each reportable segment as of December 31, 2024 and 2023 is as follows:

		Gross revenue	Income (loss) from operations	Depreciation and amortization	Capital expense	Segment assets
2024	Secure Transactions	\$ 1,955,299	\$ (40,156)	\$ 9,232	\$ 14,711	\$ 1,471,988
	Authentication					
	Systems	30,959,065	12,409,262	888,718	270,218	41,701,186
	Security Printing	16,276,971	(837,745)	2,243,422	460,328	17,406,234
	Banknote Cleaning	_	(52,375)	52,375	_	394,981
	Total	\$ 49,191,335	\$ 11,478,986	\$ 3,193,747	\$ 745,257	\$ 60,974,389
2023	Secure Transactions	\$ 1,670,492	\$ 80,376	\$ 31,766	\$ 10,270	\$ 1,975,342
	Authentication					
	Systems	18,471,645	7,429,659	920,839	140,538	37,571,623
	Security Printing	146,064	(308,326)	52,014	_	20,125,610
	Banknote Cleaning	_	(50,340)	50,340	_	423,884
	Total	\$ 20,288,201	\$ 7,151,369	\$ 1,054,959	\$ 150,808	\$ 60,096,459

Note R - Earnings per share

The calculation of basic earnings per share is based on the net income divided by the weighted average number of common shares outstanding. Diluted earnings per share is calculated by considering the dilutive impact of common stock equivalents under the treasury stock method as if they were converted into common stock as of the beginning of the period or as of the date of grant, if later. Excluded from the calculation of diluted earnings per common share for the years ended December 31, 2024 and 2023 were nil and 132,000 shares, respectively, related to stock options because their exercise prices would render them anti-dilutive. The following table shows the calculation of basic and diluted earnings per common share:

	December 31,		
	2024		2023
Numerator			
Net income	\$ 8,520,046	\$	6,047,921
Denominator			
Weighted average number of common shares outstanding	48,023,360		45,074,264
Effect of dilutive securities			
Stock options	935,229		3,687,690
Diluted weighted average number of common shares outstanding	48,958,589		48,761,954
Earnings per common share			
Basic	\$ 0.18	\$	0.13
Diluted	\$ 0.17	\$	0.12

Note S - Reclassifications

Certain amounts in the 2023 financial statements have been reclassified to conform to the 2024 presentation. There was no change in net income as a result of the reclassifications.

Note T - Subsequent events

The Company evaluated all events and transactions that occurred through April 2025 the date these financial statements were available to be issued.

On April, 2053, the Company declared a dividend of US\$0.116 per share to be paid on or around June 27, 2025 to shareholders of record as of June 13, 2025.

SHAREHOLDER AND CORPORATE INFORMATION

Registered office

Spectra Systems Corporation

40 Westminster Street, 2nd Floor Providence, RI 02903 United States of America +1 401 274 4700

Nominated advisor

Zeus Capital

24 Martin Lane London EC4R 0DR United Kingdom +44 (0) 207 220 1666

Broker

Zeus Capital

24 Martin Lane London EC4R 0DR United Kingdom +44 (0) 207 220 1666

Joint broker

Allenby Capital Limited

5 St. Helen's Place London EC3A 6AB United Kingdom +44 (0) 203 328 5665

Auditor and reporting accountants

Miller Wachman LLP

100 Cambridge Street, 13th Floor Boston, MA 02114 United States of America +1 617 338 6800

English law legal counsel

Covington & Burling LLP

265 Strand London WC2R 1BH United Kingdom +44 (0) 207 067 2000

US-based legal counsel

Greenberg Traurig, LLP

One International Place, Suite 2000 Boston, MA 02110 United States of America +1 617 310 6000

Registrar

Computershare Investor Services (Jersey) Limited

13 Castle Street St Helier Jersey JE1 1ES +44 (0) 870 703 0300



Produced by

designportfolio



Spectra Systems Corporation's commitment to environmental issues is reflected in this Annual Report, which has been printed on UPM Finesse Silk, an FSC® certified material. This document was printed by Opal X using its environmental print technology, which minimizes the impact of printing on the environment, with 99% of dry waste diverted from landfill. Both the printer and the paper mill are registered to ISO 14001.

SPECTRA SYSTEMS.

LEADING THE INDUSTRY IN INNOVATION, PERFORMANCE AND SUSTAINABILITY.

Spectra Systems' 20+ year track record of providing covert technology to central banks is unmatched. To date, its expertise in Level III authentication has been implemented by 20 central banks, including two in the G7.

Its knowledge of optical physics in incorporating taggants and high-speed reading of covert features enables Spectra to provide the highest level of banknote security worldwide.

Spectra Systems (SPSY.L) is listed on the London Stock Exchange.