

# BNY Mellon Emerging Markets Debt Local Currency Fund

#### INVESTMENT MANAGER



Insight are leaders in risk management, fixed income and multi-asset investment solutions.

The Fund transitioned investment manager on the 1st September 2021. Prior to this date it was managed by Mellon Investments Corporation, LLC.

### **GENERAL INFORMATION**

Total net assets	(million)	\$ 27.12
Performance Be	nchmark	JP Morgan GBI-EM Global
		Diversified TR
Lipper sector	Lipper Glo	bal Bond Emerging Markets
		Global LC
Fund type		ICVC
Fund domicile		Ireland

Fund manager	Team approach
Base currency	USD
Currencies available	EUR, USD, GBP
Fund launch	28 Apr 2006

### USD C (ACC.) SHARE CLASS DETAILS

Inception date	15 May 2006
Min. initial investment	\$ 5,000,000
Max. initial charge	5.00%
Annual mgmt charge	1.00%
ISIN	IE00B11YFN53
Registered for sale in: AT, BE, CH, CL, CC	O, DE, DK, ES, FI,
FR, GB, GG, IE, IL, IT, JE, LU, NL, NO, PE	E, PT, SE, SG, US,
	UY
Ongoing charge*	1.26%

Alt should be noted that the ongoing charge figure shown includes ongoing charges in respect of other open-ended investment funds but excludes ongoing charges from closed-ended funds held. The ongoing charges from closed-funds held were 0.00% as at 31 December 2023.

#### DEALING

09:00 to 17:00 each business day

Valuation point: 22:00 Dublin time

Costs incurred when purchasing, holding, converting or selling any investment, will impact returns. Costs may increase or decrease as a result of currency and exchange rate fluctuations. For more details please read the KIID document.

#### FUND RATINGS



Source & Copyright: Morningstar ratings © 2024 Morningstar. All Rights Reserved. Ratings are collected on the first business day of the month.

#### **DISTRIBUTION YIELD (AS AT 29 FEBRUARY** 2024) V: - I -

,	Share class	rielu
	USD C (Acc.)	-
	USD A (Acc.)	-
	Euro C (Acc.)	-
	Euro A (Acc.)	-
	Euro H (Acc.) (Hedged)	-
	Euro I (Acc.) (Hedged)	-
	USD W (Acc.)	-
1	GBP C (Acc.)	5.53%
	Distribution yield reflects the amounts that a fund may	/ he

expected to distribute over the forthcoming twelve months as a percentage of the fund's current price as at the date shown. Distribution yield is based on a snapshot of the portfolio as at the date shown. It does not include the impact of any initial charge and investors may be subject to tax on distributions.

#### **INVESTMENT OBJECTIVE**

To achieve a superior total return from a portfolio of bond and other debt instruments, including derivatives thereon, from emerging markets.

## PERFORMANCE BENCHMARK

The Fund will measure its performance against JP Morgan GBI-EM Global Diversified Index (the "Benchmark"). The Investment Manager will use the Benchmark to construct the investment universe. The Fund is actively managed and does not seek to replicate the full constituents of the Benchmark. The Investment Manager has limited discretion to invest outside the Benchmark subject to the investment objective and policies disclosed in the Prospectus. The majority of the Fund's holdings will be constituents of the Benchmark and as a result the Fund's currency and sector exposures, as well its maturity and credit quality profile, will be similar to the Benchmark. The investment strategy restricts the extent to which the portfolio holdings of the Fund may deviate from the Benchmark, and consequently the extent to which the Fund can outperform the Benchmark. The investment strategy provides similar volatility to the Benchmark over the medium to long term.

### PERFORMANCE DISCLOSURE

Past performance is not a guide to future performance. The value of investments can fall. Investors may not get back the amount invested. Income from investments may vary and is not guaranteed.

**5 YEAR CUMULATIVE PERFORMANCE (%)** 



# **PERFORMANCE SUMMARY (%)**

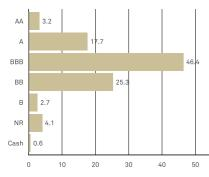
									Annual	ised		
	1M	3M	١	YTD	1YR	2	:	2YR	3YR		5YR	
USD C (Acc.)	-0.50	-3.07	-;	3.07	6.96	6	Ę	5.37	0.09		0.20	
USD A (Acc.)	-0.53	-3.19	-	3.19	6.43	3	4	4.85	-0.41	-	-0.29	
USD W (Acc.)	-0.47	-2.99	-:	2.99	7.34	÷	ť	5.74	0.44	. (	0.57	
Performance Benchmark	-0.03	-2.12	-	2.12	4.91	I	1	2.05	-1.60	)	0.13	
Sector	0.48	-1.09	-	1.09	6.86	6	2	2.29	-1.28	3	0.00	
Euro C (Acc.)	-0.31	-0.82	-	0.82	7.51		6	6.69	2.91		1.00	
Euro A (Acc.)	-0.36	-0.94	-	0.94	6.98		(	5.17	2.39		0.49	
Performance Benchmark	0.17	0.11	(	0.11 5.53		3	3	3.58	1.21		0.91	
Sector	0.67	1.13		1.13	7.39	9 3.75 1.5		1.53		0.75		
GBP C (Acc.)	-0.48	-2.11	-	2.11	4.55	5	7.49 3		3.07		0.83	
Performance Benchmark	0.11	-1.22	-	1.22	2.68	3	4.19 1.33			0.75		
Sector	0.59	-0.23	-	0.23	4.48	3	2	4.38 1.6			0.59	
No. of funds in sector	153	150		150	143			133	124		99	
Quartile USD C (Acc.)	-	-		-	2			1	1		2	
	2014	2015	2016	2017	2018	20	19	2020	2021	2022	2023	
Fund	-8.31	-16.24	8.01	15.32	-10.14	11	.12	0.54	-8.91	-9.10	15.90	
Performance Benchmark	-5.72	-14.92	9.94	15.21	-6.21	13	.47	2.69	-8.75	-11.69	12.70	
Sector	-5.41	-13.33	8.52	13.76	-8.23	10	.99	3.31	-7.70	-12.02	12.41	
ANNUAL PERFORMANCE TO LAST QUARTER END (%)												

From	Mar 2019	Mar 2020	Mar 2021	Mar 2022	Mar 2023
То	Mar 2020	Mar 2021	Mar 2022	Mar 2023	Mar 2024
Fund	-12.04	14.52	-9.70	3.82	6.96

Source: Lipper as at 31 March 2024. Fund performance USD C (Acc.) calculated as total return, based on net asset value, including charges, but excluding initial charge, income reinvested gross of tax, expressed in share class currency. The impact of the initial charge, which may be up to 5%, can be material on the performance of your investment. Performance figures including the initial charge are available upon request.

Returns may increase or decrease as a result of currency fluctuations.

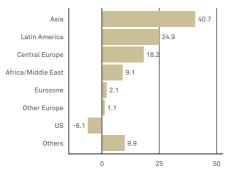
# **CREDIT QUALITY BREAKDOWN (%)**



# TOP 10 HOLDINGS (%)

	Fund
Brazil (govt Of) Nota Do Tesouro Nacional 10% 01jan2027	6.9
Mexico (govt Of) 8.5% 31may2029	5.5
South Africa (govt Of) 7% 28feb2031	4.0
South Africa (govt Of) 8% 31jan2030	4.0
Poland (govt Of) 7.5% 25jul2028 #0728	3.7
Mexico (govt Of) 7.75% 29may2031	3.2
Indonesia (govt Of) 6.125% 15may2028 Fr64	3.1
Colombia (govt Of) 7.75% 18sep2030 B	2.8
Mexico (govt Of) 8.5% 18nov2038	2.8
Malaysia (govt Of) 4.921% 06jul2048 #0518	2.8

# COUNTRY ALLOCATION (%)



# CONTRIBUTION TO DURATION (YEARS)

Mexico	0.8	0.5
Thailand	0.8	0.6
Malaysia	0.7	0.7
Colombia	0.5	0.2
Indonesia	0.5	0.6
South Africa	0.5	0.5
China	0.3	0.6
Czech Republic	0.3	0.3
Others	1.1	1.2

# FUND STATISTICS - 3 YEARS

Jensen Alpha	0.16
Beta	1.06
Correlation	0.97
Annualised Information Ratio	0.63
Annualised Sharpe Ratio	-0.23
Annualised Tracking Error	2.73
R <sup>2</sup>	0.95
Annualised Standard Deviation	11.47
Maximum Drawdown	-22.32
VaR Normal 95%	-5.46

# PORTFOLIO CHARACTERISTICS

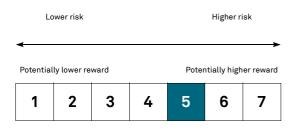
	Fund	Perf. B'mark
Yield (%)	7.75	6.57
Spread to Government (bp)	23.81	-12.44
Spread to Libor (bp)	73.78	17.67
Duration (years)	5.47	5.10
Spread duration (years)	0.08	0.00
Maturity (years)	7.97	7.22
Average Coupon (%)	6.92	5.18
Average rating (optimistic)	BBB+	BBB+
Average rating (pessimistic)	BBB	BBB+
Holdings	60	335
lssuer	19	21
Ticker	19	21
YTM	8.26	6.47
YTW	8.26	6.47
WAL	7.97	7.21
Current yield (%)	7.31	5.23

# **CURRENCY BREAKDOWN (%)**

	Fund	Perf. B'mark
ТНВ	10.6	9.8
MYR	10.2	10.0
BRL	10.1	10.0
IDR	10.0	10.0
MXN	9.3	10.0
ZAR	8.2	8.2
СZК	7.4	6.5
PLN	7.2	7.9
CNY	5.2	10.0
CNH	4.9	0.0
RON	4.6	4.3
СОР	4.4	4.8
CLP	4.2	1.7
Others	3.6	6.9

Source: BNY Mellon Investment Management EMEA Limited

# RISK AND REWARD PROFILE - USD C (ACC.)



We have calculated the risk and reward category using a method of calculation derived from EU rules. It is based on the rate at which the value of the Fund has moved up and down in the past (i.e. volatility) and is not a guide to the future risk and reward category of the Fund. The category shown is not a target or guarantee and may shift over time. Even the lowest category 1 does not mean a risk-free investment. Funds in category 5 have in the past shown moderately high volatility. With a fund of category 5, you have a moderately high risk of losing money but your chance for gains is also moderately high.

# SHARE CLASS TABLE

	ISIN	Sedol	WKN	Ongoing char	ge	ISIN	Sedol	WKN	Ongoing charge
USD A (Acc.)	IE00B11YFM47	B11YFM4	A0MNYY	1.76%	Euro I (Acc.) (Hedged)	IE00B2Q4XT97	B2Q4XT9	A0NG1H	1.26%
Euro C (Acc.)	IE00B11YFJ18	B11YFJ1	A0MUH6	1.26%	USD W (Acc.)	IE00B7RFHJ47	B7RFHJ4	A1KCJ2	0.91%
Euro A (Acc.)	IE00B11YFH93	B11YFH9	A0MNYX	1.76%	GBP C (Acc.)	IE00B2Q4XS80	B2Q4XS8	A0NG1G	1.26%
Euro H (Acc.) (Hedged)	IE00B2Q4XP59	B2Q4XP5	A0NG1D	1.76%					

Ongoing costs are taken from the latest EMT file, ongoing charge is taken from the latest KIID.

#### **IMPORTANT INFORMATION**

For Professional Clients only. This is a financial promotion and is not investment advice. For a full list of risks applicable to this fund, please refer to the Prospectus. Before subscribing, investors should read the most recent Prospectus and KIID for each fund in which they want to invest. Go to www.bnymellonim.com. The Prospectus and KIID are available in English and in an official language of the jurisdictions in which the Fund is registered for public sale. Portfolio holdings are subject to change, for information only and are not investment recommendations. Calls may be recorded. For more information visit our Privacy Policy www.bnymellonim.com. BNY Mellon is the corporate brand of The Bank of New York Mellon Corporation and its subsidiaries. These funds are sub-funds of BNY Mellon Global Funds, plc, an open-ended investment company with variable capital (ICVC), with segregated liability between sub-funds. Incorporated with limited liability under the laws of Ireland and authorised by the Central Bank of Ireland as a UCITS Fund. The Management Company is BNY Mellon Fund Management (Luxembourg) S.A. (BNY MFML), regulated by the Commission de Surveillance du Secteur Financier (CSSF). Registered address: 2-4 Rue Eugène Ruppert L-2453 Luxembourg. Information on investor rights including the complaints handling policy and investor redress mechanisms is available at www.bnymellonim.com. The Manager may terminate the arrangements made for the marketing of one or more sub-funds of BNYMGF in one or more EU Member States and shareholders will receive prior notification in this event. Issued in the **UK** by BNY Mellon Investment Management EMEA Limited, BNY Mellon Centre, 160 Queen Victoria Street, London EC4V 4LA. Registered in England No. 1118580. Authorised and regulated by the Financial Conduct Authority.

Issued on 10/04/2024