UCITS AND NON-UCITS DO NOT HAVE A GUARANTEED RETURN AND PREVIOUS RETURNS DO NOT GUARANTEE FUTURE ONES Don't take unnecessary risks. Read the prospectus and the Key Investor Information Document before investing

# Asset Management

CTET

## Pictet - China Index - I GBP

### **INVESTMENT OVERVIEW**

#### Objective

To achieve a performance comparable to the reference index. **Reference Index** 

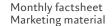
MSCI China (USD). The reference index measures the performance of large and mid-capitalisation companies of Mainland China. Used for tracking only. **Portfolio Assets** 

The Compartment invests in equities of companies that are included in the reference index, aiming at a full physical replication of the reference index. The portfolio of the Compartment may not exactly match the composition of the reference index.

Value of 100 GBP invested since 27.12.2013 (Net of fees\*)

## **Investment Process**

In passively managing the Compartment, the investment manager seeks to minimise the difference between returns of the portfolio and those of the reference index. The investment manager may invest in issuers with any environmental, social, and governance (ESG) profile. It methodically exercises voting rights and engages with selected issuers in order to positively influence ESG practices, SFDR product category Article 6.



Data as at 29.12.2023

#### At a glance

0	
NAV/share	GBP 87.43
Fund size	GBP 143 mio
Positions	764

#### Risk category SRRI<sup>1</sup>

Lower risk	Higher risk
1 2 3 4	5 <b>6</b> 7
General information	
Open to Retail Investors	Yes
Legal form	Sub-fund of a SICAV
Regulatory status	UCITS
Domicile	Luxembourg
Inception date	14.12.2012
Launch date	14.12.2012
Share class currency	GBP
Compartment currency	USD
Dividend	Accumulated
ISIN	LU0859479585
Bloomberg	PCHIGBP LX
Reference index	MSCI China (GBP)
Order deadline	T-1 CET 12:00
Billing date	Order date + 2
Settlement date (subscription)	T+2
NAV calculation	Daily
Min. investment horizon (year(s))	5
SFDR Classification	Article 6

#### **Effective Fees**

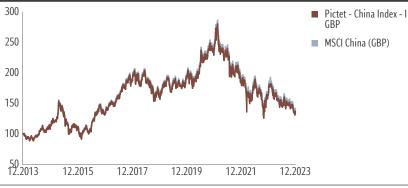
0.43%	
-	
0.25%	
2.00%	
5.00%	
1.00%	

Source: Pictet Asset Management

1. Please refer to additional information on page 3. 2. Fees in favor of the Distributor and not the Management Company. Actual rates may be less. You can find the actual amount you might pay out from your financial advisor or fund distributor.

## Management team

Samuel Gorgerat, David Billaux Pictet Asset Management SA



Current index: MSCI China (GBP) valid from 14.12.2012 Source: Pictet Asset Management \*Including actual ongoing charges and excluding subscription/redemption fees and taxes borne by the investor

## PERFORMANCE DISCLOSURES

The published performance represents past data. Past performance may not be a reliable guide to future performance. There is no guarantee that the same yields will be obtained in the future. The value and income of any of your

investments may fluctuate with market conditions and may lose some or all its value. The fund may be affected by changes in currency exchange rates, which can have an adverse effect on the value or income of the fund.

## PERFORMANCE

Annualised (%)

						1 YEAR	3 YEARS	5 YEARS	SINCE INC.
						-16.34	-16.78	-3.17	3.03
						-16.21	-16.51	-2.82	3.38
	YTD	1 MONTH	3 MONTHS	6 MONTHS	1 YEAR	2 YEARS	3 YEARS	5 YEARS	SINCE INC.
	-16.34	-3.04	-8.23	-6.39	-16.34	-26.80	-42.36	-14.86	38.84
	-16.21	-3.09	-8.29	-6.33	-16.21	-26.34	-41.81	-13.32	44.18
2023	2022	2021	2020	2019	2018	2017	2016	2015	2014
-16.34	-12.50	-21.25	24.92	18.23	-13.94	40.27	19.97	-2.62	14.16
-16.21	-12.09	-21.00	25.50	18.69	-13.83	40.73	20.35	-2.49	14.68
	-16.34	-16.34 -16.21 2023 2022 -16.34 -12.50	-16.34 -3.04 -16.21 -3.09 2023 2022 2021 -16.34 -12.50 -21.25	-16.34 -3.04 -8.23 -16.21 -3.09 -8.29 -16.24 -2021 2020 -16.34 -12.50 -21.25 24.92	-16.34   -3.04   -8.23   -6.39     -16.21   -3.09   -8.29   -6.33     2023   2022   2021   2020   2019     -16.34   -12.50   -21.25   24.92   18.23	-16.34   -3.04   -8.23   -6.39   -16.34     -16.21   -3.09   -8.29   -6.33   -16.21     2023   2022   2021   2020   2019   2018     -16.34   -12.50   -21.25   24.92   18.23   -13.94	YTD   1 MONTH   3 MONTHS   6 MONTHS   1 YEAR   2 YEARS     -16.34   -3.04   -8.23   -6.39   -16.34   -26.80     -16.21   -3.09   -8.29   -6.33   -16.21   -26.34     2023   2022   2021   2020   2019   2018   2017     -16.34   -12.50   -21.25   24.92   18.23   -13.94   40.27	YTD   1 MONTH   3 MONTHS   6 MONTHS   1 YEAR   2 YEARS   3 YEARS     -16.21   -16.21   -16.21   -16.21   -16.21   -16.21     -16.34   -3.04   -8.23   -6.39   -16.24   -26.80   -42.36     -16.21   -3.09   -8.29   -6.33   -16.21   -26.34   -41.81     2023   2022   2021   2020   2019   2018   2017   2016     -16.34   -12.50   -21.25   24.92   18.23   -13.94   40.27   19.97	YTD 1 MONTH 3 MONTHS 6 MONTHS 1 YEAR 2 YEARS 3 YEARS 5 YEARS   -16.34 -16.34 -3.04 -8.23 -6.39 -16.34 -26.80 -42.36 -14.86   -16.21 -3.09 -8.29 -6.33 -16.21 -26.34 -41.81 -13.32   2023 2022 2021 2020 2019 2018 2017 2016 2015   -16.34 -12.50 -21.25 24.92 18.23 -13.94 40.27 19.97 -2.62

Source: Pictet Asset Management

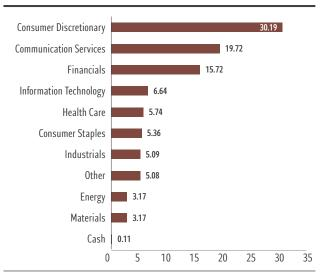
Past performance may not be a reliable guide to future performance. All forms of investment involve risk. The value of investments and the income derived from them is not guaranteed and it can fall as well as rise and you may not get back the original amount invested. Please refer to the Risk Considerations and to the prospectus for more information.

## PORTFOLIO BREAKDOWN

## Top 10 Holdings (% of asset)

Tencent Holdings Ltd	13.36
Alibaba Group Holding Ltd	8.40
Pdd Holdings Inc	4.64
China Construction Bank-H	3.05
Meituan-Class B	2.84
Netease Inc	1.86
Jd.Com Inc - Cl A	1.80
Baidu Inc-Class A	1.78
Ind & Comm Bk Of China-H	1.71
Xiaomi Corp-Class B	1.63

### Sector breakdown (% of asset)



Source: Pictet Asset Management

#### **Portfolio characteristics**

AS AT END OF DECEMBER 2023	
Alpha (OVER 3 YEARS)	-0.41
Beta (OVER 3 YEARS)	1.00
Annualised volatility (%) (OVER 3 YEARS)	27.60

Tracking error (%) (OVER 3 YEARS)	0.26
Correlation (OVER 3 YEARS)	1.00

Source: Pictet Asset Management

#### **RISK CONSIDERATIONS**

The Share Class is assigned to this risk category because of the price variations resulting from its currency and the nature of the Compartment's investments and strategy. The risk category shown is based on historical data and may not be a reliable indication for the future risk profile of the Share Class. It is not a target or a guarantee and may change over time. The lowest category does not mean a risk-free investment. The Compartment offers no capital guarantee or asset protection measures.

The Compartment may be exposed to the following risks which are not adequately captured by the synthetic risk indicator and may negatively impact its value:

 Operational risk: losses resulting from human errors, system failures, incorrect valuation and safekeeping of assets.

#### FINANCIAL GLOSSARY

#### Alpha

Alpha shows the percentage performance of a fund above or below that explained by its exposure to the broader market.

#### SFDR Classification Article 6

Investments that integrate ESG factors in their decision process in order to enhance their risk-return profile. Portfolios may invest in securities with high sustainability risks.

#### Beta

Beta shows the average extent a fund's return moves relative to the broader market. A fund with a beta above 1 moves on average more than the market and below 1 moves on average less than the market.

#### **Conversion fee**

Fee paid for the transfer of shares of one unit/share class to another unit/share class.

#### Correlation

Correlation shows how a fund's return moves in relation to the benchmark. Highly correlated investments tend to move up and down together while this is not true for investments with low correlation.

- **Counterparty risk:** losses occur when a counterparty does not honour its obligations related to contracts such as over-the-counter derivatives.
- Financial Derivatives risk: the leverage resulting from derivatives amplifies losses in certain market conditions.
- Liquidity risk: markets with low volumes result in difficulties valuing and/or trading some assets.
- Investments in emerging markets are generally more sensitive to risk events, such as changes in the economic, political, fiscal and legal environment, as well as fraud.
- Investments in Mainland China may be subject to capital restrictions and trading quotas (e.g. QFII and RQFII regimes). The Compartment may encounter difficulties or delays in enforcing its rights in the event of disputes.

## Standard deviation and annualised volatility

Annualised volatility is a risk indicator showing the extent of the price fluctuations of a security or fund unit compared to its average price over a given period. The higher the volatility, the greater the fluctuations.

#### Inception date

The inception date is the date taken into account for the start of performance calculation. It corresponds to the launch date.

#### Launch date

The launch date is the date when the sub-fund was activated in its current legal status.

#### NAV

An acronym of net asset value.

#### Order deadline

Deadline for remittance of orders to the transfer agent in Luxembourg as set out in the relevant annexes to the prospectus. You may be required to submit your orders to your financial advisor or fund distributor by an earlier cut-off time.

- Chinese "Stock Connect" trading programmes may be subject to additional risks related to ownership rights, clearing & settlement, trading quotas and operational issues.
- Sustainability risk: ESG related risk events or conditions could cause a material negative impact on the value of the investment if they were to occur.

Further information can be found in the prospectus.

#### Tracking error

Tracking error shows the standard deviation of the active returns (portfolio return minus benchmark return). It measures how close a fund return is to its benchmark return.

#### **Ongoing Costs**

The ongoing charges figure is based on expenses for the last 12 months. This figure may vary from year to year. It includes the management fees and other administrative or operating costs. It excludes performance fees and portfolio transaction costs, except in the case of an entry/exit charge paid by the Compartment when buying or selling units/shares in another collective investment undertaking. For funds created less than 12 months ago, future costs are estimated.

#### SRRI

The Synthetic Risk and Reward Indicator is a volatility gauge as defined by the European Securities and Markets Authority (ESMA) in its guidelines CESR/10-673.

#### **Management Company**

Pictet Asset Management (Europe) S.A. www.assetmanagement.pictet

#### Important information

For the purposes of this marketing material, "the Fund" means the sub-fund of the fund referred to at the top of page 1 and "the share" designates either "the unit" or "the share", depending on the legal form of the fund. The promoted fund concerns the acquisition of units or shares in a fund, and not in a given underlying asset such as building or shares of a company, as these are only the underlying assets owned by the fund. This marketing material is issued by the Fund Management Company, Pictet Asset Management (Europe) S.A., a company authorized and regulated by the Luxembourg regulator "Commission de Surveillance du Secteur Financier". It is neither directed to, nor intended for distribution or use by, any person or entity who is a citizen or resident of or located in any locality, state, country or jurisdiction where such distribution, publication, availability or use would be contrary to law or regulation. The information and data presented in this document are not to be considered as an offer or solicitation to buy, sell or subscribe to any securities or financial instruments or services. It cannot be used as a basis for subscription and does not form part of a contract. The latest version of the fund's prospectus, Pre-Contractual Disclosures (PCD) when applicable, Key Investor Information Document (KIID), annual and semi- annual reports must be read before investing. They are available free of charge in English on www.assetmanagement.pictet or in paper copy at Pictet Asset Management (Europe) S.A., 6B, rue du Fort Niedergruenewald, L-2226 Luxembourg, Grand Duchy of Luxembourg, or at the office of the Fund local agent, distributor or centralizing agent if any. The KIID is also available in the local language of each country where the compartment is registered. The prospectus, the PCT and the annual and semi-annual reports may also be available in other languages, please refer to the website for other available languages. Only the latest version of these documents may be relied upon as the basis for investment decisions. The summary of investors rights (in English and in the different languages of our website) is available here and at www.assetmanagement.pictet under the heading "Resources", at the bottom of the page. The list of countries where the Fund is registered can be obtained at all times from Pictet Asset Management (Europe) S.A., which may decide to terminate the arrangements made for the marketing of the Fund or compartments of the Fund in any given country. In Switzerland, the representative agent is Pictet Asset

Management S.A. and the paying agent is Banque Pictet & Cie S.A. Pictet Asset Management (Europe) S.A. has not taken any steps to ensure that the securities referred to in this document are suitable for any particular investor and this document is not to be relied upon in substitution for the exercise of independent judgment. Tax treatment depends on the individual circumstances of each investor and may be subject to change in the future. Before making any investment decision, investors are recommended to ascertain if this investment is suitable for them in light of their financial knowledge and experience, investment goals and financial situation, or to obtain specific advice from an industry professional. Top 10 holdings do not represent the full portfolio. There is no guarantee that these securities will be held in the future and you should not assume that investment in the securities listed was, or will be profitable. Any reference to a ranking, a rating or an award provides no guarantee for future performance results and is not constant over time. For hedged share classes, only the compartment's consolidation currency is hedged into the share class currency. Foreign exchange exposure, resulting from assets in the portfolio which are not denominated in the consolidation currency, can remain. NAVs relating to dates on which shares are not issued or redeemed ("non-trading NAVs") in your country may be published here. They can only be used for statistical performance measurements and calculations or commission calculations and cannot under any circumstances be used as a basis for subscription or redemption orders. Performance is shown based on the share class NAV per share (in the share class currency) with dividends reinvested (for distributing share classes), including actual ongoing charges, and excluding subscription/redemption fees and taxes borne by the investor. Inflation was not taken into account. As a subscription fee calculation example, if an investor invests EUR 1000 in a fund with a subscription fee of 5%, he will pay to his financial intermediary EUR 47.62 on his investment amount, resulting with a subscribed amount of EUR 952.38 in fund shares. In addition, potential account keeping costs (by your custodian) may reduce the performance.

The decision to invest in the promoted fund should take into account all the characteristics or objectives of the promoted fund as described in its prospectus, or in the information which is to be disclosed to investors.

Indices do not include fees or operating expenses and

you cannot invest in them.

Pictet Asset Management retains full discretion over the implementation of exclusion criteria and reserves the right to deviate from third-party information on a case-by-case basis. For more information, please refer to the Pictet Asset Management Responsible Investment Policy.

For passive strategies exclusions are implemented to the extent portfolio structure, weight deviations, volatility and performance are not materially affected.

The MSCI information may only be used for your internal use, may not be reproduced or redisseminated in any form and may not be used as a basis for or a component of any financial instruments or products or indices. None of the MSCI information is intended to constitute investment advice or a recommendation (o make (or refrain from making) any kind of investment decision and may not be relied on as such. Historical data and analysis should not be taken as an indication or guarantee of any future performance analysis, forecast or prediction. The MSCI information is provided on an "as is" basis and the user of this information assumes the entire risk of any use made of this information. MSCI, each of its affiliates and each other person involved in or related to compiling, computing or creating any MSCI information (collectively, the "MSCI Parties ") expressly disclaims all warranties (including, without limitation, any warranties of originality, accuracy, completeness, timeliness, non-infringement. merchantability and fitness for a particular purpose) with respect to this information. Without limiting any of the foregoing, in no event shall any MSCI Party have any liability for any direct, indirect, special, incidental, punitive, consequential (including, without limitation, fast profits) or any other damages. (www.msci.com). For Singapore: the investment which is the subject of this material is not authorised or recognised by the Monetary Authority of Singapore and is not allowed to be offered to the retail public. This material is not a prospectus as defined in the Securities and Futures Act. Accordingly statutory liability under that Act in relation to the content of prospectuses would not apply. You should consider carefully whether the investment is suitable for you. The sale of shares of the Fund may be restricted in certain jurisdictions. In particular shares may not be offered or sold, directly or indirectly in the United States or to U.S. Persons, as is more fully described in the Fund's Prospectus. Further details may be obtained from the Fund's distributor.

UK office: Pictet Asset Management Ltd, Moor House, Level 11 120 London Wall London EC2Y SET UNITED KINGDOM. Authorized and regulated by the Financial Conduct Authority. Registered in England N° 181966.

No part of this material may be copied or redistributed without Pictet Asset Management prior written consent. @2024 Pictet

UCITS AND NON-UCITS DO NOT HAVE A GUARANTEED RETURN AND PREVIOUS RETURNS DO NOT GUARANTEE FUTURE ONES Don't take unnecessary risks. Read the prospectus and the Key Investor Information Document before investing