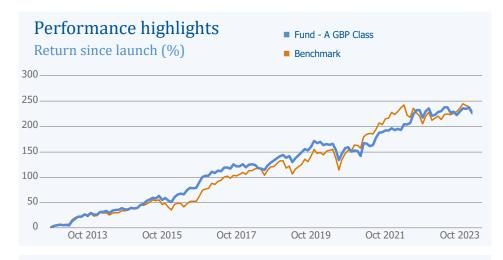
November 2023 Data as at 31 October 2023

JOHCM Global Opportunities Fund

Fund overview

- The Fund aims to generate long-term capital and income growth through active management of a concentrated portfolio of global listed equities
- A high conviction, benchmark-unconstrained stock picking fund
- The fund managers look for opportunities where the market is underestimating the value created by well-managed companies that reinvest wisely to create sustainable compounding returns
- SFDR classification: Article 8. Please <u>click here</u> for further details.
- Benchmark: MSCI AC World Index
- The use of the index does not limit the investment decisions of the fund manager therefore the shareholdings of the Fund may differ significantly from those of the index
- Please see the Prospectus/KIID/KID for further information. Please ensure you read and understand these documents before making an investment and wherever possible obtain professional advice



Return history

	1m	3m	1yr	3yr	5yr	10yr	SL	Annualised*
A GBP Class	-3.19	-2.92	1.01	34.86	36.93	148.64	225.97	10.98
Benchmark	-2.86	-4.56	4.01	27.96	51.13	153.35	229.03	11.07
Quartile**	3	1	3	1	2	1	1	-

Discrete 12 month performance to end of October

	10.23	10.22	10.21	10.20	10.19	10.18	10.17	10.16	10.15	10.14
A GBP Class	1.01	9.37	22.08	-8.11	10.50	6.08	6.60	31.26	15.39	6.03

Past performance is no guarantee of future performance.

The value of an investment and the income from it can fall as well as rise as a result of market and currency fluctuations and you may not get back the amount originally invested. For further information on risks please refer to the Fund's KIID/KID and/or the Prospectus. Investing in companies in emerging markets involves higher risk than investing in established economies or securities markets. Emerging Markets may have less stable legal and political systems, which could affect the safe-keeping or value of assets. The Fund's investment include shares in small-cap companies and these tend to be traded less frequently and in lower volumes than larger companies making them potentially less liquid and more volatile. The annual management charge is deducted from the capital of the Fund. This will increase the income from the Fund but may constrain or erode potential for capital growth.

NAV of Share Class A in GBP, net income reinvested, net of fees. The A GBP Class was launched on 29 June 2012. Performance of other share classes may vary and is available on request.

*Annualised since launch. **Refers to the fund's ranking in a peer group of funds made up from all funds classified as Global Equity by either the Investment Association (IA) or Lipper Global. Funds included may be domiciled in the UK, Ireland, or Luxembourg.

If there are any terms in this document that you don't understand, please consult our glossary, here. If the term is not there and/or you are still unsure, write to us at info@johcm.co.uk. In any event, we urge you to consult a professional financial adviser before making any investment. Share class: A GBP Class ISIN: IE00B89PQM59

Fund details

Fund size GBP 514.73m Strategy size GBP 4.30bn Launch date 29 June 2012 **Benchmark** MSCI AC World NR

(12pm adjusted)

No. of holdings Ireland **Domicile** Fund structure **UCITS**

Tax status UK reporting status GBP, EUR, USD **Denominations** Valuation point 12pm Dublin time

31-Dec XD date Pay date 28-Feb **SFDR** Article 8

Total strategy assets updated quarterly and shown as at 30 September 2023.

Fund managers



Senior Fund Manager Ben has managed the Fund since launch. He

Ben Leyland

joined JOHCM in 2006 and has 22 years of industry experience.



Robert Lancastle Senior Fund Manager

Robert has worked on the Fund since launch. He joined JOHCM in 2012 and has 15 years



of industry experience.

www.johcm.com Linked in



For retail clients Page 1 of 3

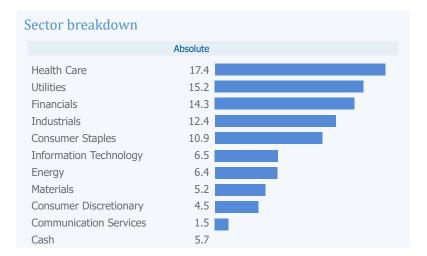


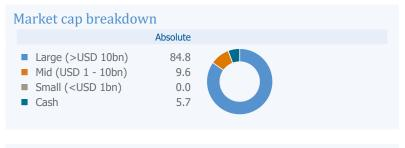
Portfolio analysis (%)

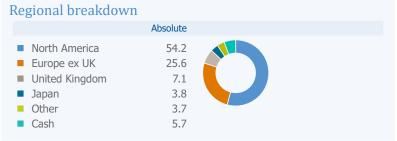
Top 20 holdings

	Absolute
Philip Morris International	4.2
Henry Schein	4.2
Sempra Energy	4.1
Exelon	4.0
GXO Logistics	4.0
Shell	4.0
CRH	3.9
Deutsche Börse	3.8
Sanofi	3.3
Thales	3.1
Thermo Fisher Scientific	3.1
Compass	3.1
CMS Energy	2.9
Couche-Tard	2.7
UnitedHealth	2.6
Cameco	2.4
Heineken	2.4
Komatsu	2.4
Infineon	2.2
Microsoft	2.2
Total	64.6

Data as at 31 October 2023







Fund awards & ratings







Ratings and awards are as at 30 September 2023. © 2023 Morningstar, Inc. All rights reserved. The information contained herein: (1) is proprietary to Morningstar; (2) may not be copied or distributed; and (3) is not warranted to be accurate, complete, or timely. Neither Morningstar nor its content providers are responsible for any damages or losses arising from any use of this information. Past performance is no guarantee of future results. For more detailed information about Morningstar's Medalist Rating, including its methodology, please see https://shareholders.morningstar.com/investor-relations/governance/Compliance--Disclosure/default.aspx

If there are any terms in this document that you don't understand, please consult our glossary, here. If the term is not there and/or you are still unsure, write to us at info@johcm.co.uk. In any event, we urge you to consult a professional financial adviser before making any investment.

Fact Sheet November 2023 Page 2 of 3

JOHCM Global Opportunities Fund



Share class details (Further details on additional share classes are available on request)

		ISIN	SEDOL	Bloomberg	WKN	Initial charge	Annual charge	Ongoing charge	Minimum investment*
A GBF	Class	IE00B89PQM59	B89PQM5	JOHGOSI	A1JZQJ	Up to 5%	0.75%	0.81%	£1,000
B GBP	Class	IE00B89JT176	B89JT17	JOHGOSR	A1JZQK	Up to 5%	1.50%	1.56%	£1,000

Performance fee: A performance fee of 15% is payable on the excess if the NAV outperforms the Index Adjusted NAV (as defined in the Fund supplement) on an annual basis. The calculation is performed daily. Any underperformance is carried forward. Ongoing Charge is as at 31 October 2023.

Important information

Issued and approved in the UK by J O Hambro Capital Management Limited ("JOHCML") which is authorised and regulated by the Financial Conduct Authority. Registered office: Level 3, 1 St James's Market, London SW1Y 4AH. Issued in the European Union by Perpetual Investment Services Europe Limited ("PISEL") which is authorised by the Central Bank of Ireland. Registered office: 24 Fitzwilliam Place, Dublin 2, Ireland D02 T296. References to "JOHCM" below are to either JOHCML or PISEL as the context requires.

This is a marketing communication. Please refer to the fund prospectus and to the KIID / KID before making any final investment decisions.

These documents are available in English at www.johcm.com, and available from PISEL, or (for UK investors) JOHCML, at the addresses set out above.

Information on the rights of investors can be found here

The distribution of this document in jurisdictions other than those referred to above may be restricted by law ("Restricted Jurisdictions"). Therefore this document is not intended for distribution in any Restricted Jurisdiction and should not be passed on or copied to any person in such a jurisdiction.

The registrations of the funds described in this document may be terminated by JOHCM at its discretion from time to time.

The investment promoted concerns the acquisition of shares in a fund and not the underlying assets.

Past performance is no guarantee of future performance. The value of an investment and the income from it can fall as well as rise as a result of market and currency fluctuations and you may not get back the amount originally invested.

Investing in companies in emerging markets involves higher risk than investing in established economies or securities markets. Emerging Markets may have less stable legal and political systems, which could affect the safe-keeping or value of assets.

Investments include shares in small cap companies and these tend to be traded less frequently and in lower volumes than larger companies making them potentially less liquid and more volatile.

The information contained herein including any expression of opinion is for information purposes only and is given on the understanding that it is not a recommendation.

The information in this document does not constitute, or form part of, any offer to sell or issue, or any solicitation of an offer to purchase or subscribe for any funds described in this document; nor shall this document, or any part of it, or the fact of its distribution form the basis of, or be relied on, in connection with any contract.

Telephone calls to and from JOHCML and PISEL may be recorded. Information on how personal data is handled can be found in the JOHCM Privacy Statement on its website: www.johcm.com.

 ${\tt J}$ O Hambro ${\tt R}$ and ${\tt JOHCMR}$ are registered trademarks of ${\tt JOHCML}.$

Sources: JOHCM/Lipper/MSCI Group (unless otherwise stated).

FE Alpha Manager. Ratings do not constitute investment advice offered by FE and should not be used as the sole basis for making any investment decision. All rights reserved. © 2023 FE.

Certain information contained herein (the "Information") is sourced from/copyright of MSCI Inc., MSCI ESG Research LLC, or their affiliates ("MSCI"), or information providers (together the "MSCI Parties") and may have been used to calculate scores, signals, or other indicators. The Information is for internal use only and may not be reproduced or disseminated in whole or part without prior written permission. The Information may not be used for, nor does it constitute, an offer to buy or sell, or a promotion or recommendation of, any security, financial instrument or product, trading strategy, or index, nor should it be taken as an indication or guarantee of any future performance. Some funds may be based on or linked to MSCI indexes, and MSCI may be compensated based on the fund's assets under management or other measures. MSCI has established an information barrier between index research and certain Information. None of the Information in and of itself can be used to determine which securities to buy or sell or when to buy or sell them. The Information is provided "as is" and the user assumes the entire risk of any use it may make or permit to be made of the Information. No MSCI Party warrants or guarantees the originality, accuracy and/ or completeness of the Information and each expressly disclaims all express or implied warranties. No MSCI Party shall have any liability for any errors or omissions in connection with any Information herein, or any liability for any direct, indirect, special, punitive, consequential or any other damages (including lost profits) even if notified of the possibility of such damages.

Contact details

Dealing & Investing

+353 1 434 5239

Fax

+353 1 553 9436

Email: JOH_Offshore_TAQueries@ntrs.con

If there are any terms in this document that you don't understand, please consult our glossary, here. If the term is not there and/or you are still unsure, write to us at info@johcm.co.uk. In any event, we urge you to consult a professional financial adviser before making any investment.

Fact Sheet November 2023 Page 3 of 3

^{*}Other currency equivalents apply.