## **ASI Corporate Bond Fund**

(From 7 August 2019 the fund name was amended from Aberdeen Corporate Bond Fund to ASI Corporate Bond Fund)

#### Class I Gross Accumulation GBP

# Aberdeen Standard Investments

**Key facts** 

## 31 May 2020

### Objective

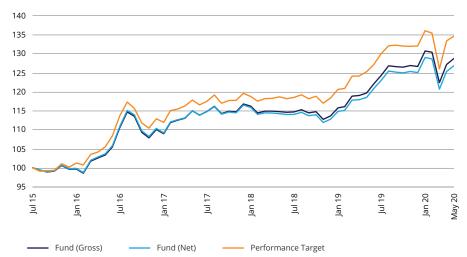
To generate income and some growth over the long term (5 years or more) by investing in Sterling denominated investment grade corporate bonds.

**Performance Target:** To achieve the return of the iBoxx Sterling Collateralized & Corporates Index plus 1% per annum (before charges). The Performance Target is the level of performance that the management team hopes to achieve for the fund. There is however no certainty or promise that they will achieve the Performance Target. The ACD believes this is an appropriate target for the fund based on the investment policy of the fund and the constituents of the index.

#### Portfolio securities

- The fund will invest at least 60% in Sterling denominated investment grade corporate bonds.
- The fund may also invest in bonds issued anywhere in the world by governments and corporations, such as sub-sovereigns, sub-investment grade, inflation-linked, convertible, asset backed and mortgage-backed bonds. The fund will employ techniques to reduce (hedge) risk related to currency movements on non-Sterling bonds.
- The fund may also invest in other funds (including those managed by Aberdeen Standard Investments), money-market instruments, and cash.

#### **Performance**



## Cumulative and annualised performance

	1 month	6 months	Year to date	1 year	3 years (p.a.)	5 years (p.a.)
Fund (Gross) (%)	1.25	1.47	1.68	7.61	3.84	4.86
Fund (Net) (%)	1.21	1.22	1.47	7.07	3.33	4.56
Performance target (%)	0.94	2.04	1.96	7.47	4.55	5.93

## Discrete annual returns - year to 31/5

	2020	2019	2018	2017	2016
Fund (Gross) (%)	7.61	4.27	-0.19	11.26	1.77
Fund (Net) (%)	7.07	3.75	-0.68	10.98	2.12
Performance target (%)	7.47	5.59	0.72	11.68	4.51

Performance Data: Share Class I Gross Acc. Source: Lipper. Basis: Total Return, NAV to NAV, UK Net/Gross Income Reinvested. "Fund (Net)" refers to the actual unit price performance of the shareclass shown; "Fund(Gross)" adds back charges such as the annual management charge to present performance on the same basis as the performance target / performance comparator / portfolio constraining benchmark.

These figures do not include the initial charge; if this is paid it will reduce performance from that shown.

Past performance is not a guide to future returns and future returns are not guaranteed.

Fund manager(s)	Sterling IG and Aggregate Team
Fund launch date	17 July 2015
Shareclass launch date	17 July 2015
Fund size	£1.2bn
Number of holdings	572
Performance target	iBoxx Sterling Collateralized & Corporates Index +1%
Performance comparator/ Portfolio constraining benchmark	iBoxx Sterling Collateralized & Corporates Index
Yield to maturity inc derivatives <sup>2</sup>	2.89%
Entry charge (up to) <sup>3</sup>	0.00%
Annual management charge	0.50%
Ongoing charge figure <sup>1</sup>	0.59%
Minimum initial investment	£1,000,000

OEIC

GBP

BWK26J0

12:00 (UK time)

GB00BWK26J03

**United Kingdom** 

ABCBIGA LN

## Risk and reward profile

Lower risk Higher risk Typically lower rewards Typically higher rewards

1 2 3 4 5 6 7

This indicator reflects the volatility of the fund's share price over the last five years. See Key Investor Information Document (KIID) for details.

## **Key risks**

Fund type

Bloomberg

Domicile

Sedol

ISIN

Valuation point Base currency

- (a) The value of investments and the income from them can fall and investors may get back less than the amount invested.
- (b) The fund invests in mortgage and asset-backed securities (which may include collateralised loan, debt or mortgage obligations (respectively CLOs, CDOs or CMOs)). These are subject to prepayment and extension risk and additional liquidity and default risk compared to other credit securities.
- (c) Convertible securities are investments that can be changed into another form upon certain triggers. As such, they can exhibit credit, equity and fixed interest risk. Contingent convertible securities (CoCos) are similar to convertible securities but have additional triggers which mean that they are more vulnerable to losses and volatile price movements and hence become less liquid

Investor Services 0345 113 69 66

www.aberdeenstandard.com

## Management process

- The management team use their discretion (active management) to identify bonds and derivatives
  after analysing company's prospects and creditworthiness alongside global economic and market
  conditions
- In seeking to achieve the performance target, the iBoxx Sterling Collateralized & Corporates Index is used as a reference point for portfolio construction and as a basis for setting risk constraints.
   The expected variation ('tracking error') between the returns of the fund and the index is not ordinarily expected to exceed 3.5%. Due the Funds risk constraints, the intention is that the Funds performance profile will not deviate significantly from the iBoxx Sterling Collateralized & Corporates Index over the longer term.
- Please Note: The Funds ability to buy and sell bonds and the associated costs can be affected during periods of market stress which could include periods where interest rates move sharply.

## Top ten issues (%)

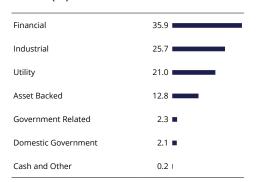
Barclays 2.375% 06/10/23	1.4
UK Treasury 4.5% 07/12/42 GBP	1.4
E.On Intl Finance 6.75% 27/01/39 EMTN GBP	1.3
SSE 3.875% Var Perp GBP	1.3
Digital Stout Hldgs 3.75% 17/10/30	1.2
Aviva 6.625% FRN 03/06/41 EMTN GBP	1.1
Natl Westminster Bank 7.125% Var Perp EMTN GBP	1.1
Electricite De France 5.5% 17/10/41 EMTN GBP	1.1
Kraft Heinz Foods 4.125% 01/07/27	1.1
Aviva 6.125% Var 14/11/36 GBP	1.1
Assets in top ten issues	12.2

## Country (%)

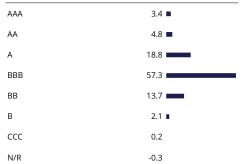
United Kingdom	63.3
United States	13.1
France	7.5
Germany	4.3 ■
Italy	1.9 ▮
Australia	1.9 ■
Spain	1.4 ▮
Belgium	1.2 I
Luxembourg	0.9 1
Cash and Other	4.6 ■

Source : Aberdeen Standard Investments 31/05/2020 Figures may not always sum to 100 due to rounding.

#### Sector (%)



## Credit rating (%)



- (d) The fund invests in securities which are subject to the risk that the issuer may default on interest or capital payments.
- (e) The use of derivatives carries the risk of reduced liquidity, substantial loss and increased volatility in adverse market conditions, such as a failure amongst market participants. The use of derivatives may result in the fund being leveraged (where market exposure and thus the potential for loss by the fund exceeds the amount it has invested) and in these market conditions the effect of leverage will be to magnify losses.
- (f) The fund invests in high yielding bonds which carry a greater risk of default than those with lower yields.
- (g) The fund price can go up or down daily for a variety of reasons including changes in interest rates, inflation expectations or the perceived credit quality of individual countries or securities.

## **Risk stats**

Beta <sup>^</sup>	0.97
Fund Volatility <sup>^</sup>	6.34
Index Volatility <sup>^</sup>	6.52
Information Ratio <sup>^</sup>	0.71
R-Squared <sup>^</sup>	0.99
Sharpe Ratio <sup>^</sup>	0.54
Tracking Error <sup>^</sup>	0.55
Course: Abordoon Standard Investmen	atc A Thronyon

Source : Aberdeen Standard Investments.  $\mbox{^{\ }}\mbox{^{\ }}\mbox{^{\$ 

## **Derivative** usage

- The fund will make routine use of derivatives to reduce risk, reduce cost and/ or generate extra income or growth consistent with the risk profile of the fund (often referred to as Efficient Portfolio Management).
- Derivatives include instruments used to manage expected changes in interest rates, inflation, currencies or creditworthiness of corporations or governments.

To help you understand this fund and for a full explanation of risks and the overall risk profile of this fund and the shareclasses within it, please refer to the Key Investor Information Documents and Prospectus which are available on our website www.aberdeenstandard.com The Prospectus also contains a glossary of key terms used in this document.

<sup>1</sup>The Ongoing Charge Figure (OCF), is the overall cost shown as a percentage of the value of the assets of the fund. It is made up of the Annual Management Charge (AMC) of 0.50% and other charges. It does not include any initial charges or the cost of buying and selling stocks for the fund. The Ongoing Charges figure can help you compare the annual operating expenses of different funds.

<sup>2</sup>Yield to Maturity as at 31/05/2020 is the yield that would be realised on a bond or other debt instrument if the security was held until the maturity date.
<sup>3</sup>These are the maximum charges that we might take out of your money before it is invested. In some cases, the charges may be less and you should speak to your financial advisor about this.

The funds Authorised Corporate Director is Aberdeen Standard Fund Managers Limited.

The fund is a sub-fund of Aberdeen Standard OEIC I, an authorised open-ended investment company (OEIC).

The information contained in this document should not be considered as an offer, solicitation or investment recommendation to deal in the shares of any securities or financial instruments. It is not intended for distribution or use by any person or entity who is a citizen or resident of or located in any jurisdiction where such distribution, publication or use would be prohibited.

Nothing herein constitutes investment, legal, tax or other advice and is not to be relied upon in making an investment or other decision. No recommendation is made, positive or otherwise, regarding individual securities mentioned. This is not an invitation to subscribe for shares in the fund and is by way of information only. Subscriptions will only be received and shares issued on the basis of the current Prospectus, relevant Key Investor Information Document (KIID) and Supplementary Information Document (SID) for the fund. These can be obtained free of charge from Aberdeen Standard Fund Managers Limited, PO Box 9029, Chelmsford, CM99 2WJ or available on www.aberdeenstandard.com.

Any data contained herein which is attributed to a third party ("Third Party Data") is the property of (a) third party supplier(s) (the "Owner") and is licensed for use by Standard Life Aberdeen\*. Third Party Data may not be copied or distributed. Third Party Data is provided "as is" and is not warranted to be accurate, complete or timely. To the extent permitted by applicable law, none of the Owner, Standard Life Aberdeen\* or any other third party (including any third party involved in providing and/or compiling Third Party Data) shall have any liability for Third Party Data or for any use made of Third Party Data. Neither the Owner nor any other third party sponsors, endorses or promotes the fund or product to which Third Party Data relates.

\* Standard Life Aberdeen means the relevant member of Standard Life Aberdeen group, being Standard Life Aberdeen plc together with its subsidiaries, subsidiary undertakings and associated companies (whether direct or indirect) from time to time.

United Kingdom (UK): Issued by Aberdeen Standard Fund Managers Limited, registered in England and Wales (740118) at Bow Bells House, 1 Bread Street, London, EC4M 9HH. Authorised and regulated by the Financial Conduct Authority in the UK.