AS AT 31 MARCH 2021

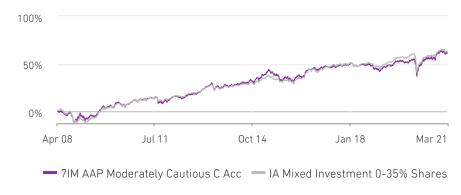
Investment objective

The fund aims to provide a return by way of income with some capital growth.

Investment strategy

The starting point for the Manager's investment process is identifying the best mix of asset classes to create a strategic asset allocation (SAA) customised for each 7IM risk profile. The SAA is then adapted to financial markets to enhance return and reduce volatility on a tactical basis using 7IM's tactical asset allocation process (TAA) making temporary and measured departures from the SAA. The fund's portfolio of assets is constructed predominantly with passive securities. By Asset Allocated Passive (AAP) we mean that we actively choose third party managers or securities for their own expertise in selecting particular assets, where their objective is to closely track a pre-determined index.

Fund performance



Key information

Fund manager 7IM - Investment Team 28 March 2008 Launch date Fund size f497 51m

Performance comparator IA Mixed Investment 0-35% benchmark Shares

0.00% Initial charge Yield 1.40%

Ex-dividend dates 01 June, 01 December **Distribution dates** 31 July, 31 January‡ **Authorised corporate** Seven Investment director Management LLP

Base currency Sterling

Domicile United Kingdom Regulatory structure **UK UCITS**

Dealing settlement Dealing frequency Daily

OCF (includes AMC)† 0.69% (incl. 0.50% AMC)

12:00 GMT

MiFID II classification Non-complex Lump sum investment From £1000

C Accumulation

ISIN GB00B2PB2168 **SEDOL** B2PB216

C Income

ISIN GB00B2PB2051 SEDOL B2PB205

Rolling performance to 31/03/2021	Last 6m (%)	1y (%)	3ys (%)	5ys (%) Since Launch (%)		
7IM AAP Moderately Cautious C Acc	4.07	13.15	9.72	17.99 61.47		
Performance comparator benchmark	3.30	12.09	10.77	21.62		63.23
Discrete performance	Q1 2020 - Q1 2021 (%)	Q1 2019 - Q1 2020 (%)	Q1 20 Q1 201	•	Q1 2017 - Q1 2018 (%)	Q1 2016 - Q1 2017 (%)
7IM AAP Moderately Cautious C Acc	13.15	-3.43	0.41	1	0.12	7.41
Performance comparator benchmark	12.09	-3.50	2.41	1	0.38	9.38

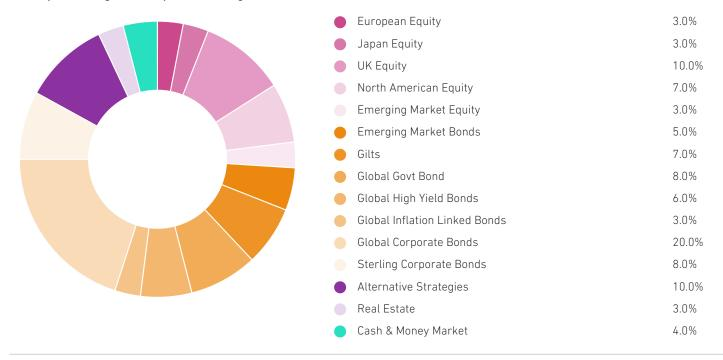
Past performance is not a reliable indicator of future results. 7IM funds are multi-asset and therefore the comparison with the IA Mixed Investment 0-35% Shares is offered as a guide only.

Source: FE fundinfo

AS AT 31 MARCH 2021

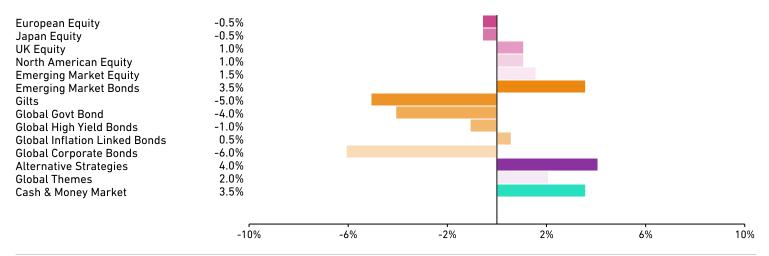
Strategic asset allocation

The chart below shows the long-term Strategic Asset Allocation (SAA) of the fund. The SAA forms the backbone of the fund and is reviewed annually. Percentages are subject to rounding.



Tactical asset allocation

The chart below shows the shorter-term asset allocations of the fund in relation to the SAA. Percentages are subject to rounding.



Fund ratings*

Defagto

Dynamic Planner











2.7





Defaqto Rating





AS AT 31 MARCH 2021

Top ten holdings	Holding weight (%)
HSBC Global Corporate Bond Fund	7.4
UBS GBP Corporate Bond Index Fund	6.3
Angel Oaks Multi-Strategy Income Fund	6.1
Invesco AT1 Capital Bond ETF	5.3
HSBC Global Government Bond Fund	4.1
UBS Asian High Yield Fund	3.6
Blackrock Global Property Securities	3.2
Blackrock Global Inflation-Linked Bond Fund	3.2
BNP Diversified Commodity Strategy	3.1
AQR Managed Futures Fund	3.1
Total	45.4
Source: 7IM	

Fund availability

The 7IM funds are available via the majority of the major wraps, platforms and life and pension wrappers. If you would like further information please call us on 020 7760 8777.

Important information

The specific details of the funds including investment policy, charges and the particular risks associated with the funds are explained in the Prospectus and Key Investor Information Documentation (KIIDs) – a link to these is available via the 7IM website (www.7im.co.uk).

- ‡ Please allow up to 10 working days after the Distribution Date for dividends to be processed and applied to individual client accounts.
- † Ongoing Charges Figure includes 7IM Annual Management Charge. Source: KIIDs 17/02/2021.
- *7IM's funds are mapped against a selection of third party risk profiling tools to assist advisers as part of suitability assessments for clients. Such tools are however only one aspect of an adviser's suitability process and other such as the clients' investment term / horizon and knowledge and experience should also be considered. The methodology of third party risk profiling tools is not endorsed by 7IM and individual fund risk profiling scores may not correspond precisely to the risk indicators in the 7IM fund literature.