BNY Mellon Asian Opportunities Fund

INVESTMENT MANAGER



Newton Investment Management: Newton aims to deliver outcomes for its clients across active equities

its clients across active equities, income, absolute return, multi-asset, thematic and sustainable strategies. Its capabilities are driven by its global investment research platform which

harnesses a breadth of both fundamental and quantitative research.

GENERAL INFORMATION

Total net assets (million)	£ 81.89
Historic yield (%)	0.00
Active Share (%)	79.07
Performance Benchmark FTSE	Asia Pacific ex Japan TR
IA Sector	Asia Pacific Ex Japan
Lipper sector Lipper Global	- Equity Asia Pac Ex Jap
Fund type	ICVC
Fund domicile	UK
Fund manager	Alex Khosla
Alternate	Liliana Castillo Dearth
Base currency	GBP
Currencies available	GBP, EUR
Fund launch	30 Nov 1990
Distribution dates	31 Oct

INSTITUTIONAL SHARES W (ACC.) SHARE

CLASS DETAILS

CLASS DE TAILS	
Inception date	04 Sep 2012
Min. initial investment	£ 500,000
Annual mgmt charge	0.75%
ISIN	GB00B8GJF672
Bloomberg	NEWORWA
Sedol	B8GJF67
Registered for sale in:	GB
Ongoing charge*	0.88%

*It should be noted that the ongoing charge figure shown includes ongoing charges in respect of other open-ended investment funds but excludes ongoing charges from closed-ended funds held. The ongoing charges from closed-ended funds held were 0.00% as at 31 December 2023.

For more details please read the KIID document.

DEALING

09:00 to 17:00 each business day Valuation point: 12:00 London time

FUND STATISTICS - 3 YEARS

Jensen Alpha	-0.45
Beta	0.84
Correlation	0.90
Annualised Information Ratio	-0.79
Annualised Sharpe Ratio	-0.64
Annualised Tracking Error	6.13
R ²	0.82
Annualised Standard Deviation	13.06
Maximum Drawdown	-27.65
VaR Normal 95%	-6.78

INVESTMENT OBJECTIVE

The Fund aims to achieve capital growth over the long term (5 years or more).

Effective 18th November 2022, the Fund name changed from BNY Mellon Oriental Fund to BNY Mellon Asian Opportunities Fund.

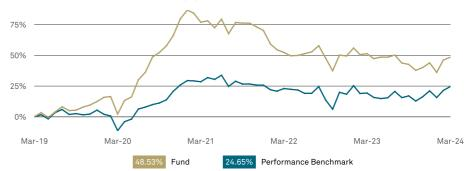
PERFORMANCE DISCLOSURE

Past performance is not a guide to future performance. The value of investments can fall. Investors may not get back the amount invested. Income from investments may vary and is not guaranteed.

PERFORMANCE BENCHMARK

The Fund will measure its performance against the FTSE Asia Pacific ex Japan TR Index as a comparator benchmark (the "Benchmark"). The Fund will use the Benchmark as an appropriate comparator because it includes a broad representation of the asset class, sectors and geographical areas in which the Fund predominantly invests. The Fund is actively managed, which means the Investment Manager has discretion over the selection of investments subject to the investment objective and policies disclosed in the Prospectus. While the Fund's holdings may include constituents of the Benchmark, the selection of investments and their weightings in the portfolio are not influenced by the Benchmark. The investment strategy does not restrict the extent to which the Investment Manager may deviate from the Benchmark.

5 YEAR CUMULATIVE PERFORMANCE (%)



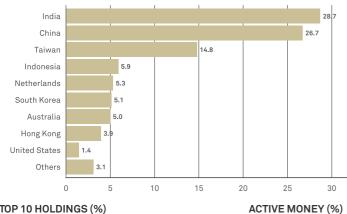
PERFORMANCE SUMMARY (%)

					Annualised		
	1M	3M	YTD	1YR	2YR	3YR	5YR
Institutional Shares W (Acc.)	1.64	3.23	3.23	-1.88	-1.26	-5.67	8.22
Performance Benchmark	2.64	2.95	2.95	4.47	0.67	-1.01	4.50
Sector	2.68	2.90	2.90	1.44	-0.50	-1.81	4.47
No. of funds in sector	106	106	106	105	104	98	89
Quartile Institutional Shares W (Accumulation)	4	2	2	3	3	3	1
	2019		2020	2021		2022	2023
Fund	22.29		59.90	-5.26		-12.17	-3.77
Performance Benchmark	14.48		19.42	-0.10		-5.88	2.29
Sector	15.68		19.43	1.92		-6.42	-0.14

From	Mar 2019	Mar 2020	Mar 2021	Mar 2022	Mar 2023
То	Mar 2020	Mar 2021	Mar 2022	Mar 2023	Mar 2024
Fund	2.19	73.19	-13.91	-0.65	-1.88

Source for all performance: Lipper as at 31 March 2024. Fund Performance for the Institutional Shares W (Accumulation) calculated as total return, including reinvested income net of UK tax and charges, based on net asset value. All figures are in GBP terms. The impact of an initial charge (currently not applied) can be material on the performance of your investment. Further information is available upon request.

GEOGRAPHICAL ALLOCATION (%)



Top overweight

Consumer Staples

Consumer Discretionary

Technology

Industrials

TOP 10 HOLDINGS (%)

	Fund
Taiwan Semiconductor Manufacturing Co., Ltd.	8.3
Tencent Holdings Ltd.	4.8
Tata Consultancy Services Limited	4.1
Samsung Electronics Co., Ltd.	4.1
ASML Holding NV	3.6
PT Bank Mandiri (Persero) Tbk	3.6
HDFC Bank Limited	3.4
Info Edge India Ltd.	3.3
AIA Group Limited	3.2
Shenzhen Inovance Technology Co., Ltd Class A	3.1

INDUSTRIAL ALLOCATION (%)

Fund

36.9

12.4

6.4

12.1

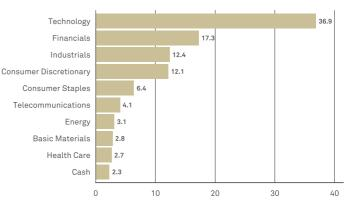
Perf. B'mark

22.6

9.3

4.5

12.0



ACTIVE MONEY (%)

Top underweight	Fund	Perf. B'mark
Financials	17.3	22.0
Basic Materials	2.8	6.6
Real Estate	0.0	3.5
Utilities	0.0	3.0
Telecommunications	4.1	6.6

Source: BNY Mellon Investment Management EMEA Limited

IMPORTANT INFORMATION

For Professional Clients only. This is a financial promotion and is not investment advice. For a full list of risks applicable to this fund, please refer to the Prospectus. Before subscribing, investors should read the most recent Prospectus and KIID for each fund in which they want to invest. Go to www.bnymellonim.com. The Prospectus and KIID are available in English and in an official language of the jurisdictions in which the Fund is registered for public sale. Portfolio holdings are subject to change, for information only and are not investment recommendations. Calls may be recorded. For more information visit our Privacy Policy at www.bnymellonim.com. BNY Mellon is the corporate brand of The Bank of New York Mellon Corporation and its subsidiaries. The Fund is a sub-fund of BNY Mellon Investment Funds, an open-ended investment company with variable capital (ICVC) with limited liability between sub-funds. Incorporated in England and Wales: registered number IC27. The Authorised Corporate Director (ACD) is BNY Mellon Fund Managers Limited (BNY MFM), incorporated in England and Wales: No. 1998251. Registered address: BNY Mellon Centre, 160 Queen Victoria Street, London EC4V 4LA. Authorised and regulated by the Financial Conduct Authority. Issued in the UK by BNY Mellon Investment Management EMEA Limited, BNY Mellon Centre, 160 Queen Victoria Street, London EC4V 4LA. Registered in England No. 1118580. Authorised and regulated by the Financial Conduct Authority.

Newton is a member of the IA.

MIS0015-300624

Issued on 11/04/2024