

SANTANDER MAX 70% SHARES PORTFOLIO SA FEBRUARY 2024



18/02/2015

FUND OVERVIEW

Fund Manager(s)	Robert McElvanney
Launch Date:	11 Dec 2008
Domicile	United Kingdom
Unit Type	Accumulation
AUM	£1,103.67m
IA Sector	IA Unclassified
Benchmark	

Target Benchmark (Composite): 30% Markit iBoxx Sterling Non-Gilts Index TR, 25% MSCI UK Index TR, 12% MSCI Europe Ex UK Index TR, 10% ICE BofA UK Gilts All Stocks Index TR, 10% MSCI USA Index TR, 6% MSCI Japan Index TR, 4% Sterling Overnight Index Average (SONIA), 3% MSCI AC Asia Pacific Ex Japan Index TR

The constituents of the Target Benchmark were updated with effect from 22 December 2021 and any performance after that date is shown against this updated Benchmark.

	0	
Currency		GBP
Number of holdings		288
ISIN		GR00BVDP.1781

FUND INFORMATION

Number of income payments per year (for Income share classes only)

	4
Pay Dates	28/02, 31/05, 31/08, 30/11
XD Dates	01/01, 01/04, 01/07, 01/10
ISA	Available and Eligible
Fund Management Company	Santander Asset Mgmt UK Ltd

SHARE CLASS INFORMATION

Ongoing Charges Figure (OCF)*	0.67%
Annual Management Charge (AMC)*	0.65%

Investors should refer to the most up to date Key Investor Information Document available on our website. The OCF is made up of the AMC and other operating costs.

Historic Yield

FUND MANAGER(S)

Robert McElvanney

Robert joined Santander Asset Management in 2016 as Head of Strategic Investment Solutions. He is a Fellow of the Institute and Faculty of Actuaries.

DEFINITIONS

Pay Date: This is the date on which the fund will reinvest income for eligible investors.

XD Date: This is the date after which new investors who buy shares in the fund will not be eligible to receive the next income reinvestment.

Historic Yield: The sum of income payments announced in the previous 12 months, divided by the fund price as at the date of the factsheet.

Investors may be subject to tax on income payments they receive.

FUND OBJECTIVE AND POLICY

The Fund's objective is to provide capital growth with the potential for income over 5+ years. It aims to outperform (after fees) the Target Benchmark (Target BM) over a rolling 3 year period. Average outperformance will typically not exceed 1% per year (not guaranteed). The Fund is actively managed by the Sub-Investment Manager (Sub-IM). It invests globally (up to 15% in non-developed markets) directly, or indirectly via index tracking funds (up to 10%) or derivatives: 30-70% in company shares/equity related securities; 20-70% in investment grade Sterling bonds, and up to 10% in cash. Bonds will be issued by companies, supranationals/ non-sovereigns, or the UK Government (can exceed 35%). The Fund regularly (at times extensively) uses derivatives for efficient portfolio management (inc. hedging), and exposure is managed by investing up to 100% in cash like and/or money market instruments. The Sub-IM aims to achieve the objectives with similar volatility and lower drawdown than the Target BM. It uses its systematic rules-based investment process to inform the Fund's efficient asset type exposure (represented by the Target BM). The Process uses 2 strategies. A Risk Parity Strategy (35% of Fund) aims to generate less volatile returns than the Target BM over 5+ years (without leverage or borrowing). A Momentum Strategy (65%) seeks exposure to bonds and shares with more favourable returns over specific periods compared to others in the Target BM. It considers consistency and stability of returns and favours assets with higher and more stable returns. The Sub-IM seeks to efficiently replicate the indices' performance via investment in significantly fewer constituents and in different weights than the indices. The Target BM has been selected as it includes the assets the Fund invests in.

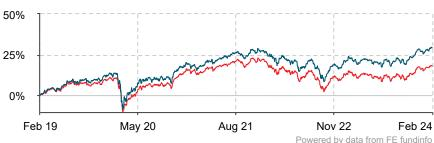
CUMULATIVE PERFORMANCE

	1M	3M	6M	YTD	1Y	3Y	5Y
Santander Max 70% Shares Portfolio SA	0.67%	4.23%	5.86%	0.29%	5.54%	4.70%	17.91%
Max 70% Shares Target Benchmark	1.18%	4.84%	7.04%	0.75%	7.29%	12.21%	29.38%

ANNUAL PERFORMANCE

	2023	2022	2021	2020	2019
Santander Max 70% Shares Portfolio SA	7.35%	-10.20%	6.80%	4.81%	13.42%
Max 70% Shares Target Benchmark	9.93%	-8.15%	8.11%	5.87%	15.45%

5 YEAR CUMULATIVE PERFORMANCE



Max 70% Shares Portfolio Max 70% Shares Target Benchmark

Share Class Launch Date

Calculations as at 29 Feb 2024 in GBP. For Benchmark updates, please refer to Fund Overview section.

Source of performance data: Santander Asset Management & FE fundinfo as at 29 Feb 2024, bid to bid with net income reinvested. Investors should refer to the relevant Key Investor Information Document for further performance data

Past performance is not a reliable indicator of future results. The value of investments and revenue from them can fall as well as rise and investors may not get back the amount originally invested. Please note that the value of any foreign investments may be affected by changes in currency exchange rates.

RISK AND REWARD PROFILE



Risk and Reward Indicator: The Risk and Reward Indicator table shown above demonstrates where the Fund ranks in terms of its potential risk and reward. The higher the rank the greater the potential reward but the greater the risk of losing money, and the lowest risk and reward indicator does not mean risk free. It is based on past data, may change over time and may not be a reliable indication of the future risk profile of the Fund. The value of your investment is not guaranteed and you may get back less than the original amount you invested. Investors should refer to the most up to date Key Investor Information Document available from our website.



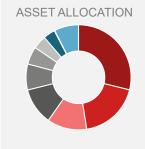
SANTANDER MAX 70% SHARES PORTFOLIO SA **FEBRUARY 2024**

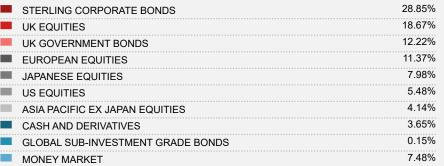


PORTFOLIO BREAKDOWN

8.14%	SHELL PLC EUR 0.07	1.73%
2.72%	HSBC HOLDINGS PLC USD 0.5	1.32%
2.10%	UK TSY 0.875% 22/10/29	1.21%
2.00%	UNILEVER PLC GBP 0.031111	1.09%
1.83%	UK TSY 0.375% 22/10/30	1.04%
	2.72% 2.10% 2.00% 1.83%	2.72% HSBC HOLDINGS PLC USD 0.5 2.10% UK TSY 0.875% 22/10/29 2.00% UNILEVER PLC GBP 0.031111

Negative weightings may result from the use of certain financial instruments, including derivatives. Derivatives used to gain or reduce market exposure are shown in the relevant asset class. Derivatives used for risk management (including duration management) are shown alongside cash.





SECTOR BREAKDOWN (%)		GEOGRAPHIC BREAKDOWN	
GOVERNMENT	21.05%	UNITED KINGDOM	48.25%
FINANCIALS	15.94%	UNITED STATES	10.17%
DIVERSIFIED FUNDS	8.14%	DIVERSIFIED FUNDS	8.14%
INDUSTRIALS	6.15%	FRANCE	4.93%
HEALTH CARE	6.04%	UNITED STATES OF AMERICA	4.46%
CONSUMER DISCRETIONARY	5.80%	CASH	3.65%
DERIVATIVES	5.57%	GERMANY	2.73%
CONSUMER STAPLES	5.40%	NETHERLANDS	2.48%
TECHNOLOGY	4.84%	SWITZERLAND	1.99%
OTHER	21.08%	OTHER	13.19%

UK Investor Important Information

For retail distribution

This document has been approved and issued by Santander Asset Management UK (SAM UK) in its capacity as the Authorised Fund Manager. SAM UK is authorised by the Financial Conduct Authority (FCA).

Conduct Authority (FCA).
This document is for information purposes only and does not constitute an offer or solicitation to buy or sell any securities or other financial instruments, or to provide investment advice or services. Opinions expressed within this document by Santander Asset Management, if any, are current opinions as of the date stated and do not constitute investment or any other advice; the views are subject to change and do not necessarily reflect the views of Santander Asset Management as a whole or any part thereof. While we try and take every care over the information in this document, we cannot accept any responsibility for mistakes and missing information that may be presented.

Subscriptions to a fund may only be made on the basis of the fund's current Prospectus and the non-UCITS Retail Scheme (NURS) Key Investor Information document (NURS KIIs) which can be obtained free of charge on request or at www.santanderassetmanagement.co.uk/retail-investor/our-solutions/fund-center, and the applicable terms and conditions.

Please refer to the 'Risk Factors' section of each fund's Prospectus for all risks applicable to investing in any fund and specifically this fund.

Please refer to the 'Risk Factors' section of each fund's Prospectus for all risks applicable to investing in any fund and specifically this fund.
Investors and potential investors should read and note the relevant risk warnings in the relevant fund Prospectuses and Non-UCITS Retail Scheme Key Investor Information document

Investors and potential investors should read and note the relevant risk warnings in the relevant fund Prospectuses and Non-UCÍTS Retail Scheme Key Investor Information document (NURS KIIs) before making any investment decisions. Santander Max 70% Shares Portfolio (the "Fund") is a sub-fund of Santander Managed OEIC, an open-ended investment company with variable capital incorporated in England and Wales under registered number IC000587 and authorised and regulated by the FCA with Product Reference Number 642320 as a non-UCITS (non-Undertakings for Collective Investment in Transferable Securities) retail scheme. The Fund has been developed by SAM UK and is not in any way connected to or sponsored, endorsed, sold or promoted by the London Stock Exchange Group plc and its group undertakings (collectively the "LSE Group"). FTSE Russell is a trading name of certain of the LSE Group companies. All rights in the FTSE All Share, FTSE World Europe Ex UK, FTSE Actuaries UK Conventional Gilts All Stocks Index, FTSE World USA, FTSE World Japan, FTSE All World Asia Pacific Ex Japan (the "Indices") vest in the relevant LSE Group company which own the Indices. FTSE® is a trade mark of the relevant LSE Group company and is used by any other LSE Group company under license. The Indices are calculated by or on behalf of FTSE International Limited or its affiliate, agent or partner. The LSE Group does not accept liability whatsoever to any person arising out of (a) the use of, reliance on or any error in the Indices or (b) investment in or operation of the Fund. The LSE Group makes no claim, prediction, warranty or representation either as to the results to be obtained from the Fund or the suitability of the Indices for the purpose to which it is being put by SAM UK.

All information is sourced, issued and approved by Santander Asset Management UK Limited (Company Registration No. SC106669). Registered in Scotland at 287 St Vincent Street, Glasgow G2 5NB, United Kingdom. Authorised and regulated by the Financial Conduct Authorit

Santander and the flame logo are registered trademarks www.santanderassetmanagement.co.uk