ALQUITY FUTURE WORLD FUND: FACTSHEET AS AT: NAV:

GBP I DECEMBER 2023 91.30





MONTHLY SUMMARY

Those NAV prices displayed with duplicated ISINs, in currencies other than the base currency of USD, are reflected only on an unofficial and indicative basis. The aforementioned NAVs are for guidance only and we can give no assurances of its accuracy. The official NAV for those ISINs is in USD.

- Emerging Markets delivered a positive return again in December
- Donald Tusk was appointed Prime Minister of Poland, which should unlock significant EU funding for the country
- S&P upgraded Brazil's long term credit rating to BB following the recent approval of significant tax reforms.

PERFORMANCE OVERVIEW

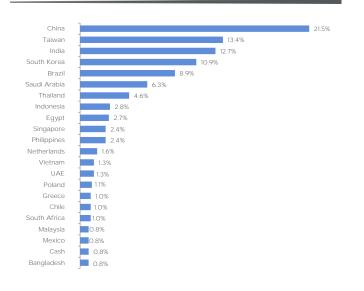
					2023
JAN		-3.3%	3.0%	-1.4%	3.2%
FEB		-3.4%	2.1%	-2.8%	-4.4%
MAR		-21.6%	-0.9%	-1.4%	O.4%
APR		8.0%	1.9%	-0.5%	-4.7%
MAY		4.9%	1.0%	-1.O%	-0.8%
JUN		6.4%	3.1%	-1.9%	1.8%
JUL		-0.4%	-7.0%	-1.5%	4.2%
AUG		0.0%	4.0%	3.6%	-3.7%
SEP		2.7%	-2.5%	-7.1%	-1.0%
OCT		2.7%	0.6%	-7.4%	-3.1%
NOV	-1.9%	6.5%	-1.6%	11.5%	4.4%
DEC	2.7%	4.6%	-1.8%	-0.6%	1.7%
ANNUAL	0.8%	3.2%	1.4%	-11.2%	-2.6%

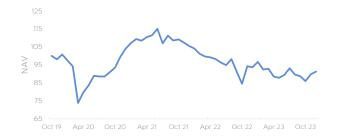




"Where the share class has not been running for 3 years, the volatility figure displayed is since the inception of the share class

GEOGRAPHIC ALLOCATION





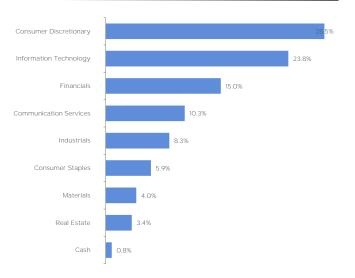
PERFORMANCE SUMMARY:					
1 Month:	1.7%	1 Year:	-2.6%		
3 Months:	2.9%	3 Years:	-8.3%		
6 Months:	2.1%	Inception:	-8.7%		
Year to Date:	-2.6%	Annualised:	-2.2%		

**Turnover as of 31st December 2023

18.2% **Average turnover of holdings (annualised) since the fund's inception

*For the purposes of reporting, the unrealised capital gains have been removed from the portfolio characteristics calculations, however remain part of the Net Asset Value calculation

SECTOR ALLOCATION



MONTHLY UPDATE

Emerging Markets delivered a positive return again in December, building on the strong gains of the previous month.

Donald Tusk was appointed Prime Minister of Poland, which should unlock significant EU funding for the country.

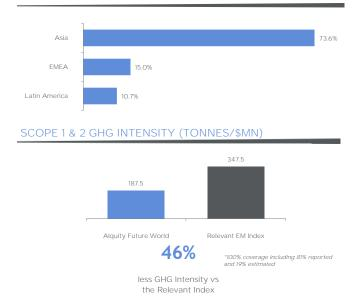
S&P upgraded Brazil's long term credit rating to BB following the recent approval of significant tax reforms.

During the month, we exited Uni-President in China (consumer staples) and locked in profits in APL Apollo in India (building materials). We established new positions in Fourlis (Greece, consumer discretionary) and Despegar (Latin America, online travel).

STOCK OF THE MONTH

Localiza is the largest car rental company in South America. They are present in more than 6 countries and have more than 580,000 cars in their fleet. Localiza has a sustainable competitive advantage primarily through scale effects – with a greater market share than the second and third largest Brazilian car rental companies combined. This scale enables them to buy vehicles at a significant discount. Favourable cyclical positioning is a further key part of our thesis, as we believe Localiza can re-accelerate their growth from an improved competitive position following the resolution of pandemic-related disruptions. We rate Localiza as an A rating for ESG, as the company demonstrates global best practises across all aspects of their Environmental and Social impact, as well as their Governance standards.

REGIONAL BREAKDOWN

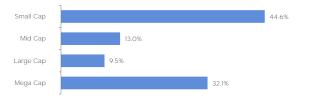


Source: Alquity, as of 31st December 2023

TOP 10 HOLDINGS

TSMC	9.4%
Tencent Holdings	5.8%
SK Hynix	3.7%
Edita Food Industries	2.7%
HDFC Bank	2.2%
Prince Pipes & Fittings	2.1%
Minor International	2.1%
Jahez International	2.0%
Naver Corp	2.0%
Lemon Tree Hotels	1.9%
TOTAL	33.9%
	Tencent Holdings SK Hynix Edita Food Industries HDFC Bank Prince Pipes & Fittings Minor International Jahez International Naver Corp Lemon Tree Hotels

CAPITALISATION



Small Cap (less than \$10bn), Mid Cap (\$10bn to \$25bn), Large Cap (\$25bn to \$50bn), Mega Cap (\$50bn and above)

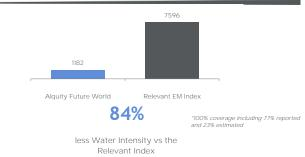
PERFORMANCE CONTRIBUTORS AND DETRACTORS

In December, the Alquity Future World Y class rose 2.3% in US Dollar terms (net) vs the 3.9% increase in the relevant EM index.

The Fund suffered from weak stock performance from Tencent in China, Saudi Arabia, Brazil and Korea. This represents a stark contrast to November, when we noted that these four areas were amongst the key drivers of that month's outperformance. In addition, our small cap holdings underperformed the rally in India.

However, the Fund benefited from gains in Egypt, Chile, Taiwan and in Thailand.

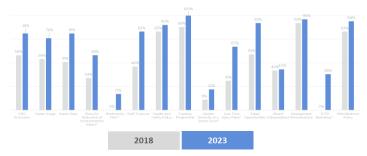
WATER INTENSITY (TONNES/\$MN)



ESG: KEY PROGRESS INDICATORS

For all portfolio holdings, we track a set of Key Progress Indicators "KPIs" that represent a general set of transparency and ESG standards we want all firms to meet over time. In each case, the assessment has a financial motivation and an associated positive potential impact in line with the principles of the UN Global Compact. The chart summarises the where we stand in relation to the KPIs for all the portfolio holdings. These KPIs support our engagement activity with our holdings. Please contact us or refer to our Responsible Investment brochure for full details.

Holdings meeting each KPI standard - % of companies ¹



¹Source: Alquity, as of 31st of December 2023. *KPIs launched in 2019. ** KPIs introduced in 2020

TRANSFORMING LIVES

We donate a proportion of our fees from the Alquity Future World Fund to charity partners in the region, reinforcing our belief that social progress should also lead to financial success.

\$345,472	DONATIONS GENERATED BY THE FUTURE WORLD FUND:
312	LIVES TRANSFORMED DIRECTLY:
125	LIVES TRANSFORMED INDIRECTLY:

Total Lives Transformed by Alquity



Source: Alquity Transforming Lives Foundation

For more information about the Alquity Transforming Lives Foundation please visit www.alquityfoundation.org

This document has been issued and approved by Alquity Investment Management Limited which is authorised and regulated by the Financial Conduct Authority. This document is a marketing communication and is intended solely for distribution to investment professionals as defined in Article 19 of the Financial Services and Markets Act 2000 (Financial Promotion Order) 2005. If you are an individual who would like more information about Alquity's Funds, please go to www.alquity.com.

The Alquity Africa Fund, the Alquity Asia Fund, the Alquity Future World Fund, the Alquity Indian Subcontinent Fund and the Alquity Global Impact Fund are all sub-funds of the Alquity SICAV ("the Fund") which is a UCITS Fund and is a recognised collective investment scheme for the purposes of the Financial Services and Markets Act 2000 of the United Kingdom (the "FSMA"). This does not mean the product is suitable for all investors and as the Fund Is Invested In emerging market equilities, investors may not get back the full amount invested.

This document has been provided for information purposes only and does not constitute an offer or solicitation to purchase or sell interests in the Fund. The information contained in this document shall not under any circumstances be construed as an offering of securities in any jurisdiction where such an offer or invitation is unlawful. The Fund is currently registered for sale in a limited number of countries and the Prospectus should be referred to before promoting a share class of a sub-fund as promotion of the Fund where II is not registered may constitute a criminal offence. The current prospectus and simplified prospectus are available free of charge from Alquity Investment Management Limited, 9 Kingsway, London, WC2B 6XF or by going to www.alquity.com.

SWISS INVESTORS:

The Prospectus, the Articles of Association, the KilDs, as well as the annual and semi annual report of the Fund is only available to Qualified Investors free of charge from Alquity Investment Management Limited. Funds other than the Luxembourg domiciled Alquity SICAV mentioned in this document may not be admitted for distribution in Switzerland.

This document is issued and distributed by Alquity Spouting Rock JV, LLC in Canada Only. Past performance is not necessarily indicative of future performance. There can be no assurance that any investment will achieve its objectives or avoid substantial losses.

FUND FACTS

Fund :	Alquity Future World Fur
Share Class :	I Class
Inception Date :	12/11/2019
Fund AUM :	US\$ 32.0m
Number of Holdings :	72
Fund Structure :	UCITS V SICAV
Domicile :	Luxembourg
Liquidity :	Daily
Fund Manager :	Mike Sell & Marnie Uy
Minimum Investment :	£5,000,000
Annual Management Fee :	0.65%
Performance Fee :	None
ISIN :	LU1049769646
SEDOL :	BK6YNG2
Bloomberg Ticker :	ALFWGBI

FUND OBJECTIVE

The Alquity Future World Fund is equity focused and targets attractive riskadjusted returns over the long-term by investing in public companies across the emerging and frontier markets. Our portfolio emphasises long-term themes, transparency and alignment of management. This is achieved by a fundamental process which incorporates both financial valuation and Environmental, Social and Governance analysis of material non-financial factors.

CONTACT US

Alquity Investment Management Limited 9 Kingsway, London, WC2B 6XF, UK Tel: +44 (0)207 5577 850

