**AS AT 30 SEPTEMBER 2021** 

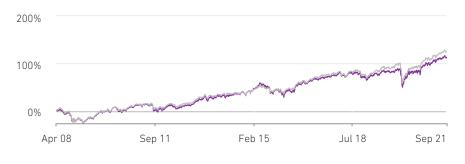
#### Investment objective

The fund aims to provide capital growth with some income.

#### Investment strategy

The starting point for the Manager's investment process is identifying the best mix of asset classes to create a strategic asset allocation (SAA) customised for each 7IM risk profile. The SAA is then adapted to financial markets to enhance return and reduce volatility on a tactical basis using 7IM's tactical asset allocation process (TAA) making temporary and measured departures from the SAA. The fund's portfolio of assets is constructed predominantly with passive securities. By Asset Allocated Passive (AAP) we mean that we actively choose third party managers or securities for their own expertise in selecting particular assets, where their objective is to closely track a pre-determined index.

### **Fund performance**



— 7IM AAP Moderately Adventurous C Acc ☐ IA Mixed Investment 40-85% Shares

## **Key information**

 Fund manager
 7IM – Investment Team

 Launch date
 28 March 2008

 Fund size
 £598.66m

Performance comparator IA Mixed Investment 40-85% benchmark Shares

 Initial charge
 0.00%

 Yield
 0.60%

Ex-dividend dates 01 June, 01 December

Distribution dates 31 July, 31 January‡

Authorised corporate director Seven Investment Management LLP

Base currency Sterling

Domicile United Kingdom

Regulatory structure UK UCITS

Dealing settlement 12:00 GMT

**Dealing frequency** Daily

**OCF (includes AMC)†** 0.65% (incl. 0.50% AMC)

MiFID II classification Non-complex

Lump sum investment From £1000

C Accumulation

 ISIN
 GB00B2PB2M73

 SEDOL
 B2PB2M7

C Income

 ISIN
 GB00B2PB2K59

 SEDOL
 B2PB2K5

Rolling performance to 30/09/2021	Last 6m (%)	1y (%)	3ys (%)	5ys (%)	Sinc	Since Launch (%) 112.48	
7IM AAP Moderately Adventurous C Acc	5.47	16.93	18.12	34.87			
Performance comparator benchmark	6.34	16.63	21.30	39.40		123.95	
Discrete performance	Q3 2020 - Q3 2021 (%)	Q3 2019 - Q3 2020 (%)	Q3 201 Q3 2019		Q3 2017 - Q3 2018 (%)	Q3 2016 - Q3 2017 (%)	
7IM AAP Moderately Adventurous C Acc	16.93	-1.61	2.68		4.75	9.01	
Performance comparator benchmark	16.63	-0.19	4.20		5.35	9.09	

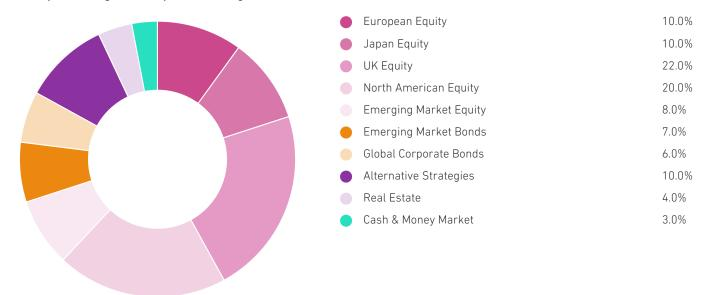
Past performance is not a reliable indicator of future results. 7IM funds are multi-asset and therefore the comparison with the IA Mixed Investment 40-85% Shares is offered as a guide only.

Source: FE fundinfo

**AS AT 30 SEPTEMBER 2021** 

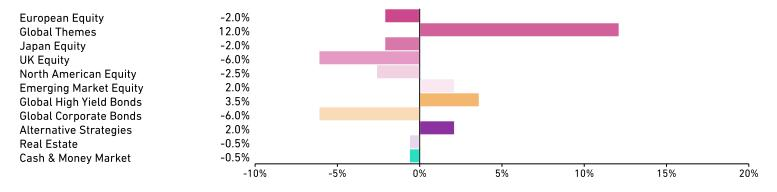
#### Strategic asset allocation

The chart below shows the long-term Strategic Asset Allocation (SAA) of the fund. The SAA forms the backbone of the fund and is reviewed annually. Percentages are subject to rounding.



### **Tactical asset allocation**

The chart below shows the shorter-term asset allocations of the fund in relation to the SAA. Percentages are subject to rounding.



#### Fund ratings\*

defaqto

#### Defaqto









**FinaMetrica** 

















**AS AT 30 SEPTEMBER 2021** 

Top ten holdings	Holding weight (%)
MSCI World Value Factor ETF	4.1
UBS Asian High Yield Fund	4.1
Berkshire Hathaway	4.0
Ninety One Global Environment Fund	4.0
iShares MSCI World Size Factor ETF	4.0
Invesco AT1 Capital Bond ETF	3.6
Blackrock Global Property Securities	3.5
Blackrock Global Event Driven Fund	3.1
BNP Diversified Commodity Strategy	3.0
GS US Equity Put Selling Strategy	2.6
Total	36.0
Source: 7IM	

# Fund availability

The 7IM funds are available via the majority of the major wraps, platforms and life and pension wrappers. If you would like further information please call us on 020 7760 8777.

#### Important information

The specific details of the funds including investment policy, charges and the particular risks associated with the funds are explained in the Prospectus and Key Investor Information Documentation (KIIDs) – a link to these is available via the 7IM website (www.7im.co.uk).

- ‡ Please allow up to 10 working days after the Distribution Date for dividends to be processed and applied to individual client accounts.
- † Ongoing Charges Figure includes 7IM Annual Management Charge. Source: KIIDs 10/08/2021.
- \*7IM's funds are mapped against a selection of third party risk profiling tools to assist advisers as part of suitability assessments for clients. Such tools are however only one aspect of an adviser's suitability process and other such as the clients' investment term / horizon and knowledge and experience should also be considered. The methodology of third party risk profiling tools is not endorsed by 7IM and individual fund risk profiling scores may not correspond precisely to the risk indicators in the 7IM fund literature.