

This factsheet is as at 28 March 2024 unless otherwise specified.

# Xtrackers MSCI Europe ESG Screened UCITS ETF 1C

# a sub fund of Xtrackers

- Direct investment in European Equities
- Provides diversified exposure to the European large and mid-cap Equities
- ESG screening methodology

Fund information	
ISIN	LU0322253732
Share class currency	USD
Fund Currency	USD
Fund launch date	17 January 2008
Domicile	Luxembourg
Portfolio Methodology	Direct Replication
Sub-Portfolio Manager	DWS Investments UK Ltd
Investment Manager	DWS Investment GmbH
Custodian	State Street Bank International GmbH, Luxembourg Branch
All-in fee <sup>1</sup>	0.12% p.a.
Income treatment	Capitalising
NAV per Share	USD 172.78
Total Fund Assets	USD 65.73 Million
Total Shares Outstanding	380,433.00
Reporting Fund	Yes
Annual security lending return <sup>2</sup>	0.0071%

Please see additional information / Glossary.
Based on annual revenue from securities lending divided by average fund AuM over the past year or since the fund started securities lending (if less than one year ago)

# Reference Index key features

The MSCI Europe Select ESG Screened Index aims to reflect the performance of the following market:

- Large and mid-cap companies from developed European markets
- Securities issued by entities failing to meet the following ESG standards, amongst others, are excluded: are associated with controversial weapons, are assigned an MSCI ESG Rating of 'CCC' or are unrated, derive certain revenues from tobacco, conventional weapons, nuclear weapons, civilian firearms, thermal coal, unconventional and/or arctic oil and gas extraction, and palm oil; and any issuer with an MSCI Controversies Score of 0
- Reduced greenhouse gas intensity relative to the parent index
- Reviewed on a quarterly basis

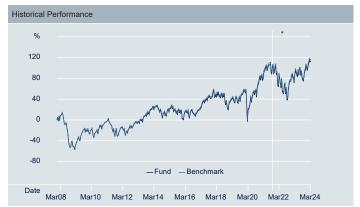
Additional information on the index, selection and weighting methodology is available at www.msci.com

- -The value of your investment may go down as well as up and past performance does not predict future returns. Investor capital may be at risk up to a total loss.
- The Fund is exposed to the currency markets which may be highly volatile. Large price swings can occur in such markets within very short periods and may result in your investment suffering a loss.
- The value of an investment in shares will depend on a number of factors including, but not limited to, market and economic conditions, sector, geographical region
- The Fund is exposed to market movements in a single country or region which may be adversely affected by political or economic developments, government action or natural events that do not affect a fund investing in broader markets.

Listing and trading information						
Exchange	Bloomberg Ticker	Reuters RIC	Trading Currency			
Xetra	XEUM GY	XEUM.DE	EUR			
London Stock Exchange	XEUM LN	XEUM.L	GBp			
Stuttgart Stock Exchange	XEUM GS	XEUM.SG	EUR			
Italian Stock Exchange	XEUM IM	XEUM.MI	EUR			

Cumulative performance figures								
	1 Month	3 Months	6 Months	1 Year	3 Years	Annualised Volatility		
Share Class	3.25%	4.83%	17.21%	14.74%	17.52%	22.65%		
Index	3.21%	4.79%	17.15%	14.47%	-	22.26%		
Tracking Difference	0.04%	0.04%	0.06%	0.27%	-	-		
Tracking Error	0.07%	0.05%	0.05%	0.06%	-	-		

Calendar year performance figures							
	2019	2020	2021	2022	2023	YTD	
Share Class	28.43%	13.51%	14.09%	-16.71%	21.39%	4.83%	
Index	-	-	-	-16.87%	21.14%	4.79%	
Tracking Difference	-	-	-	0.16%	0.26%	0.04%	
Tracking Error	-	-	-	0.06%	0.06%	0.05%	



Source: DWS Index Provider

\*Restructuring event(s): 20 October 2021 to date Index: MSCI Europe Select ESG Screened Index | Performance shown: ETF NAV (USD) vs index (USD).

17 January 2008 to 20 October 2021 Index: MSCI Total Return Net Europe Mid Cap Index | Performance shown: ETF NAV (USD) vs index (USD).

Index performance, Tracking Error and Tracking Difference calculations were reset on 20 October 2021.

Rolling performance figures											
	3/14 - 3/15	3/15 - 3/16	3/16 - 3/17	3/17 - 3/18	3/18 - 3/19	3/19 - 3/20	3/20 - 3/21	3/21 - 3/22	3/22 - 3/23	3/23 - 3/24	Since launch
Share Class	-4.69%	-1.83%	6.79%	18.77%	-6.94%	-16.12%	59.74%	1.30%	1.11%	14.74%	4.80%
Index	-	-	-	-	-	-	-	-	0.92%	14.47%	-
Tracking Difference	-	-	-	-	-	-	-	-	0.20%	0.27%	-
Tracking Error	-	-	-	-	-	-	-	-	0.06%	0.06%	-

Past performance does not predict future returns.



This factsheet is as at 28 March 2024 unless otherwise specified.

Top 10 ETF constituents					
Issuer	ISIN	Weight			
NOVO-NORDISK ORD	DK0062498333	4.14%			
ASML HOLDING ORD	NL0010273215	3.97%			
LVMH MOET HENNESSY LOUIS VUITT	FR0000121014	2.43%			
SHELL PLC ORD	GB00BP6MXD84	2.09%			
ASTRAZENECA ORD	GB0009895292	2.08%			
SAP SE ORD	DE0007164600	2.08%			
NOVARTIS ORD	CH0012005267	1.98%			
L OREAL S.A.	FR0000120321	1.87%			
ROCHE ORD	CH0012032048	1.78%			
SIEMENS ORD	DE0007236101	1.58%			
ETF Fundamentals					

12 73

14.54

386

Source:	DWS

ETF PE Ratio (Forward)

ETF PE Ratio (Trailing)

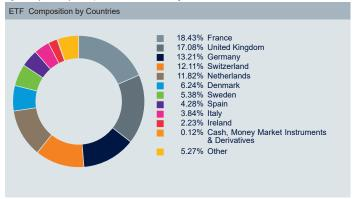
Number of Securities in the Fund

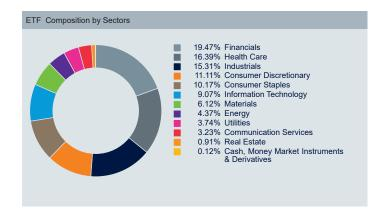
Index information	
Index Name	MSCI Europe Select ESG Screened Index
Index Provider	MSCI INC.
Bloomberg Symbol	NU737011
Index Type	Total Return Net
Index Base Currency	USD
Index Rebalance Frequency	Quarterly

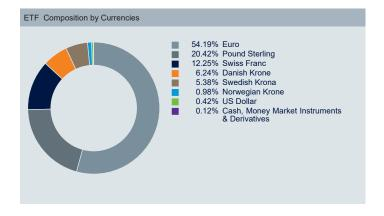
Source: Index Provider

# MSCI Europe ESG Screened UCITS ETF

Source: DWS Figures may not always add up to 100.00% due to rounding







### **Further information on Xtrackers**

DWS Investments UK Limited 21 Moorfields London EC2Y 9DB United Kingdom

Hotline: +44 (0)20 7547 1747 Website: www.Xtrackers.com E-Mail: Xtrackers@dws.com

## **Additional Information**

A Glossary of Terms is available at Xtrackers.com.

ETF performance is shown on NAV basis, net of fees and index replication costs. Index performance is calculated on a total return basis. On restructuring event dates, index values are re-based to match the index level of the previous index. Volatility is calculated since launch of the share class.

This document is intended for information purposes only and does not create any legally binding obligations on the part of DWS Group GmbH & Co. KGaA and/or its affiliates (DWS)

This document is intended for information purposes only and does not create any legally binding obligations on the part of DWS Group GmbH & Co. KGaA and/or its affiliates (DWS). This document has been prepared without consideration of the investment needs, objectives or financial circumstances of any investor. Without limitation, this document does not constitute an offer, an invitation to offer or a recommendation to enter into any transaction.

Before making an investment decision, investors need to consider, with or without the assistance of an investment adviser, whether the investments and strategies described or provided by DWS are appropriate in light of their particular investment needs, objectives and financial circumstances.

Information in this document has been obtained or derived from sources believed to be reliable and current. However, accuracy or completeness of the sources cannot be guaranteed.

This document is not directed to, or intended for distribution to or use by, any person or entity who is a citizen or resident of or located in any locality, state, country or other jurisdiction, including the United States, where such distribution, publication, availability or use would be contrary to law or regulation or which would subject DWS to any registration or licensing requirement within such jurisdiction. Persons into whose possession this document may come are required to inform themselves of, and to observe, such restrictions.

Xtrackers is an undertaking for collective investment in transferable securities (UCITS) in accordance with the applicable laws and regulations and set up as open-ended investment company with variable capital and segregated liability amongst its respective compartments.

Investors must buy and must usually sell shares in Xtrackers UCITS ETFs on a secondary market with the assistance of an intermediary (e.g. a stockbroker) and may incur fees for doing so. In addition, investors may pay more than the current net asset value when buying shares and may receive less than

Any investment decision in relation to a fund should be based solely on the latest version of the prospectus, the audited annual and, if more recent, un-audited semi-annual reports and the Key Investor Information Document (KIID), all of which are available in English upon request to DWS Investment S.A., 2, Boulevard Konrad Adenauer, L-1115 Luxembourg or on www.Xtrackers.com. A summary of investor rights is available at www.etf.dws.com under "About Us – How to Complain?".

PAST PERFORMANCE DOES NOT PREDICT FUTURE RETURNS.

© DWS Investments UK Limited, 2024. Authorised and regulated by the Financial Conduct Authority.

### **Index Disclaimer**

The funds or securities referred to herein are not sponsored, endorsed, or promoted by MSCI, and MSCI bears no liability with respect to any such funds or securities or any index on which such funds or securities are based. The Prospectus of Xtrackers MSCI Europe ESG Screened UCITS ETF contains a more detailed description of the limited relationship MSCI has with Xtrackers and any related funds.