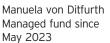


Summary of fund objective

The Fund aims to achieve long-term capital growth. The Fund intends to achieve its objective by investing primarily in a diversified portfolio of equities of large cap companies listed on recognised US stock exchanges, which also have their registered office in the US or are exercising their business activities predominantly in the US and which meet the Fund's environmental, social and governance (ESG) criteria with a particular focus on environmental issues. For the full objectives and investment policy please consult the current prospectus.

Key facts







Moritz Brand Managed fund since May 2023

Share class launch 21 August 2013

Original fund launch ¹ 28 June 2002

Legal status

Luxembourg SICAV with UCITS status

Share class currency USD

Share class type Accumulation

Fund size USD 30.18 mn

Reference Benchmark ² S&P 500 Index (Net Total Return)

Bloomberg code INVSTZE LX

ISIN code

Settlement date Trade Date + 3 Days

Morningstar Rating™ ★★★

Invesco Sustainable US Structured Equity Fund

Z-Acc Shares

29 February 2024

This marketing communication is directed at retail clients in the UK. Investors should read the legal documents prior to investing.

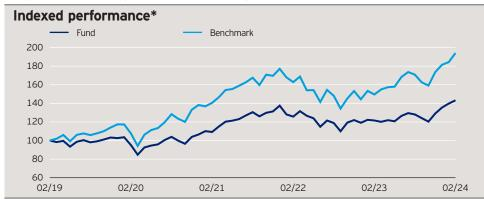
Investment risks

For complete information on risks, refer to the legal documents. The value of investments and any income will fluctuate (this may partly be the result of exchange rate fluctuations) and investors may not get back the full amount invested. The lack of common standards may result in different approaches to setting and achieving ESG objectives. In addition, the respect of the ESG criteria may cause the Fund to forego certain investment opportunities.

Fund Strategy

The fund applies a defensive multi factor stock selection approach while integrating Environmental, Social and Governance (ESG) considerations with a focus on environmental criteria. The fund incorporates key aspects of ESG, e.g. ESG integration, exclusions and a best-in-class approach. Furthermore, the investment team applies UN Global Compact screening and excludes controversial activities, i.e. weapons, nuclear power and tobacco. The portfolio invests in US companies with the intended factor characteristics: momentum, quality and value. At the same time, a low volatility focus targets a more stable portfolio profile.

Past performance does not predict future returns. Data points are as at month end.



in %	YTD	1 month	1 year	3 years	5 years
Fund	5.78	2.50	17.87	31.20	43.25
Benchmark	7.03	5.29	29.82	38.19	94.12
Quartile ranking	1	3	1	3	4
Absolute ranking	11/68	46/68	12/65	28/51	35/45

Calendar year per	formance*				
in %	2019	2020	2021	2022	2023
Fund	14.50	3.78	29.14	-13.40	13.74
Benchmark	30.70	17.75	28.16	-18.51	25.67

Standardis	ed rolling	j 12 n	nonth	pertorr	nance	*				
	02.14	02.15	02.16	02.17	02.18	02.19	02.20	02.21	02.22	02.23
in %	02.15	02.16	02.17	02.18	02.19	02.20	02.21	02.22	02.23	02.24
Fund	11.35	-8.11	20.44	10.30	1.71	-4.91	14.82	15.16	-3.34	17.87
Benchmark	14.80	-6.79	24.18	16.41	4.05	7.56	30.60	15.90	-8.16	29.82

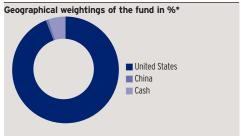
The performance data shown does not take account of the commissions and costs incurred on the issue and redemption of units. Returns may increase or decrease as a result of currency fluctuations. The investment concerns the acquisition of units in an actively managed fund and not in a given underlying asset.

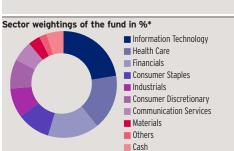
Invesco Sustainable US Structured Equity Fund

Z-Acc Shares

29 February 2024

				(total holdings: 132)
%	Top 10 overweight	+	Top 10 underweight	-
4.0	Cencora	1.4	Apple	3.8
2.4	Cardinal Health	1.4	Microsoft	3.2
2.2	Republic Services	1.4	Amazon	3.1
1.6	Dell Technologies 'C'	1.3	Nvidia	2.3
1.6	eBay	1.3	Berkshire Hathaway 'B'	1.7
1.5	Fiserv	1.2	Alphabet 'C'	1.6
1.5	TJX	1.2	Broadcom	1.3
1.5	Cisco Systems	1.1	Tesla	1.3
1.5	CME	1.1	Eli Lilly	1.3
1.5	Kimberly-Clark	1.1	JPMorgan Chase	1.3
	4.0 2.4 2.2 1.6 1.5 1.5 1.5	4.0 Cencora 2.4 Cardinal Health 2.2 Republic Services 1.6 Dell Technologies 'C' 1.6 eBay 1.5 Fiserv 1.5 TJX 1.5 Cisco Systems 1.5 CME	4.0 Cencora 1.4 2.4 Cardinal Health 1.4 2.2 Republic Services 1.4 1.6 Dell Technologies 'C' 1.3 1.6 eBay 1.3 1.5 Fiserv 1.2 1.5 TJX 1.2 1.5 Cisco Systems 1.1 1.5 CME 1.1	4.0 Cencora 1.4 Apple 2.4 Cardinal Health 1.4 Microsoft 2.2 Republic Services 1.4 Amazon 1.6 Dell Technologies 'C' 1.3 Nvidia 1.6 eBay 1.3 Berkshire Hathaway 'B' 1.5 Fiserv 1.2 Alphabet 'C' 1.5 TJX 1.2 Broadcom 1.5 Cisco Systems 1.1 Tesla 1.5 CME 1.1 Eli Lilly





NAV and fees	
Current NAV USD 22.16	
12 month price high USD 22.20 (26/02/2024)	
12 month price low USD 17.91 (15/03/2023)	
Minimum investment ³ USD 1,500	
Entry charge Up to 5.00%	
Annual management fee 0.5%	
Ongoing charges 4	

0.91%

Geographical weightings*	Sector weightings*
--------------------------	--------------------

in %	Fund	Bench mark	in %	Fund	Bench mark
United States	94.0	99.5	Information Technology	22.4	29.8
China	0.8	0.2	Health Care	16.8	12.5
Switzerland	0.0	0.3	Financials	15.5	13.0
Cash	5.2	0.0	Consumer Staples	10.1	6.0
			Industrials	8.9	8.7
			Consumer Discretionary	8.9	10.6
			Communication Services	6.2	8.9
			Materials	3.6	2.3
			Others	2.3	8.2
			Cash	5.2	0.0

Financial characteristics*

Average weighted market capitalisation	USD 397.81 bn
Median market capitalisation	USD 48 23 hn

Invesco Sustainable US Structured Equity Fund

Z-Acc Shares

29 February 2024

Important Information

¹The Original Fund Launch date relates to the previous fund named: Invesco US Structured Equity Fund, which was renamed to Invesco Sustainable US Structured Equity Fund on 14 October 2021.

²Previous Benchmark: S&P 500 (TR) up to 31 March 2020.

³The minimum investment amounts are: USD 1,500 / EUR 1,000 / GBP 1,000 / CHF 1,500 / SEK 10,000. Please contact us or refer to the most up to date Prospectus for details of minimum investment amounts in other currencies.

⁴The Ongoing Charges figure includes the annual management fee and other administrative or operating costs. It is a percentage of the value of your investment per year. This is an estimate based on actual costs over the last year. It excludes portfolio transaction costs except in the case of an entry or exit charge paid by the Fund when buying or selling shares/units in another fund.

This marketing communication is directed at retail clients in the UK. Investors should read the legal documents prior to investing. Data as at 29 February 2024, unless otherwise stated.

This is marketing material and not financial advice. It is not intended as a recommendation to buy or sell any particular asset class, security or strategy. Regulatory requirements that require impartiality of investment/investment strategy recommendations are therefore not applicable nor are any prohibitions to trade before publication. Views and opinions are based on current market conditions and are subject to change. For information on our funds and the relevant risks, refer to the Key Information Documents/Key Investor Information Documents (local languages) and Prospectus (English, French, German, Spanish, Italian), and the financial reports, available from www.invesco.eu. A summary of investor rights is available in English from www.invescomanagementcompany.lu. The management company may terminate marketing arrangements. Not all share classes of this fund may be available for public sale in all jurisdictions and not all share classes are the same nor do they necessarily suit every investor. If investors are unsure if this product is suitable for them, they should seek advice from a financial adviser. Any investment decision should take into account all the characteristics of the fund as described in the legal documents. For sustainability related aspects, please refer to: https://www.invescomanagementcompany.lu/lux-manco/literature.

© 2024 Morningstar. All rights reserved. The information contained herein: (1) is proprietary to Morningstar and/or its content providers; (2) may not be copied or distributed; and (3) is not warranted to be accurate, complete or timely. Neither Morningstar nor its content providers are responsible for any damages or losses arising from any use of this information.

Issued by Invesco Management S.A., President Building, 37A Avenue JF Kennedy, L-1855 Luxembourg, regulated by the Commission de Surveillance du Secteur Financier, Luxembourg.

ESG Supplement

29 February 2024

ESG Characteristics

The Invesco Sustainable US Structured Equity Fund (the fund) follows an ESG integrated multi-factor Low Volatility strategy. While strict ESG filters are applied, the investment team aims at earning factor premiums, using their proven multi-factor investment approach which considers Momentum, Quality and Value. The fund invests in US listed equities. The consideration of sustainability criteria is an integral part of every step of our investment process.

SFDR (see Glossary)

The fund complies with article 8 of SFDR (the EU's Sustainable Finance Disclosure Regulation) in that it promotes environmental or social characteristics, and in that the companies in which investments are made follow good governance practices. More information is available at

www.invescomanagementcompany.lu

Invesco's Commitment to ESG

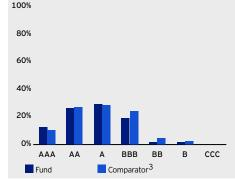
Invesco has an investment-led ESG approach. We provide a comprehensive range of ESG focused capabilities that enable clients to express their values through investing. We also integrate financially material ESG considerations across our investment platform, taking into account critical factors that help us deliver strong outcomes to clients.

ESG Characteristics ¹	Fund	Comparator ³
ESG Fund Rating (AAA-CCC)	Α	А
ESG Quality Score (0-10)	7.0	6.6
Environmental Pillar Score	6.3	6.2
Social Pillar Score	5.1	4.9
Governance Pillar Score	5.8	5.5
ESG % Coverage	94.2	99.9

Carbon Characteristics ²	Fund	Comparator ³
Financed Emissions Scope 1 + 2 (tCO ₂ e)	791.3	800.1
Financed Emissions Scope 1 + 2 + 3 (tCO ₂ e)	8,961.5	10,400.5
Relative Carbon Footprint (tCO ₂ e/USD M invested)	27.6	26.4
Wtd Avg Carbon Intensity (tCO ₂ e/USD M sales)	57.7	82.6
% Carbon Coverage (excluding cash)	94.6	100.0

MSCI ESG Rating Distribution¹

This shows the distribution of ESG ratings across the underlying funds from AAA (best) to CCC (worst).



ESG Trend Momentum¹

The percentage of holdings held by the Fund that have improved their ESG Rating, (positive), have no change (stable) or worsened (negative) since the previous rating.

Trend	Fund	Comparator ³
Positive	17.2%	14.4%
Stable	72.6%	68.9%
Negative	10.2%	16.4%
Unrated	-	0.1%

ESG Rating Distribution by Sector ^{1, 4}	AAA	AA	Α	BBB	ВВ	В	CCC	NR
Communication Services	-	0.9%	-	3.8%	-	1.6%	-	-
Consumer Discretionary	< 0.1%	0.3%	3.7%	1.8%	0.7%	0.6%	-	-
Consumer Staples	2.5%	3.3%	2.5%	1.5%	-	-	-	-
Energy	-	-	-	-	-	-	-	-
Financials	-	1.6%	5.2%	6.1%	-	-	-	-
Health Care	1.0%	7.5%	4.3%	1.1%	0.9%	-	-	-
Industrials	2.4%	1.0%	3.2%	1.2%	0.6%	-	-	-
Information Technology	6.5%	8.7%	7.2%	2.6%	-	-	-	-
Materials	0.7%	1.4%	0.5%	0.9%	-	-	-	-
Real Estate	-	2.1%	1.0%	0.2%	-	-	-	-
Utilities	-	-	1.0%	-	-	-	-	-
Other	-	-	1.3%	0.7%	-	-	-	0.5%

¹ ESG data is sourced from MSCI at the security level and ESG metrics are calculated by FE FundInfo, replicating the MSCI methodology, using the underlying holdings of the portfolio. For more details, please see MSCI's methodology www.msci.com

² Carbon Characteristics are calculated by Invesco using ISS classifications at the security level. Latest climate dataset available is as of 2022.

³ Comparator: We are comparing to S&P 500 Index (Net Total Return).

 $^{^{4}}$ The ESG rating distribution table does not include cash positions and therefore may not total 100%.

Climate-Based Exclusions ⁵	Fund
Thermal Coal Extraction	Yes
Thermal Coal Power Generation	Yes
Unconventional Oil and Gas	Yes
Oil and Gas (Conventional)	Yes
Chemicals of Concern	Yes
Nuclear Power	Yes

Non-Climate-Based Exclusions ⁵	Fund
Controversial Weapons	Yes
Tobacco	Yes
UN Global Compact Status	Non- Compliant
Nuclear weapons outside the Non-Proliferation Treaty	Yes
Recreational Cannabis	Yes
Military Contracting	Yes
Civilian Firearms	Yes
Adult Entertainment	No
Gambling	No
Alcohol	No

⁵ Exclusion Criteria

The exclusion criteria may vary depending on the activity from zero tolerance to exclusions based on % of revenue. For further details on the revenue threshold applied to specific exclusions please refer to the Sustainability-related disclosures on the website of the Management Company. www.invescomanagementcompany.lu

www.invescomanagement.company.iu

Exclusion criteria definitions are as follows:

Thermal Coal Extraction: The company extracts thermal coal.

Thermal Coal Power Generation: The company generates electricity from thermal coal.

Unconventional Oil and Gas: The company is involved in oil and gas exploration in the Arctic and/or extracts oil sands and/or is involved in shale energy exploration/production.

Oil and Gas (Conventional): The company is involved in oil and gas exploration and production.

Chemicals of Concern: The company produces chemicals which are banned by the three international conventions: UNEP Stockholm Convention, OSPAR Convention, the Montreal Protocol on Substances that Deplete the Ozone Layer.

Nuclear Power: The company generates power from nuclear sources or derives revenue from developing products or services that support the nuclear power industry.

Controversial Weapons: Companies that have been identified as having ties to controversial weapons, including cluster munitions, landmines, biological weapons, depleted uranium weapons, blinding laser weapons, incendiary weapons and/or not detectable fragments.

Tobacco: The company manufactures tobacco products and/or supplies tobacco-related products/services.

UN Global Compact Status: Companies that have been identified as "non-compliant" under the United Nations Global Compact by Sustainalytics.

Nuclear Weapons Outside the Non-Proliferation Treaty: The company is involved in the manufacture of nuclear weapons or their taylor made components AND these weapons are distributed to a country that is not a declared nuclear power under the Treaty on the Non-Proliferation of Nuclear Weapons.

Recreational Cannabis: The company is involved in or has ties to revenue from recreational cannabis.

Military Contracting: The company derives revenue from the manufacturing of weapons / weapon components or from providing tailor-made products or services to the army or the defense industry.

Civilian Firearms: The company derives revenue from the manufacturing of small arms designed and marketed for the civilian market. This includes the manufacturing and retail of civilian firearms.

Adult Entertainment: The company derives revenue from adult entertainment. This includes sex shops, producers of adult movies, cinemas that show adult movies, adult entertainment magazines, and the broadcasting of adult entertainment

Gambling: The company derives revenue from gambling. This includes companies that own casinos, offer bookmaking or online gambling, or manufacture gambling products (e.g. slot machines), etc.

Alcohol: The company derives revenue from alcoholic beverages. This includes producers as well as distributors or owners of retail stores that sell alcoholic beverages.

Responsible Investment Approach definitions are as follows:

ESG Integration: The process of including ESG factors in the fundamental financial analysis of companies and investments.

Negative Screen / Positive Allocation: A process that either excludes a portion of the investment universe that score badly on ESG criteria, focuses upon companies engaged in positive activities for the community or natural world, such as recycling, education or public transport or a combination of both

Sustainable Investments: An investment in an economic activity that meets the definition of a Sustainable Investment per Article 2 (17) of the SFDR.

Impact Fund: Funds managed with the intention of generating positive, measurable social and environmental impacts, where impact has priority over financial performance.

Engagement: The process of communicating with representatives of a company as a shareholder with the aim of improving their behaviour and policies.

Voting (Equities only): Also known as Proxy Voting, it is a form of voting whereby the fund manager casts votes on behalf of their mutual fund shareholders on a variety of issues, that may include the election of board members, merger or acquisition approvals, or approving a stock compensation plan.

Glossary

ESG Characteristics: Environmental, social, and governance (ESG) information is a critical part of corporate and investment strategy and embedding material sustainability considerations into corporate and investment decisions is integral to long-term success from both financial and sustainability perspectives.

MSCI ESG Fund Rating: The Fund's ESG rating is designed to assess the resilience of the fund's aggregate holdings to long-term, financially relevant ESG risks and should facilitate the ability to rank or screen mutual funds and ETFs on a AAA to CCC ratings scale. This rating aims to provide fund level transparency and measures the ESG characteristics of the total portfolio. It is calculated as a direct mapping of MSCI ESG Quality Scores to letter rating categories. ESG Leaders are holdings with an ESG rating of AAA or AA (best in class), and ESG Laggards are holdings with an ESG rating of B or CCC.

MSCI ESG Quality Score: Calculated as the weighted average of the underlying holding's ESG scores, excluding any underlying holding where this information is not available. It is provided on a 0-10 scale, with 0 and 10 being the respective lowest and highest possible scores. MSCI scores underlying holdings according to their exposure to and management of key ESG issues, which are divided into three pillars: environmental, social and governance.

- Environmental Pillar Score: Provides an assessment of environmental factors including emissions, carbon footprint, fossil fuel usage and sustainable opportunities.
- Social Pillar Score: Relates to the operating environment of an underlying holding, including labour management, product liabilities, and health and safety.
- Governance Pillar Score: Provides an assessment of risk and management practices related to Corporate Governance and Corporate Behaviour.

ESG % Coverage: The percentage of the fund and comparator where MSCI ESG Research data is available.

Financed Emissions: Measure the greenhouse gas emissions associated with the investment. This figure represents the absolute overall exposure of the fund and is dependent on AUM, hence an increase in the AUM will cause the finance emissions to increase and vice versa. The fund AUM is used to calculate the Comparator's financed emissions which will also increase or decrease depending on the AUM size.

Scope 1: Covers direct emissions from owned or controlled sources.

Scope 2: Covers indirect emissions from the generation of purchased electricity, steam, heating and cooling consumed by the reporting company.

Scope 3: Includes all other indirect emissions that occur in a company's value chain.

Relative Carbon Footprint: The measure of the impact of activities on the amount of greenhouse gases produced, such as burning fossil fuels. Measured as Scope 1+ 2 Emissions per USD 1M invested.

Wtd Avg (Weighted Average) Carbon Intensity: The underlying holdings exposure to carbon intensive holdings, calculated as the weighted average of the constituent's intensity metrics: Scope 1 + 2 emissions per USD 1M revenue for corporates and total country carbon emissions per USD 1M GDP for government bonds.

% Carbon Coverage (excluding cash): This represents the % weighting of the Fund/Benchmark for which carbon data is available.

References to Regulations

SFDR: Part of the EU's Sustainable Finance Action Plan, the Sustainable Finance Disclosure Regulation aims to promote transparency on sustainability by ensuring that participants in the financial services sector provide consistent information to clients in relation to the sustainability of the products and services they provide.

Important ESG Information

The above information is for illustrative purposes only. Providing this information is not indicative of how or whether ESG factors will be integrated into a fund. Unless otherwise stated in the legal offering documents, the ESG information provided in this document does not change a fund's investment objective or policy or constrain the fund's investable universe. The rating may vary from one rating agency to another. The rating may change over time and is not a guarantee of future performance of the fund.

Certain information © 2024 MSCI ESG Research LLC. Reproduced by permission, no further distribution. This report contains certain information (the "Information") sourced from MSCI ESG Research LLC, or its affiliates or information providers (the "ESG Parties"). The information may only be used for your internal use, may not be reproduced or redisseminated in any form and may not be used as a basis for or a component of any financial instruments or products or indices. Although they obtain information from sources they consider reliable, none of the ESG Parties warrants or guarantees the originality, accuracy and/or completeness, of any data herein and expressly disclaim all express or implied warranties, including those of merchantability and fitness for a particular purpose. None of the MSCI information is intended to constitute investment advice or a recommendation to make (or refrain from making) any kind of investment decision and may not be relied on as such, nor should it be taken as an indication or guarantee of any future performance, analysis, forecast or prediction. None of the ESG Parties shall have any liability for any errors or omissions in connection with any data herein, or any liability for any direct, indirect, special, punitive, consequential or any other damages (including lost profits) even if notified of the possibility of such damages.

The data as represented has in the main been sourced from MSCI and ISS for respective categories. It should be noted that the ratings represented here may not be representative of the rating applied by the investment team as they use their own proprietary rating methodologies to assess the ESG credentials of each issuer. In addition, there are certain asset classes where data coverage per provider is not uniform and does not cover every single issuer. To the extent that MSCI/ISS does not cover a security in the fund, this does not represent that the security is not covered and rated by the investment team. Any holding held by the fund is rated by each investment team using their proprietary rating methodology sourcing information from external sources and unique insight that the teams have into the individual issuers.

