

# International Inflation Linked Bond Fund

June 2023

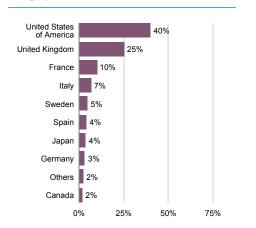
## Sanlam Investments UK

Sanlam Investments UK is the global asset management arm of Sanlam Limited – a large South African financial services group, with over 100 years of heritage, listed on the Johannesburg Stock Exchange with a market cap of £5bn, £58bn under management and a AA(+) credit rating from FitchRatings. We are a boutique asset manager with a range of 16 specialist funds with just over £5bn in AUM. We are an investment led firm that places great emphasis on its clients and their investment outcomes. We specialise in running concentrated, high-alpha portfolios. All figures to Dec 2022.

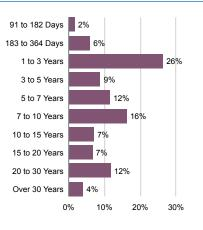
## **Fund Overview**

The Fund invests in global government inflation-linked bonds complemented by select allocations to high-quality corporate inflation-linked bonds. The Fund's global remit means that the manager can target the countries where inflation protection is most attractively priced and enables the Fund to benefit from bond features that do not exist in the UK, such as deflation floors. We view global inflation-linked bonds as being similar to a type of insurance – all diversified portfolios should have some exposure to them, in our opinion, due to their low or negative correlations to equities.

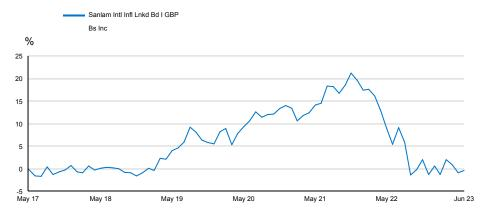
#### **Geographic Allocation**



## Maturity Range



### Performance Since Inception



#### Past performance is not a guide to future performance.

The above performance is based on the largest share class in the Fund by AUM and is available to retail clients. The fund offers other share classes, some of them may be more expensive (which would affect performance) or have a longer track record. Source: Morningstar.

\*Effective 29 July 2022 the fund management company changed from Smith & Williamson Investment Management Limited to Sanlam Asset Management Ireland, following the change of management company the original ISIN IE00B7VQTF30 was replaced by the new ISIN IE000HVOH0P7. The track record shown includes all historical performance from the previous ISIN. The fund objectives remain unchanged. This document is marketing material. Before investing, please read the Prospectus and the KID/ KIID. Always seek professional financial advice before investing.

## **Fund Information**

Fund AUM (GBP)	148,996,757
Fund Launch Date	25 May 2017*
Base Currency	Pound Sterling
IA Sector	Global Inflation Linked Bond
Morningstar Category	Global Inflation- Linked Bond - GBP Hedged
Fund Type	OEIC
Management Company	SAMI
Administrator	BBH Ireland
Dealing Deadline	14.00
Valuation Point	23.59
Settlement Period	T+3
Risk Reward Indicator	4
Yield to Maturity	1.34
Effective Duration	8.69
3yr Volatility	7.83

## Ratings



Investments

Connect with Sanlam Investments LinkedIn

Learn more about Sanlam Investments UK's funds at sanlam.co.uk



# International Inflation Linked Bond Fund

June 2023

## Annualised Performance - Figures for periods under 12 months are cumulative

	1mth	YTD	1yr	3yr	5yr	Since Inception
I GBP Inc	0.4	0.8	-5.6	-3.4	-0.2	0.7
I GBP Acc	0.4	0.8	-5.6	-3.5	-0.2	0.7

## Annual Discrete Performance

12 months	Jun-23	Jun-22	Jun-21	Jun-20	Jun-19
I GBP Inc	-5.6	-7.9	3.5	5.8	4.2
I GBP Acc	-5.6	-7.9	3.5	5.8	4.2

#### **Top Ten Holdings**

British Telecommunications PLC	7.1%
United States Treasury Notes	5.9%
United States Treasury Notes	4.5%
Network Rail Infrastructure Finance PLC	4.5%
United States Treasury Bonds	4.3%
Network Rail Infrastructure Finance PLC	3.9%
United States Treasury Notes	3.7%
United States Treasury Bonds	3.4%
Scotland Gas Networks PLC	2.9%
United States Treasury Notes	2.5%

## Share Class Information

	Inception Date	ISIN	Bloomberg	SEDOL	AMC	OCF	Price	Minimum Investment
I GBP Inc	25/05/2017*	IE000HVOH0P7	SWGGFBI	BNYNB35	0.11	0.26	0.99	25,000,000
I GBP Acc	25/05/2017*	IE000RIRWJN7	SWGGFBA	BNYNB46	0.11	0.26	1.07	25,000,000

## **Management Team**

**Thomas Wells** - Thomas joined Sanlam in January 2021 from Smith & Williamson where he had worked since September 2007 and been a member of the Fixed Interest team since January 2009. He manages the International Inflation-Linked Bond Fund and has 13 years of industry experience.

#### **Contact Us**

## Sanlam Investments

Monument Place 24 Monument Street London, EC3R BAJ T +44 (0) 20 3116 4000 sienquiries@sanlam.co.uk

## **Bruce Simpson**

Head of Distribution T +44 (0) 20 3316 4064 Bruce.Simpson@sanlam.co.uk

#### **Tom Conquest**

Head of Sales - UK Wholesale T +44 (0)7739 321851 Tom.Conquest@sanlam.co.uk

#### Andy Groves

Account Director T +44 (0)7917 580592 Andrew.Groves@sanlam.co.uk

#### Ben Hall

Account Director T +44 (0)1732 227836 Ben.Hall@sanlam.co.uk

#### For further information please visit:

www.sanlam.co.uk



Learn more about Sanlam Investments UK's funds at sanlam.co.uk



## International Inflation Linked Bond Fund

June 2023

## **Risk Factors & Glossary**

The Fund will invest in debt and debt-related securities. The government or company issuer of a bond might not be able to repay either the interest or the original loan amount and therefore default on the debt. This would affect the credit rating of the bond and, in turn, the value of the Fund. If long-term interest rates rise, the value of your shares is likely to fall. The Fund may invest in companies based in emerging markets, which may involve additional risks due to greater political, economic, regulatory risks, among other factors. Financial derivative instruments may be used for the purpose of hedging and efficient portfolio management. There is a risk that losses could be made on derivative positions or that the counterparties could fail to complete on transactions. The value of this portfolio is subject to fluctuation and past performance is not necessarily a guide to future performance. The performance is calculated for the portfolio and the actual individual investor performance will differ as a result of initial fees, the actual investment date, the date of reinvestment and dividend withholding tax. All terms exclude costs. Fluctuations or movements in exchange rates may cause the value of underlying investments to go up or down. Do remember that the value of participatory interests or the investment and the income generated from them may go down as well as up and is not guaranteed, therefore, you may not get back the amount originally invested and potentially risk total loss of capital. Therefore, the Manager does not provide any guarantee either with respect to the capital or the return of a portfolio.

#### AMC – Annual Management Charge

A charge covering the costs associated with managing the fund. Although it is expressed in an annual percentage figure, the charge is usually taken in 12 monthly amounts.

## OCF - Ongoing Charges Figure

This is a figure representing all annual charges and other operating charges taken from the fund. This includes the AMC.

#### AUM – Assets Under Management

The total market value of the investments held in this fund.

#### Annualised performance

The rate of growth the fund makes each year over the specified period.

#### Discrete Performance

The performance of the fund between two fixed, specific time periods.

#### **Base Currency**

The currency in which the net asset value of each portfolio is calculated.

#### Share Class

Share class is a designation applied to a share in a fund. Different share classes within the same fund will confer different rights on their owners, and potentially restrictions on ownership.

#### Price / NAV per Share

The price (or NAV per share) is an expression for net asset value that represents a fund's value per share. It is calculated by dividing the total net asset value of the fund or company by the number of shares outstanding.

#### **Risk reward indicator**

Used to indicate the level of risk of a fund by providing a number from 1 to 7, with 1 representing low risk and 7 representing high risk.

#### Volatility

A figure for how much the fund's returns deviate from the average returns over a period.

#### **Issue Ratings**

Issue rating is a criteria used to evaluate the creditworthiness of an individual fixed-income security.

#### **Maturity Range**

Maturity is the date on which the principal amount of a fixed-income security is scheduled to become due and payable, typically along with any final coupon payment.

#### Important Information

Issued and approved by Sanlam Investments UK Limited which is authorised and regulated by the Financial Conduct Authority (FRN 459237) having its registered office at 24 Monument Street, London, EC3R 8AJ. Collective Investment Schemes are traded at ruling prices and can engage in borrowing and scrip lending. Collective Investment Schemes (CIS) are generally medium to long term investments. A schedule of fees and charges and maximum commissions is available on request free of charge from the Authorised Corporate Director, the Investment Manager or at www.sanlam.co.uk. A full summary investor rights can also found online https://www.sanlam.com/ireland/Documents/ of be at SAMI%20Shareholder%20Engagement%20Policy.pdf. Documents are provided in English. The UCITS Management Company has the right to terminate the arrangements made for the marketing of funds in accordance with the UCITS Directive. The Fund is a sub-fund of the MLC Global Multi Strategy UCITS Funds Plc, a company incorporated with limited liability as an open-ended umbrella investment company with variable capital and segregated liability between sub-funds under the laws of Ireland and authorised by the Central Bank. The Fund is managed by Sanlam Asset Management (Ireland) Limited, Beech House, Beech Hill Road, Dublin 4, Ireland, Tel + 353 1 205 3510, Fax + 353 1 205 3521 which is authorised by the Central Bank of Ireland, as a UCITS Management Company, an Alternative Investment Fund Manager, and is licensed as a Financial Service Provider in terms of Section 8 of the South African FAIS Act of 2002. Sanlam Asset Management is a registered business name of Sanlam Asset Management (Ireland) Limited. Sanlam Asset Management has appointed Sanlam Investments UK Ltd as Investment Manager to this fund. This document is provided to give an indication of the investment and does not constitute an offer/invitation to sell or buy any securities in any fund managed by us nor a solicitation to purchase securities in any company or investment product. It does not form part of any contract for the sale or purchase of any investment. The information contained in this document is for guidance only and does not constitute financial advice.

The fund price is calculated on a net asset value basis, which is the total value of all assets in the portfolio including any income and expense accruals.



Learn more about Sanlam Investments UK's funds at sanlam.co.uk



# International Inflation Linked Bond Fund

June 2023

Trail commission and incentives may be paid and are for the account of the manager. Performance figures quoted are from Sanlam Investments and are shown net of fees. Performance figures for periods longer than 12 months are annualized. NAV to NAV figures are used. Calculations are based on a lump sum investment. Please note that all Sanlam Funds carry some degree of risks which may have an adverse effect on the future value of your investment. Any offering is made only pursuant to the relevant offering document, together with the current financial statements of the relevant fund, and the relevant subscription/application forms, all of which must be read in their entirety together with the Funds prospectus, the Fund supplement and the KIID. All these documents explain different types of specific risks associated with the investment portfolio of each of our products and are available free of charge from sanlam.co.uk. No offer to purchase securities will be made or accepted prior to receipt by the offeree of these documents, and the completion of all appropriate documentation. Use or rely on this information at your own risk. Independent professional financial advice should always be sought before making an investment decision as not all investments are suitable for all investors. The Manager has the right to close any Portfolios to new investors to manage them more efficiently in accordance with their mandates. Collective Investment Schemes are traded at ruling prices and can engage in borrowing and scrip lending. Collective Investment Schemes (CIS) are generally medium to long term investment. A schedule of fees and charges and maximum commissions is available on request free of charge from the Authorised Corporate Director, the Investment Manager or at www.sanlam.co.uk. This document is marketing material and is not intended as a recommendation to invest in any particular asset class, security or strategy.

#### Morningstar® Essentials Quantitative (Star Rating)

© 2022 Morningstar. All Rights Reserved. The information contained herein: (1) is proprietary to Morningstar and/or its content providers; (2) may not be copied or distributed; and (3) is not warranted to be accurate, complete or timely. Neither Morningstar nor its content providers are responsible for any damages or losses arising from any use of this information. Past performance is no guarantee of future results. For more detailed information about the Morningstar Rating, including its methodology, please go to: https://s21.q4cdn.com/198919461/files/doc\_downloads/othe\_disclosure\_materials/ MorningstarRatingforFunds.pdf

## Morningstar® Essentials Sustainability (Globe Rating)

Sustainalytics provides company-level analysis used in the calculation of Morningstar's Sustainability Score.

© 2022 Morningstar. All Rights Reserved. The information contained herein: (1) is proprietary to Morningstar and/or its content providers; (2) may not be copied or distributed; and (3) is not warranted to be accurate, complete or timely. Neither Morningstar nor its content providers are responsible for any damages or losses arising from any use of this information. Past performance is no guarantee of future results. For more detailed information about Morningstar's Sustainability, including its methodology, please go to: https://www.morningstar.com/content/dam/marketing/shared/Company/Trends/ Sustainability/Detail/Documents/SustainabilityRatingMethodology2019.pdf?cid=AEM\_RED0016

