

This factsheet is as at 28 February 2023 unless otherwise specified.

Xtrackers MSCI Taiwan UCITS ETF 1C

a sub fund of Xtrackers

At a Glance

- Direct investment in Taiwanese equities
- Provides diversified exposure to large and mid-cap Taiwanese equities, with 85% market representation

Fund information	
runa iniornation	
ISIN	LU0292109187
Share class currency	USD
Fund Currency	USD
Fund launch date	19 June 2007
Domicile	Luxembourg
Portfolio Methodology	Direct Replication
Sub-Portfolio Manager	DWS Investments UK Ltd
Investment Manager	DWS Investment GmbH
Custodian	State Street Bank International GmbH, Luxembourg Branch
All-in fee ¹	0.65% p.a.
Income treatment	Capitalising
NAV per Share	USD 47.26
Total Fund Assets	USD 93.45 Million
Total Shares Outstanding	1.98 Million
Reporting Fund	Yes

¹ Please see additional information / Glossary.

Reference Index key features

The MSCI Taiwan 20-35 Custom Index aims to reflect the performance of the following market:

- Large and mid-cap companies listed in Taiwan
- Covers approximately 85% of free-float market capitalisation
- Weighted by free-float adjusted market capitalization with the largest group entity in the index limited to 35% and the weight of the other entities limited to 20% with a buffer of 10% applied on these limits at each index rebalancing
- Reviewed on a quarterly basis

Additional information on the index, selection and weighting methodology is available at www.msci.com

Key Risks

- —The value of your investment may go down as well as up and past performance does not predict future returns. Investor capital may be at risk up to a total loss.
- —The Fund is exposed to less economically developed economies (known as emerging markets) which involve greater risks than well developed economies. Political unrest and economic downturn may be more likely and will affect the value of your investment.
- —The value of an investment in shares will depend on a number of factors including, but not limited to, market and economic conditions, sector, geographical region and political events
- —The Fund is exposed to market movements in a single country or region which may be adversely affected by political or economic developments, government action or natural events that do not affect a fund investing in broader markets.

Listing and trading information						
Exchange	Bloomberg Ticker	Reuters RIC	Trading Currency			
Xetra	XMTW GY	XMTW.DE	EUR			
London Stock Exchange	XMTW LN	XMTW.L	GBp			
London Stock Exchange	XMTD LN	XMTD.L	USD			
SIX Swiss Exchange	XMTW SW	XMTW.S	USD			
Stuttgart Stock Exchange	XMTW GS	XMTW.SG	EUR			
Hong Kong Stock Exchange	3036 HK	3036.HK	HKD			

Cumulative performance figures							
	1 Month	3 Months	6 Months	1 Year	3 Years	Annualised Volatility	
Share Class	-0.70%	4.97%	2.61%	-18.08%	45.90%	22.11%	
Index	-0.64%	5.14%	2.95%	-17.51%	-	21.35%	
Tracking Difference	-0.05%	-0.17%	-0.35%	-0.57%	-	-	
Tracking Error	0.03%	0.03%	0.03%	0.04%	-	-	

Calendar year performance figures						
	2018	2019	2020	2021	2022	YTD
Share Class	-8.66%	35.39%	37.37%	27.24%	-29.55%	10.61%
Index	-	-	-	28.14%	-29.05%	10.73%
Tracking Difference	-	-	-	-0.90%	-0.50%	-0.12%
Tracking Error	-	-	-	0.07%	0.04%	0.03%



Source: DWS. Index Provider

*Restructuring event(s): 01 December 2020 to date Index: MSCI Taiwan 20-35 Custom Index | Performance shown: ETF NAV (USD) vs index (USD).

19 June 2007 to 01 December 2020 Index: MSCI Total Return Net Taiwan Index | Performance shown: ETF NAV (USD) vs index (USD).

Index performance, Tracking Error and Tracking Difference calculations were reset on 01 December 2020.

Rolling performance figures											
	2/13 - 2/14	2/14 - 2/15	2/15 - 2/16	2/16 - 2/17	2/17 - 2/18	2/18 - 2/19	2/19 - 2/20	2/20 - 2/21	2/21 - 2/22	2/22 - 2/23	Since launch
Share Class	5.79%	15.71%	-16.80%	30.23%	20.35%	-7.61%	18.75%	62.19%	9.81%	-18.08%	6.60%
Index	-	-	-	-	-	-	-	-	10.60%	-17.51%	-
Tracking Difference	-	-	-	-	-	-	-	-	-0.79%	-0.57%	-
Tracking Error	-	-	-	-	-	-	-	-	0.08%	0.04%	-

Past performance does not predict future returns.



This factsheet is as at 28 February 2023 unless otherwise specified.

Top 10 ETF constituents					
Issuer	ISIN	Weight			
TAIWAN SEMICONDUCTOR MANUFACTURING	TW0002330008	30.76%			
HON HAI PRECISION INDUSTRY LTD	TW0002317005	5.12%			
MEDIATEK INC	TW0002454006	4.47%			
UNITED MICRO ELECTRONICS CORP	TW0002303005	2.41%			
DELTA ELECTRONICS INC	TW0002308004	2.27%			
FUBON FINANCIAL HOLDING LTD	TW0002881000	1.81%			
CHUNGHWA TELECOM LTD	TW0002412004	1.78%			
CTBC FINANCIAL HOLDING LTD	TW0002891009	1.62%			
FORMOSA PLASTICS ORD	TW0001301000	1.53%			
CATHAY FINANCIAL HOLDING LTD	TW0002882008	1.51%			

ETF Fundamentals	
ETF PE Ratio (Forward)	14.16
ETF PE Ratio (Trailing)	10.65
Number of Securities in the Fund	92

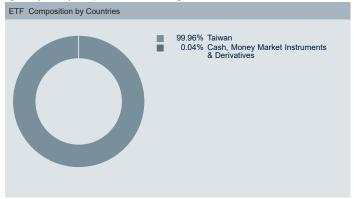
Source: DWS

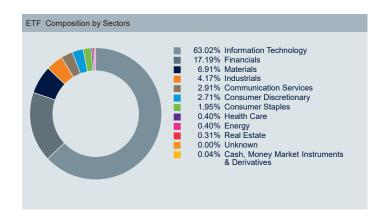
Index information	
Index Name	MSCI Taiwan 20-35 Custom Index
Index Provider	MSCI INC.
Bloomberg Symbol	NU728263
Index Type	Total Return Net
Index Base Currency	USD
Index Rebalance Frequency	Quarterly

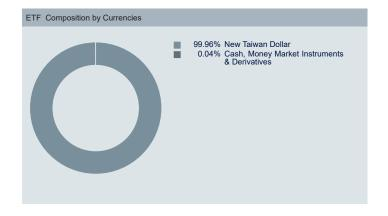
Source: Index Provider

MSCI Taiwan UCITS ETF

Source: DWS Figures may not always add up to 100.00% due to rounding







Further information on Xtrackers

DWS Investments UK Limited Winchester House 1 Great Winchester Street London EC2N 2DB United Kingdom

Hotline: +44 (0)20 7547 1747 Website: www.Xtrackers.com E-Mail: Xtrackers@dws.com

Additional Information

A Glossary of Terms is available at Xtrackers.com.

ETF performance is shown on NAV basis, net of fees and index replication costs. Index performance is calculated on a total return basis. On restructuring event dates, index values are re-based to match the index level of the previous index. Volatility is calculated since launch of the share class.

This document is intended for information purposes only and does not create any legally binding obligations on the part of DWS Group GmbH & Co. KGaA and/or its affiliates (DWS). This document has been prepared without consideration of the investment needs, objectives or financial circumstances of any investor. Without limitation, this document does not constitute an offer, an invitation to offer or a recommendation to enter into any transaction. Before making an investment decision, investors need to consider, with or without the assistance of an investment adviser, whether the investments and strategies described or provided by DWS are appropriate in light of their particular investment needs, objectives and financial circumstances. Information in this document has been obtained or derived from sources believed to be reliable and current. However, accuracy or completeness of the sources cannot be guaranteed. This document is not directed to, or intended for distribution to or use by, any person or entity who is a citizen or resident of or located in any locality, state, country or other jurisdiction, including the United States, where such distribution, publication, availability or use would be contrary to law or regulation or which would subject DWS to any registration or licensing requirement within such jurisdiction not currently met within such jurisdiction. Persons into whose possession this document may come are required to inform themselves of, and to observe, such restrictions. Xtrackers is an undertaking for collective investment in transferable securities (UCITS) in accordance with the applicable laws and regulations and set up as open-ended investment company with variable capital and segregated liability amongst its respective compartments. Xtrackers is incorporated in the Grand Duchy of Luxembourg, is registered with the Luxembourg Trade and Companies' Register under number B-119.899 and has its registered office at 49, avenue J.F. Kennedy, L-1855 Luxembourg. DWS Investment S.A. acts as the management company of Xtrackers. Any investment decision in relation to a fund should be based solely on the latest version of the prospectus, the audited annual and, if more recent, un-audited semi-annual reports and the Key Investor Information Document (KIID), all of which are available in English upon request to DWS Investment S.A., 2, Boulevard Konrad Adenauer, L-1115 Luxembourg or on www.Xtrackers.com. PAST PERFORMANCE DOES NOT PREDICT FUTURE RETURNS.

© DWS Investments UK Limited, 2023. Authorised and regulated by the Financial Conduct Authority.

The funds or securities referred to herein are not sponsored, endorsed, or promoted by MSCI, and MSCI bears no liability with respect to any such funds or securities or any index on which such funds or securities are based. The Prospectus of Xtrackers MSCI Taiwan UCITS ETF contains a more detailed description of the limited relationship MSCI has with Xtrackers and any related funds.