A Accumulation EUR | Data as at 31.07.2023

#### Fund objectives and investment policy

The fund aims to provide capital growth above Eurozone inflation (as measured by the Eurozone Harmonized Consumer Price Index) after fees have been deducted over rolling three to five year periods by investing in a broad range of asset classes worldwide. There is no guarantee that the objective will be attained and your capital is at risk.

#### Above is the Investment Objective of the fund. For details on the full fund's Investment Policy please see the KIID.

This fund does not have the objective of sustainable investment or binding environmental or social characteristics as defined by Regulation (EU) 2019/2088 on Sustainability-related Disclosures in the Financial Services Sector (the "SFDR"). Any references to the integration of sustainability considerations are made in relation to the processes of the investment manager or the Schroders Group and are not specific to the fund.

Relevant risks associated with an investment in this fund are shown below and should be carefully considered before making any investment. Past Performance is not a guide to future performance and may not be repeated. The value of investments and the income from them may go down as well as up and investors may not get back the amounts originally invested. Exchange rate changes may cause the value of investments to fall as well as rise. Performance data does not take into account any commissions and costs, if any, charged when units or shares of any fund, as applicable, are issued and redeemed.

## Share class performance (%)

Cumulative performance	1 moi	nth	3 montl	hs Y	ΓD 1	year	3 years	5 yea	rs 10	) years
Share class (Net)	3.1		5.1	6	.5	3.7	15.3	22.0	)	17.0
Target	0.3	3	0.9	2	.1	5.5	16.8	18.6	i	23.8
Discrete yearly performance (%)	Jul 13 - Jul 14						3 - Jul 19 - 9 Jul 20			
Share class (Net)	1.6	-8.8	12.7	-4.2	-4.3	4.0	1.7	9.8	1.2	3.7
Target	0.5	0.5	0.0	1.3	2.0	1.3	0.3	1.9	8.6	5.5
Calendar year performance	2013	2014	2015	2016	2017	7 2018	2019	2020	2021	2022
Share class (Net)	-0.4	-3.3	-8.7	16.0	-2.1	-5.1	7.5	4.3	4.1	-0.4

0.6

1.5

1.9

1.0

-0.3

4.9

10.1

## Performance over 10 years (%)

0.9

0.3

0.1

**Target** 



#### Ratings and accreditation



Please refer to the Source and ratings information section for details on the icons shown above.

#### **Fund facts**

Fund manager	Abdallah Guezour Malcolm Melville
Managed fund since	01.01.2002;01.01.2002
Fund management company	Schroder Investment Management (Europe) S.A.
Domicile	Luxembourg
Fund launch date	31.03.2000
Share class launch date	31.03.2000
Fund base currency	EUR
Share class currency	EUR
Fund size (Million)	EUR 99.50
Target	Core Harmonised Index of Consumer Prices
Unit NAV	EUR 21.2754
Dealing frequency	Daily
Distribution frequency	No Distribution

#### Fees & expenses

Ongoing charge	1.83%
Redemption fee	0.00%

# **Purchase details**

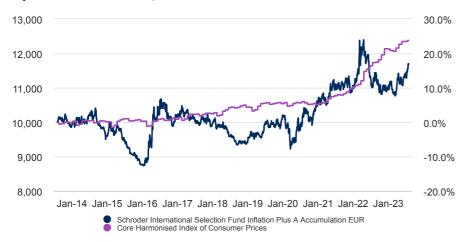
Minimum initial	EUR 1,000; USD 1,000 or
subscription	their near equivalent in
· · · · · ·	any other freely
	convertible currency.

#### Codes

ISIN LU0107768052	
Bloomberg	SCHCEAA LX
SEDOL	5893777
Reuters code	LU0107768052.LUF

A Accumulation EUR | Data as at 31.07.2023

#### 10 year return of EUR 10,000



The chart is for illustrative purposes only and does not reflect an actual return on any investment.

Returns are calculated bid to bid (which means performance does not include the effect of any initial charges), net income reinvested, net of fees.

#### **Risk considerations**

**Counterparty risk:** The fund may have contractual agreements with counterparties. If a counterparty is unable to fulfil their obligations, the sum that they owe to the fund may be lost in part or in whole.

**Credit risk:** A decline in the financial health of an issuer could cause the value of its bonds to fall or become worthless.

**Currency risk:** The fund may lose value as a result of movements in foreign exchange rates, otherwise known as currency rates.

**Derivatives risk:** Derivatives, which are financial instruments deriving their value from an underlying asset, may be used to manage the portfolio efficiently. The fund may also materially invest in derivatives including using short selling and leverage techniques with the aim of making a return. A derivative may not perform as expected, may create losses greater than the cost of the derivative and may result in losses to the fund.

**Emerging markets & frontier risk:** Emerging markets, and especially frontier markets, generally carry greater political, legal, counterparty, operational and liquidity risk than developed markets.

**High yield bond risk:** High yield bonds (normally lower rated or unrated) generally carry greater market, credit and liquidity risk meaning greater uncertainty of returns.

**Higher volatility risk:** The price of this fund may be volatile as it may take higher risks in search of higher rewards, meaning the price may go up and down to a greater extent. **IBOR risk:** The transition of the financial markets away from the use of interbank offered rates (IBORs) to alternative reference interest rates may impact the valuation of certain holdings and disrupt liquidity in certain instruments. This may impact the investment performance of the fund.

**Investments in other collective investment schemes:** The fund will invest mainly in other collective investment schemes.

**Issuer risk:** The fund is permitted to invest more than 35% of its scheme property in transferable securities and money market instruments issued or guaranteed by an EEA State / governments of the following country: United States of America.

**Liquidity risk:** In difficult market conditions, the fund may not be able to sell a security for full value or at all. This could affect performance and could cause the fund to defer or suspend redemptions of its shares, meaning investors may not be able to have immediate access to their holdings.

**Market risk:** The value of investments can go up and down and an investor may not get back the amount initially invested.

**Operational risk:** Operational processes, including those related to the safekeeping of assets, may fail. This may result in losses to the fund.

**Performance risk:** Investment objectives express an intended result but there is no guarantee that such a result will be achieved. Depending on market conditions and the macro economic environment, investment objectives may become more difficult to achieve.

#### Synthetic risk & reward indicator (SRRI)



The risk category was calculated using historical performance data and may not be a reliable indicator of the fund's future risk profile. The fund's risk category is not guaranteed to remain fixed. Please see the Key Investor Information Document for more information.

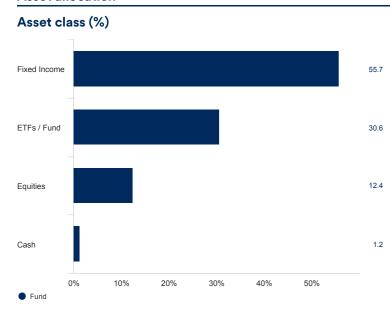
#### **Risk statistics & financial ratios**

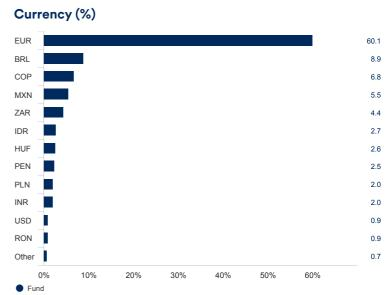
	Fund	Target
Annual volatility (%) (3y)	7.4	2.0

Source: Morningstar. The above ratios are based on bid to bid price based performance data.

A Accumulation EUR | Data as at 31.07.2023

#### **Asset allocation**





## Top 10 holdings (%)

Holding name	%
Schroder International Selection Fund-Commodity	9.1
Invesco Physical Gold ETC	8.3
WisdomTree Brent Crude Oil	6.0
Colombian TES 26-Mar-2031	4.9
iShares Physical Silver ETC	4.3
Peru Government Bond 12-Aug-2032	3.8
Indonesia Treasury Bond 15-Apr-2032	3.7
Brazil Notas do Tesouro Nacional Serie F 01-Jan-2031	3.0
Indonesia Treasury Bond 15-Feb-2031	2.9
Hungary Government Bond 27-Oct-2027	2.9

Source: Schroders. Top holdings and asset allocation are at fund level.

# Share class available

	A Accumulation EUR	A Income EUR	
Distribution frequency	No Distribution	Annually	
ISIN	LU0107768052	LU0107768300	
Bloomberg	SCHCEAA LX	SCHCEAI LX	
SEDOL	5893777	5893744	

#### **Contact information**

Schroder Investment Management (Europe) S.A. 5, rue Höhenhof

Sennigerberg Luxembourg

L-1736

Tel: +352 341 342 202 Fax: +352 341 342 342

For your security, communications may be taped or monitored.

A Accumulation EUR | Data as at 31.07.2023

#### Information relating to changes in fund manager, investment objective, benchmark and corporate action information

Some performance differences between the fund and the benchmark may arise because the fund performance is calculated at a different valuation point from the benchmark. This fund aims to achieve an absolute return and is therefore not managed to a specific benchmark. The fund's performance should be assessed against its target benchmark, being to exceed the Eurozone Harmonized Consumer Price Index. The investment manager invests on a discretionary basis and is not limited to investing in accordance with the composition of a benchmark. The target benchmark has been selected because the target return of the fund is to deliver or exceed the return of that benchmark as stated in the investment objective.

#### **Benchmarks:**

On 02.11.2015, the Fund, previously named Schroder ISF Wealth Preservation EUR, changed its name to Schroder ISF Wealth Preservation. With effect from 01.06.2008 Schroder ISF Converging Europe Bond changed its name to Schroder ISF Emerging Europe Debt Absolute Return. On 01.07.2013 Schroder International Selection Fund Emerging Europe Debt Absolute Return changed its name to Schroder International Selection Fund Wealth Preservation EUR. On 02.11.2015, the Fund, previously named Schroder ISF Wealth Preservation EUR, changed its name to Schroder ISF Wealth Preservation. On 19.02.2020 Schroder ISF Wealth Preservation changed its name to Schroder ISF Inflation Plus. Benchmark names in this document may be abbreviated. Please refer to the funds' legal documents for the full benchmark name.

The investment manager invests on a discretionary basis and there are no restrictions on the extent to which the fund's portfolio and performance may deviate from the benchmark. The investment manager will invest in companies or sectors not included in the benchmark in order to take advantage of specific investment opportunities.

#### Source and ratings information

Source of all performance data, unless otherwise stated: Morningstar, bid to bid, net income reinvested, net of fees.

**Morningstar Rating:** © Morningstar 2023. All Rights Reserved. The information contained herein: (1) is proprietary to Morningstar and/or its content providers; (2) may not be copied or distributed; and (3) is not warranted to be accurate, complete or timely. Neither Morningstar nor its content providers are responsible for any damages or losses arising from any use of this information. Past performance is no guarantee of future results.

#### Important information

#### Costs:

Certain costs associated with your investment in the fund may be incurred in a different currency to that of your investment. These costs may increase or decrease as a result of currency and exchange rate fluctuations.

If a performance fee is applicable to this fund, details of the performance fee model and its computation methodology can be found in the fund's prospectus. This includes a description of the performance fee calculation methodology, the dates on which the performance fee is paid and details of how the performance fee is calculated in relation to the fund's performance fee benchmark, which may differ from the benchmark in the fund's investment objective or investment policy.

For further information regarding the costs and charges associated with your investment, please consult the funds' offering documents and annual report.

#### **General:**

This document does not constitute an offer to subscribe for shares of Schroder International Selection Fund (the "Company"). Nothing in this document should be construed as advice or a recommendation to buy or sell shares. Subscriptions for shares of the Company can only be made on the basis of its latest Key Information Document and prospectus, together with the latest audited annual report (and subsequent unaudited semi-annual report, if published), copies of which can be obtained, free of charge, from Schroder Investment Management (Europe) S.A. The Company is a Luxembourg-registered UCITS recognised in the UK under Section 264 of the Financial Services and Markets Act 2000. An investment in the Company entails risks, which are fully described in the prospectus. Issued by Schroder Investment Management (Europe) S.A., 5, rue Höhenhof, L-1736 Senningerberg, Luxembourg. Registered No. B 37.799. Approved for issue in the UK by Schroder Investment Management Limited, 1, London Wall Place, London EC2Y 5AU. Authorised and regulated by the Financial Conduct Authority Schroders will be a data controller in respect of your personal data. For information on how Schroders might process your personal data, please view our Privacy Policy available at www.Schroders.com/en/privacy-policy or on request should you not have access to this webpage. Distributed in the UK by Schroder Investment Management Ltd, 1 London Wall Place, London EC2Y 5AU. Registration No 1893220 England. Authorised and regulated by the Financial Conduct Authority.