

This factsheet is as at 28 March 2024 unless otherwise specified.

Xtrackers MSCI AC World ESG Screened UCITS ETF 1C

a sub fund of Xtrackers (IE) Plc

At a Glance

- Direct investment in Global Equities
- Provides diversified exposure to large and mid-cap equities that exhibit higher ESG screened characteristics, and lower carbon exposure compared to their peers
- Includes developed and emerging markets
- ESG Screened methodology

Fund information	
ISIN	IE00BGHQ0G80
Share class currency	EUR
Fund Currency	EUR
Fund launch date	10 February 2014
Share class launch date	10 February 2014
Domicile	Ireland
Portfolio Methodology	Direct Replication
Sub-Portfolio Manager	DWS Investments UK Ltd
Investment Manager	DWS Investment GmbH
Custodian	State Street Custodial Services (Ireland) Limited
All-in fee ¹	0.25% p.a.
Income treatment	Capitalising
NAV per Share	EUR 35.55
Total Fund Assets	EUR 3.65 Billion
Total Shares Outstanding	102.34 Million
Reporting Fund	Yes

¹ Please see additional information / Glossary.

Reference Index key features

The MSCI ACWI Select ESG Screened Index aims to reflect the performance of the following market:

- Large and mid-cap companies from global developed and emerging markets
- Securities issued by entities failing to meet the following ESG standards, amongst others, are excluded: are associated with controversial weapons, are assigned an MSCI ESG Rating of 'CCC' or are unrated, derive certain revenues from tobacco, conventional weapons, nuclear weapons, civilian firearms, thermal coal, unconventional and/or arctic oil and gas extraction, and palm oil; and any issuer with an MSCI Controversies Score of 0
- Reduced greenhouse gas intensity relative to the parent index
- Reviewed on a quarterly basis

Additional information on the index, selection and weighting methodology is available at www.msci.com

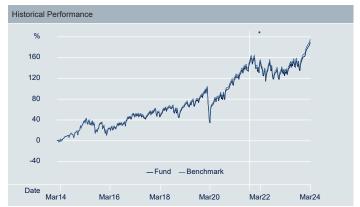
Kev Risks

- —The value of your investment may go down as well as up and past performance does not predict future returns. Investor capital may be at risk up to a total loss.
- —The Fund is exposed to the currency markets which may be highly volatile. Large price swings can occur in such markets within very short periods and may result in your investment suffering a loss.
- —The Fund is exposed to less economically developed economies (known as emerging markets) which involve greater risks than well developed economies. Political unrest and economic downturn may be more likely and will affect the value of your investment.
- The value of an investment in shares will depend on a number of factors including, but not limited to, market and economic conditions, sector, geographical region and political events.

	Listing and trading information						
	Exchange	Bloomberg Ticker	Reuters RIC	Trading Currency			
	Xetra	XMAW GY	XMAW.DE	EUR			
	London Stock Exchange	XMAW LN	XMAW.L	GBp			
	SIX Swiss Exchange	XMAW SW	XMAW.S	USD			
	Italian Stock Exchange	XMAW IM	XMAW.MI	EUR			
	BX Berne eXchange	XMAWCHF BW	XMAW.BN	CHF			

Cumulative performance figures							
	1 Month	3 Months	6 Months	1 Year	3 Years	Annualised Volatility	
Share Class	3.12%	10.42%	18.00%	24.39%	32.04%	15.11%	
Index	3.11%	10.43%	18.05%	24.39%	-	14.91%	
Tracking Difference	0.01%	-0.01%	-0.05%	-0.01%	-	-	
Tracking Error	0.05%	0.05%	0.06%	0.06%	-	-	

Calendar year performance figures							
	2019	2020	2021	2022	2023	YTD	
Share Class	29.69%	6.33%	27.85%	-14.61%	19.40%	10.42%	
Index	-	-	-	-14.58%	19.46%	10.43%	
Tracking Difference	-	-	-	-0.03%	-0.06%	-0.01%	
Tracking Error	-	-	-	0.19%	0.07%	0.05%	



Source: DWS. Index Provider

*Restructuring event(s): 20 October 2021 to date Index: MSCI ACWI Select ESG Screened Index | Performance shown: ETF NAV (EUR) vs index (EUR).

10 February 2014 to 20 October 2021 Index: MSCI AC World Index | Performance

10 February 2014 to 20 October 2021 Index: MSCI AC World Index | Performance shown: ETF NAV (EUR) vs index (EUR).

Index performance, Tracking Error and Tracking Difference calculations were reset on 20 October 2021.

Rolling performance figures											
	3/14 - 3/15	3/15 - 3/16	3/16 - 3/17	3/17 - 3/18	3/18 - 3/19	3/19 - 3/20	3/20 - 3/21	3/21 - 3/22	3/22 - 3/23	3/23 - 3/24	Since launch
Share Class	34.03%	-10.26%	22.17%	-0.30%	12.48%	-9.25%	44.12%	12.54%	-5.67%	24.39%	11.25%
Index	-	-	-	-	-	-	-	-	-5.57%	24.39%	-
Tracking Difference	-	-	-	-	-	-	-	-	-0.10%	-0.01%	-
Tracking Error	-	-	-	-	-	-	-	-	0.08%	0.06%	-

Past performance does not predict future returns.



This factsheet is as at 28 March 2024 unless otherwise specified.

Top 10 ETF constituents					
Issuer	ISIN	Weight			
MICROSOFT-T ORD	US5949181045	4.49%			
APPLE ORD	US0378331005	3.80%			
NVIDIA ORD	US67066G1040	3.36%			
AMAZON.COM INC ORD	US0231351067	2.53%			
META PLATFORMS ORD A	US30303M1027	1.62%			
ALPHABET INC-CL A ORD	US02079K3059	1.34%			
ALPHABET INC-CL C ORD	US02079K1079	1.20%			
LILLY ORD	US5324571083	0.95%			
BROADCOM LIMITED ORD	US11135F1012	0.89%			
TAIWAN SEMICONDUCTOR MANUFACTURING	TW0002330008	0.88%			

ETF Fundamentals	
ETF PE Ratio (Forward)	18.91
ETF PE Ratio (Trailing)	21.44
Number of Securities in the Fund	2,035

Source: DWS

Index information	
Index Name	MSCI ACWI Select ESG Screened Index
Index Provider	MSCI INC.
Bloomberg Symbol	NE738671
Index Type	Total Return Net
Index Base Currency	EUR
Index Rebalance Frequency	Quarterly

Source: Index Provider

Additional share classes available								
Share Class	ISIN	Currency Hedged	Income	AuM				
2C - EUR Hedged	IE000VXC51U5	EUR	Capitalising	EUR 7.83 mn				
5C - USD Hedged	IE000WGF1X01	USD	Capitalising	EUR 1.70 mn				

Further information on Xtrackers

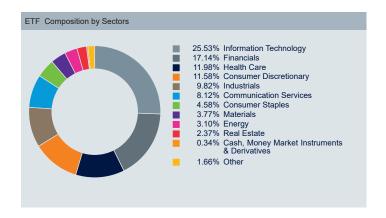
DWS Investments UK Limited 21 Moorfields London EC2Y 9DB United Kingdom

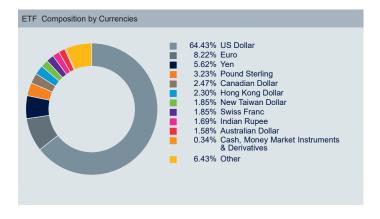
Hotline: +44 (0)20 7547 1747 Website: www.Xtrackers.com E-Mail: Xtrackers@dws.com

MSCI AC World ESG Screened UCITS ETF

Source: DWS Figures may not always add up to 100.00% due to rounding







Additional Information

A Glossary of Terms is available at Xtrackers.com.

ETF performance is shown on NAV basis, net of fees and index replication costs. Index performance is calculated on a total return basis. On restructuring event dates, index values are re-based to match the index level of the previous index. Volatility is calculated since launch of the share class.

This document is intended for information purposes only and does not create any legally binding obligations on the part of DWS Group GmbH & Co. KGaA and/or its affiliates (DWS)

This document has been prepared without consideration of the investment needs, objectives or financial circumstances of any investor. Without limitation, this document does not constitute an offer, an invitation to offer or a recommendation to enter into any transaction.

Before making an investment decision, investors need to consider, with or without the assistance of an investment adviser, whether the investments and strategies described or provided by DWS are appropriate in light of their particular investment needs, objectives and financial circumstances.

Information in this document has been obtained or derived from sources believed to be reliable and current. However, accuracy or completeness of the sources cannot be guaranteed.

Information in this document has been obtained or derived from sources believed to be reliable and current. However, accuracy or completeness of the sources cannot be guaranteed. This document is not directed to, or intended for distribution to or use by, any person or entity who is a citizen or resident of or located in any locality, state, country or other jurisdiction, including the United States, where such distribution, publication, availability or use would be contrary to law or regulation or which would subject DWS to any registration or licensing requirement within such jurisdiction. Persons into whose possession this document may come are required to inform themselves of, and to observe, such restrictions.

Xtrackers (IE) plc is an undertaking for collective investment in transferable securities (UCITS) in accordance with the applicable laws and regulations and set up as open-ended investment company with variable capital and segregated liability amongst its respective compartments.

Investors must buy and must usually sell shares in Xtrackers UCITS ETFs on a secondary market with the assistance of an intermediary (e.g. a stockbroker) and may incur fees for doing so. In addition, investors may pay more than the current net asset value when buying shares and may receive less than the current net asset value when selling them. Before making any investment decision, investors should refer to the Risk Factors in the Prospectus and Key Investor Information Document.

Tax treatment of the Xtrackers UCITS ETFs depends on the individual circumstances of each investor.

Xtrackers (IE) plc is incorporated in Ireland with registered number 393802 and has its registered office at 78 Sir John Rogerson's Quay, Dublin 2, Ireland. DWS Investment S.A. acts as the management company of Xtrackers (IE) plc. The Investment Company may decide to terminate the arrangements made for the marketing of this fund. Any investment decision in relation to a fund should be based solely on the latest version of the prospectus, the aud

© DWS Investments UK Limited, 2024. Authorised and regulated by the Financial Conduct Authority

Index Disclaimer

The funds or securities referred to herein are not sponsored, endorsed, or promoted by MSCI, and MSCI bears no liability with respect to any such funds or securities or any index on which such funds or securities are based. The Prospectus of Xtrackers MSCI AC World ESG Screened UCITS ETF contains a more detailed description of the limited relationship MSCI has with Xtrackers