

Marlborough Special Situations (Class P Acc [GBP])

July 2021

		en	C	h	m	a	rl	k
--	--	----	---	---	---	---	----	---

Benchmark	Mstar (IA) UK Smaller Cos
IA sector	UK Smaller Companies

Identification Codes

Sedol code	B907GH2
Mex code	FMCIAL
ISIN code	GB00B907GH23

Fund Overview

Bid 2533.47p
Offer 2533.47p (01/07/2021)
0.28%
£1652.5m
141
66.95%

Charges

Initial charge	0.00%
Exit charge	None
Performance fees	No
Ongoing Charges	0.80%

Fund Background

Unit Trust 31/12/2012
31/12/2012
£0.50
Pound Sterling
United Kingdom
Yes
Yes

Dealing

Settlement period: buy	4 days
Settlement period: sell	4 days
Pricing basis	Forward

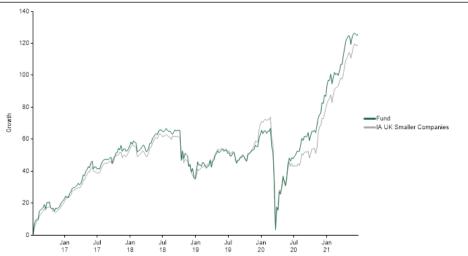
Distribution Dates

Ex dividend date(s)	Income payment date (s)
20th December	20th February
20th June	20th August

Aims

The aim of the Fund is to provide capital growth, that is, to increase the value of your investment, however, there is no certainty this will be achieved.

Performance



Cumulative Performance (%)

	1 year	3 years	5 years	10 years
Fund	52.82%	36.31%	123.37%	281.27%
Sector	50.86%	32.51%	111.54%	217.47%
Rank	23/49	24/47	23/45	13/41
Quartile	2	2	2	2

Discrete Performance (%) - to last month end

	06/20 to 06/21	06/19 to 06/20	06/18 to 06/19	06/17 to 06/18	06/16 to 06/17
Fund	52.82%	-2.22%	-8.78%	17.02%	40.04%

Fund Managers





Name: Eustace Santa Barbara

Manager for: 6 yrs, 10 mths

0 yrs, 6 mths

Ratings

Morningstar Rating



★★★★ Group Details

Group address	Marlborough House, 59 Chorley New Road, Bolton, BL1 4QP
Group telephone	0808 145 2500
Dealing telephone	0808 145 2501
Email	enquiries@marlboroughfunds.com
Homepage	www.marlboroughfunds.com
Fax number	01204 533045

The past is not necessarily a guide to future performance. Investments and the income derived from them can fall as well as rise and the investor may not get back the amount originally invested. Data accurate as of 01/07/2021. Source: Morningstar, bid-bid, net income reinvested. The Elite Rating™ system is proprietary to FundCalibre Ltd, but should not be taken as a recommendation. Factsheet produced by FundsLibrary.



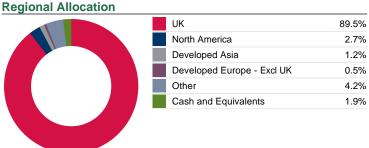
Marlborough Special Situations (Class P Acc [GBP])

July 2021

Top	10	Ho	ldir	ngs
-----	----	----	------	-----

Name	% Weight	Country	Sector
1 SCA INVESTMENTS LTD	2.9	Non-Classified	Non-Classified
2 S4 CAPITAL	2.9	United Kingdom	Consumer Discretionary
3 FUTURE	2.7	United Kingdom	Consumer Discretionary
4 WATCHES OF SWITZERLAND GROUP	2.5	United Kingdom	Consumer Discretionary
5 DRAPER ESPRIT	2.4	United Kingdom	Financials
6 NCC GROUP	2.3	United Kingdom	Technology
7 CVS GROUP	2.3	United Kingdom	Consumer Discretionary
8 RWS HLDGS	2.2	United Kingdom	Industrials
9 CARETECH HLDGS	2.1	United Kingdom	Health Care
10 DX (GROUP)	2.0	United Kingdom	Industrials



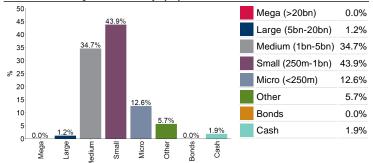


Industry Sector Breakdown

Equities	
Consumer Discretionary	33.6%
Industrials	23.0%
Technology	9.3%
Health Care	7.0%
Financials	4.8%
Basic Materials	4.7%
Telecommunications	2.1%
Energy	0.7%

Energy	0.7%
Bonds	
Others	
Consumer Staples	5.2%
Non-Classified	4.0%
Real Estate	3.7%
Cash and Equivalents	1.9%





Top Country Weightings

United Kingdom	90.2%
United States	2.5%
Singapore	1.0%
Ireland	0.5%
Canada	0.2%
Hong Kong	0.2%
Other	3.5%
Cash	1.9%

From 30 April 2021, the Ongoing Charge calculation has been extended to include, where relevant, charges incurred by closed-ended vehicles such as investment trusts. The value of investments and the income from them may fall as well as rise and you may not get back the amount you originally invested. The Fund invests in smaller companies which carry a higher degree of risk than larger companies. The shares of smaller companies may be less liquid and their performance more volatile over shorter time periods. The Fund invests mainly in the UK. Therefore it may be more vulnerable to market sentiment in that country. You are required to read the Key Investor Information Document (KIID) before making an investment. The KIID and prospectus for all funds are available free of charge at www.marlboroughfunds.com or by calling 0808 145 2500. This fact sheet may contain FTSE data. Source: FTSE International Limited ("FTSE") © FTSE 2021. "FTSE®" is a trade mark of the London Stock Exchange Group companies and is used by FTSE International Limited under licence. All rights in the FTSE indices and / or FTSE ratings vest in FTSE and/or its licensors. Neither FTSE nor its licensors accept any liability for any errors or omissions in the FTSE indices and / or FTSE ratings or underlying data. No further distribution of FTSE Data is permitted without FTSE's express written consent. Data accurate as of 01/07/2021. Factsheet produced by FundsLibrary.