Unilever H1 2023 Results

HEIN SCHUMACHER & GRAEME PITKETHLY

25 JUL 2023











Safe harbour statement

This document may contain forward-looking statements, including 'forward-looking statements' within the meaning of the United States Private Securities Litigation Reform Act of 1995. Words such as 'will', 'aim', 'expects', 'anticipates', 'intends', 'looks', 'believes', 'vision', or the negative of these terms and other similar expressions of future performance or results, and their negatives, are intended to identify such forward-looking statements. Forward-looking statements also include, but are not limited to, statements and information regarding the Unilever Group's (the 'Group') emissions reduction targets and other climate change related matters (including actions, potential impacts and risks associated therewith). These forward-looking statements are based upon current expectations and assumptions regarding anticipated developments and other factors affecting the Group. They are not historical facts, nor are they guarantees of future performance or outcomes.

Because these forward-looking statements involve risks and uncertainties, there are important factors that could cause actual results to differ materially from those expressed or implied by these forward-looking statements. Among other risks and uncertainties, the material or principal factors which could cause actual results to differ materially are: Unilever's global brands not meeting consumer preferences; Unilever's ability to innovate and remain competitive; Unilever's investment choices in its portfolio management; the effect of climate change on Unilever's business; Unilever's ability to find sustainable solutions to its plastic packaging; significant changes or deterioration in customer relationships; the recruitment and retention of talented employees; disruptions in our supply chain and distribution; increases or volatility in the cost of raw materials and commodities; the production of safe and high quality products; secure and reliable IT infrastructure; execution of acquisitions, divestitures and business transformation projects; economic, social and political risks and natural disasters; financial risks; failure to meet high and ethical standards; and managing regulatory, tax and legal matters. A number of these risks have increased as a result of the Russia/Ukraine war.

These forward-looking statements speak only as of the date of this document. Except as required by any applicable law or regulation, the Group expressly disclaims any obligation or undertaking to release publicly any updates or revisions to any forward-looking statements contained herein to reflect any change in the Group's expectations with regard thereto or any change in events, conditions or circumstances on which any such statement is based.

Further details of potential risks and uncertainties affecting the Group are described in the Group's filings with the London Stock Exchange, Euronext Amsterdam and the US Securities and Exchange Commission, including in the Unilever Annual Report and Accounts 2022 and the Annual Report on Form 20-F 2022.

Unilever H1 2023 Results

HEIN SCHUMACHER









Unilever CEO: first impressions









Unilever H1 2023 Results

GRAEME PITKETHLY









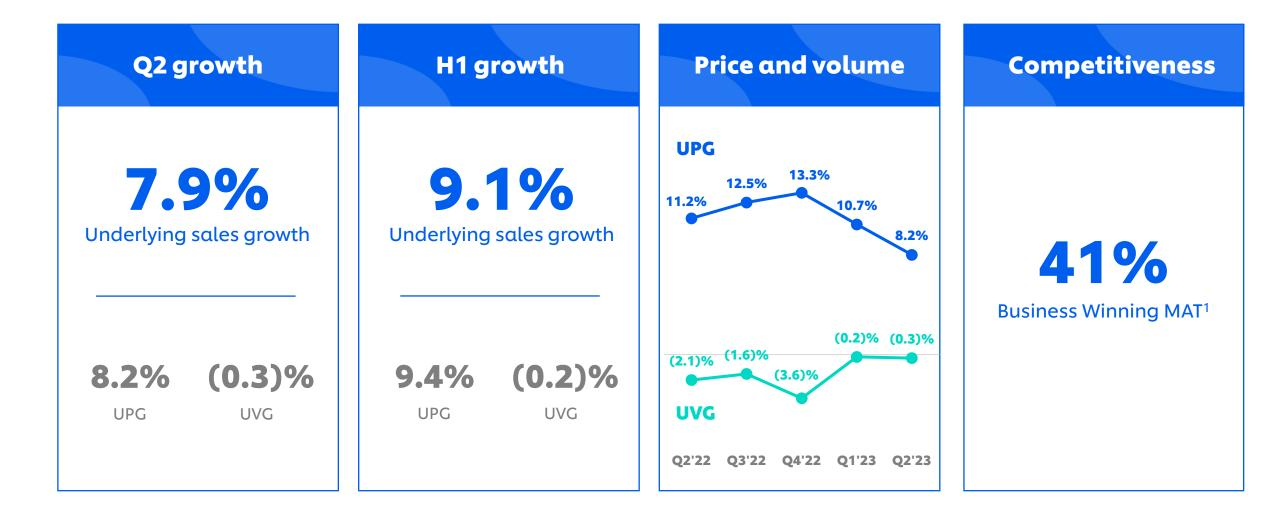
Continued growth across all Business Groups

Growth remains price driven with volumes stable

Gross margin improving. Brand & marketing investment increased

New organisation driving sharper strategies and choices







Business Winning measure at 41%, impacted by three factors



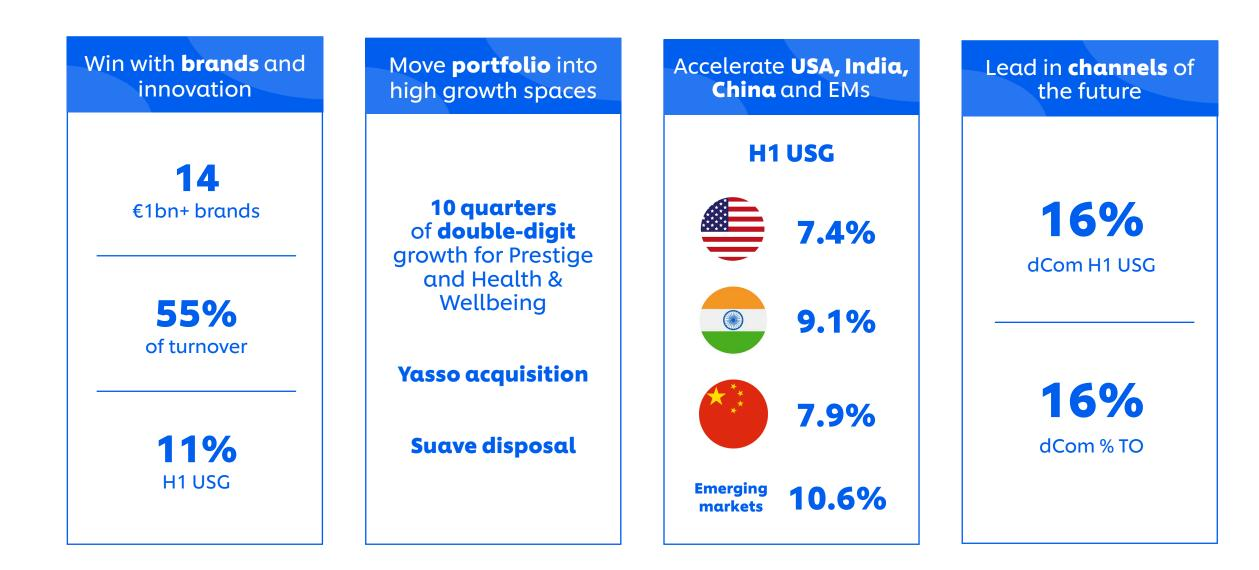
Focused on building back to 50%+ from here and continuing to grow above market for strategic business not in the measure (15% of turnover)





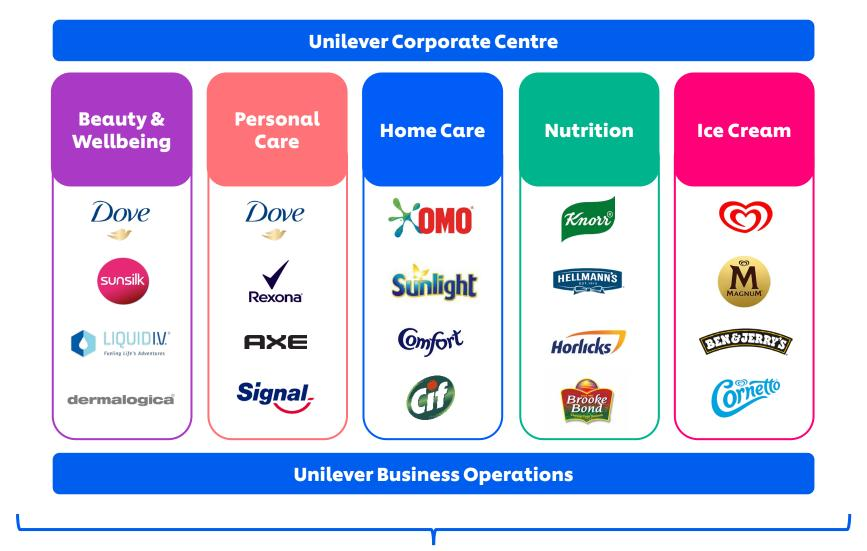


Continued strategic progress





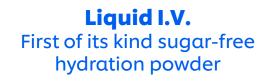
New organisation driving sharper strategies and choices



Clearer priorities, executed at speed



Innovation driving growth in our big brands





Omo Winning formula in plastic-free packaging



Axe World-class fragrance driving premiumisation



Hellmann's Extension into fast-growing intense flavour segment



Magnum Continued premiumisation and indulgence



Vaseline Extends into anti-aging segment



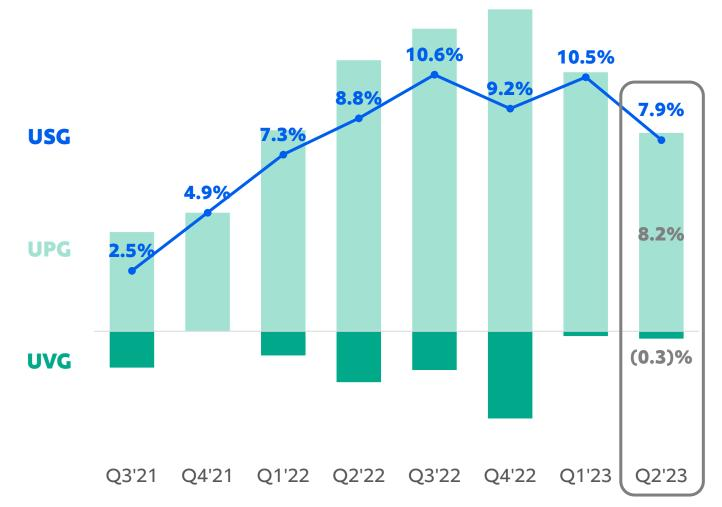
Underlying sales growth



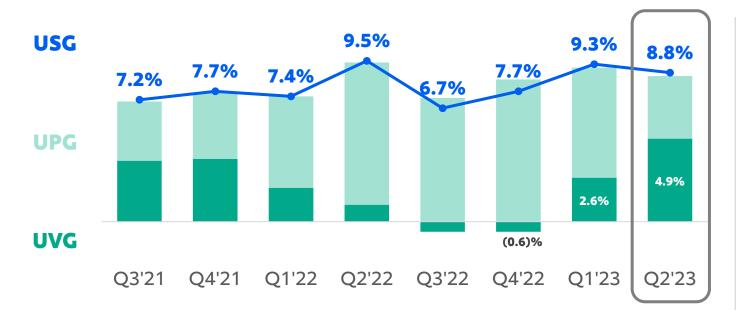
• Price growth continues to moderate

• Volume growth remains resilient

• Continued growth across all Business Groups, but with different price and volume dynamics



Beauty & Wellbeing



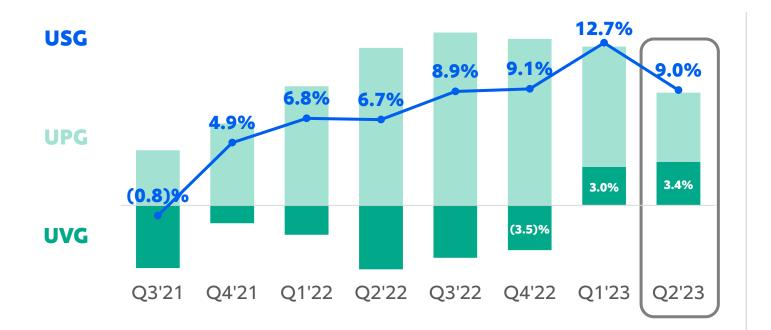
- Balanced price and volume
- Prestige Beauty and Health & Wellbeing grew doubledigit
- Hair Care positive volume growth supported by Sunsilk and TRESemmé relaunches
- Core Skin Care grew mid-single digits with Vaseline extending innovation into pro-age and SPF segments





Personal Care

10.8%	3.2%	7.3%
H1 USG	H1 UVG	H1 UPC

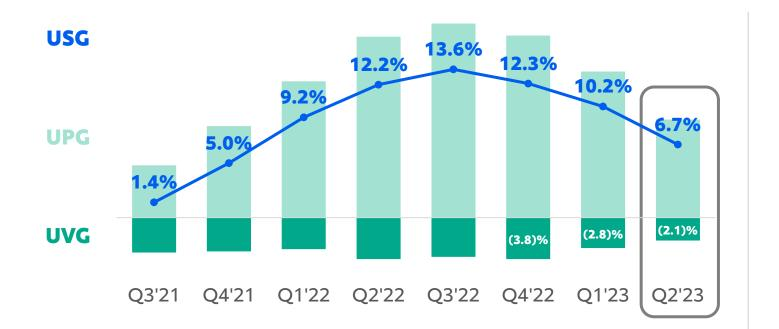


- Volume growth positive for a second quarter
- Deodorants grew double-digit driven by Rexona
- Skin Cleansing grew well led by Latin America and South Asia






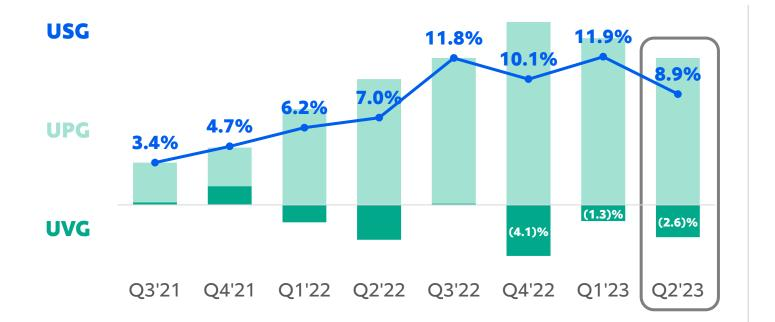
Home Care



- Volume closely managed and recovering
- In Europe, OMO (Persil) rolled out capsules with plastic-free packaging
- Home & Hygiene grew mid-single digit driven by Dishwash



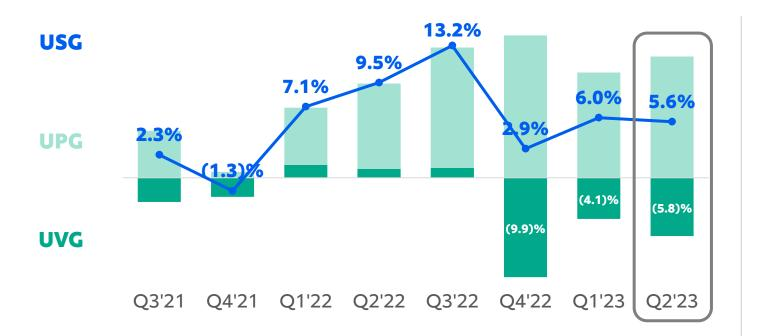




- Scratch Cooking growth was price-led with negative volume, particularly in Europe and North America
- Unilever Food Solutions grew strongly with China back to double-digit growth in Q2
- Dressings grew double-digit supported by spicy mayo innovation and Superbowl campaign

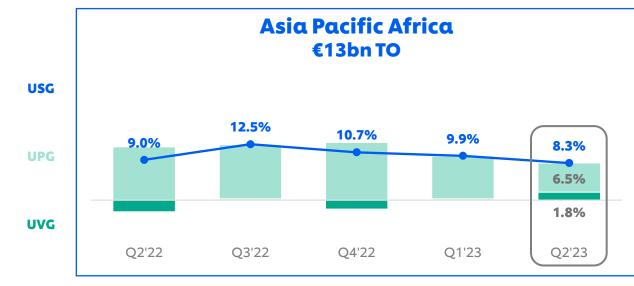


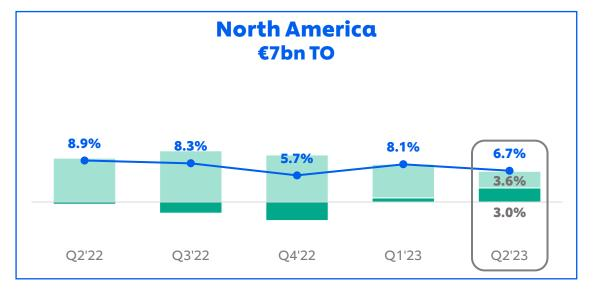




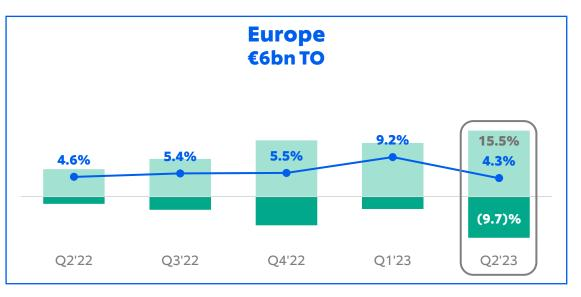
- Out-of-home grew double-digit through price and volume, continuing to recover post-pandemic
- In-home grew low-single digit in weak markets with lower consumption and down-trading to value brands and private label



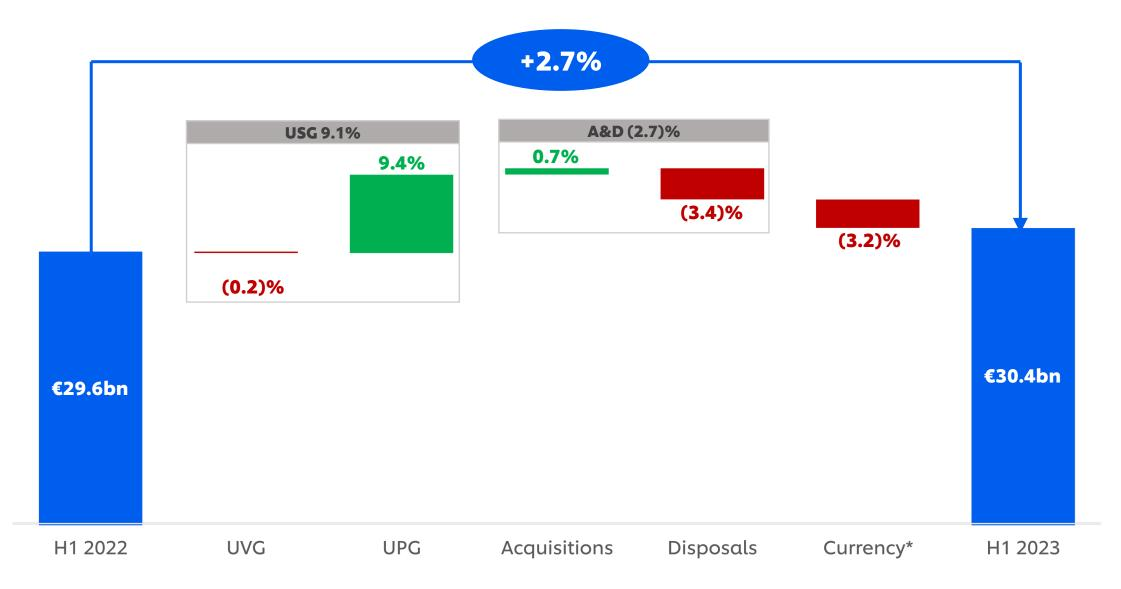




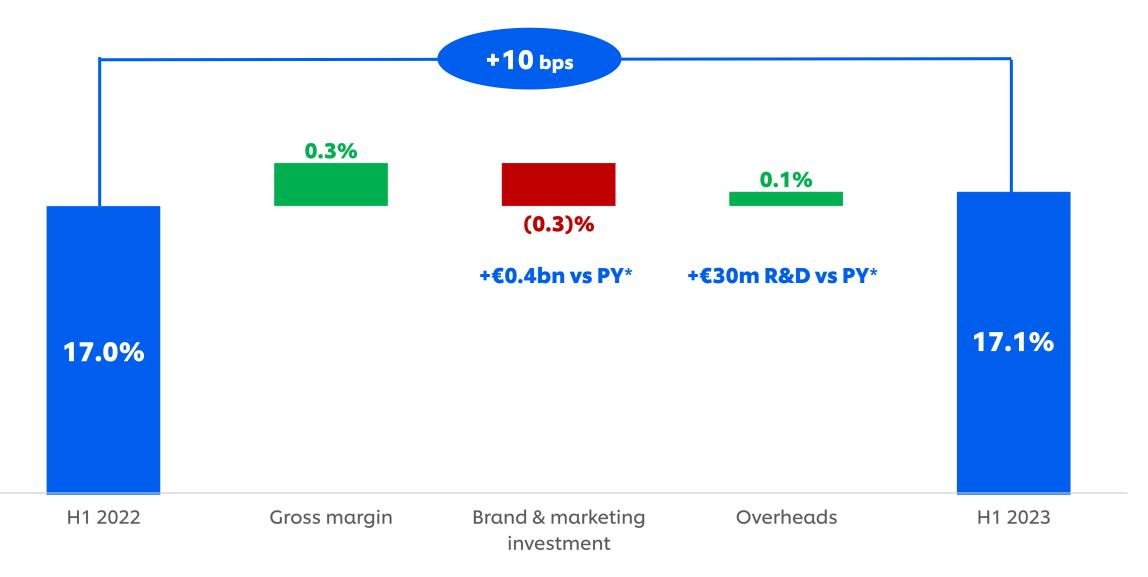






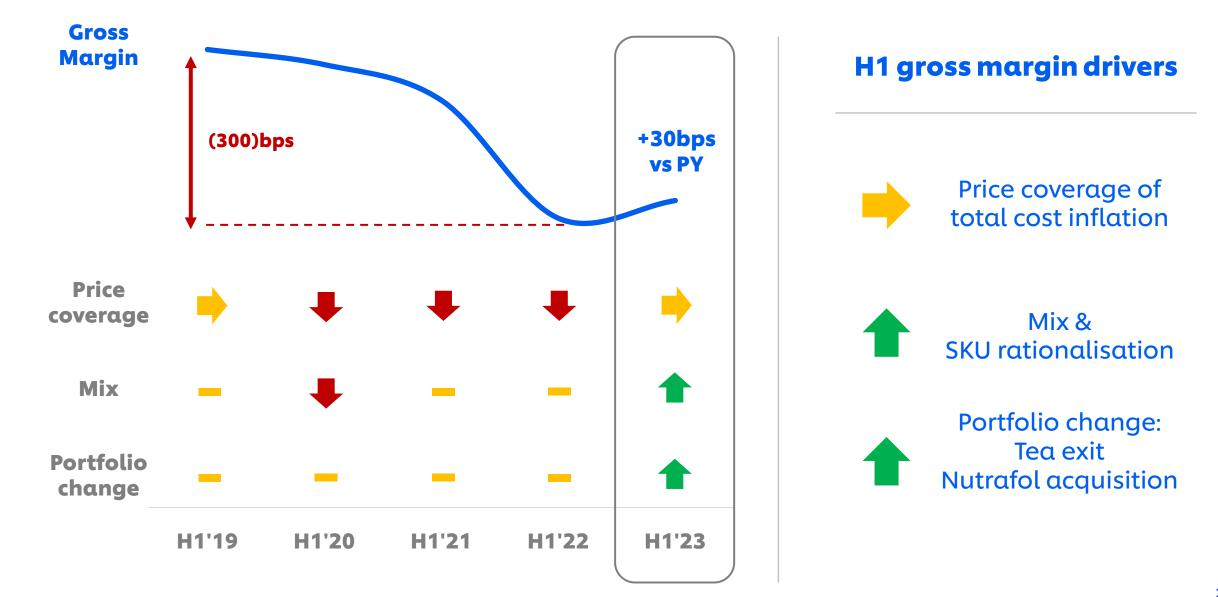




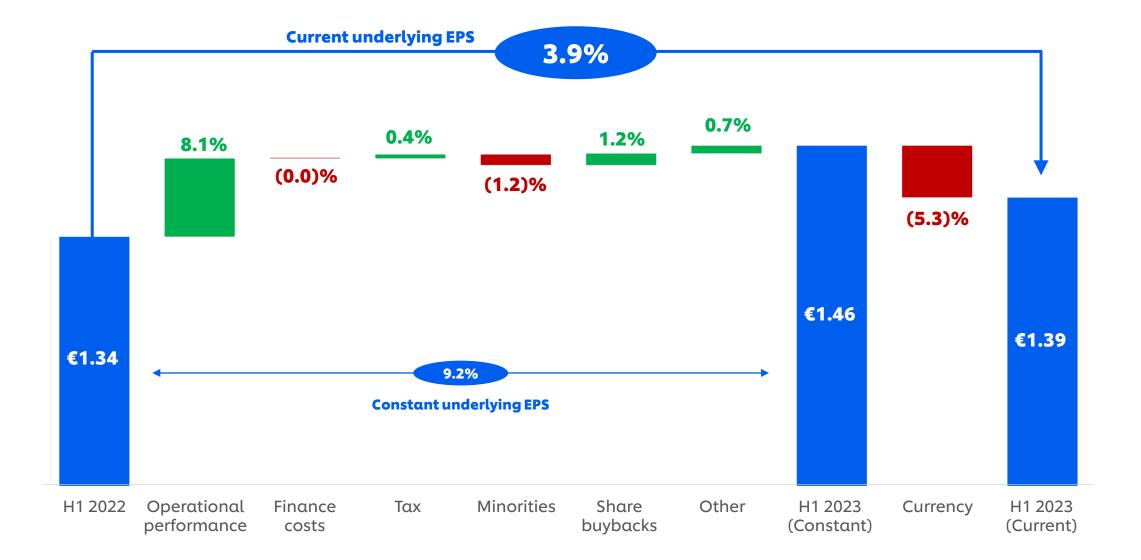




Gross margin begins to build back



H1 2023: Underlying earnings per share

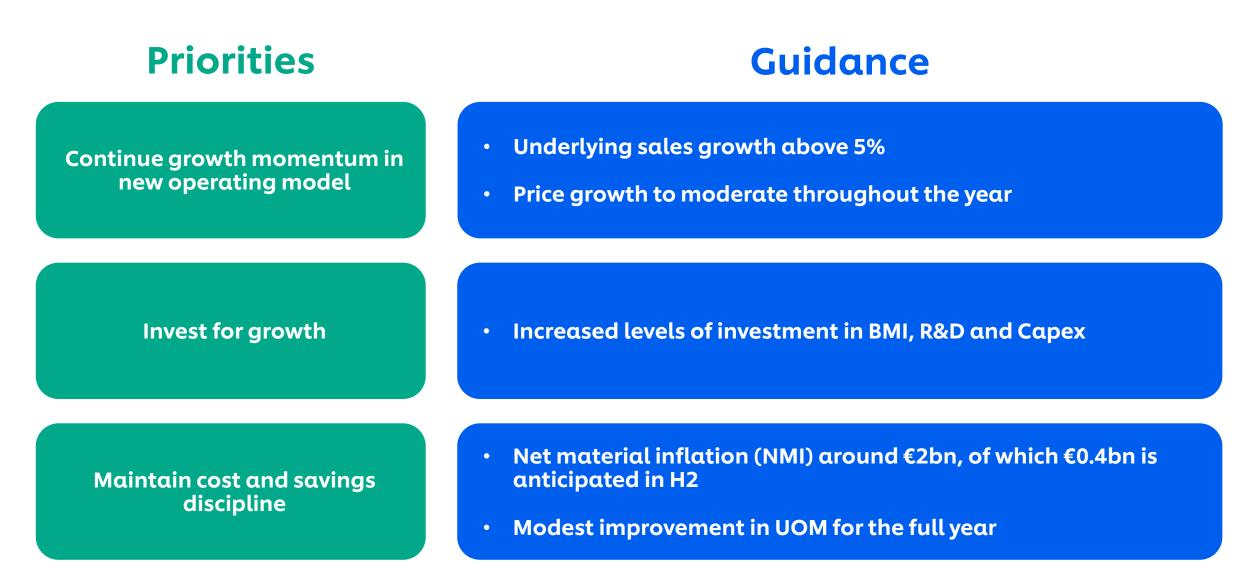




Capital allocation

Operational investment	Portfolio shaping	Capital returns
BMI +€0.4bn* in H1	Suave disposal	Attractive dividend
R&D +€30m* in H1		Third Tranche
Capex ca. 3% for FY	Yasso acquisition	€750m of share buyback completed





Q&A





