

This factsheet is as at 28 March 2024 unless otherwise specified.

## Xtrackers II Global Government Bond UCITS ETF 5C

a sub fund of Xtrackers II

- Direct investment in government bonds from global developed market
- Investment grade bonds only
- Currency hedged share class(es) available

# Reference Index key features

The FTSE World Government Bond Index - Developed Markets in EUR terms aims to reflect the performance of the following market:

- Fixed rate debt issued by governments of developed countries
- Exposure across the whole yield curve (minimum time to maturity of 1 year)
- Investment grade bonds only

Additional information on the Index and the general methodology behind the FTSE Russel indices can be found on FTSE Russel Index website (https://www.yieldbook.

Fund information	
ISIN	LU0908508731
Share class currency	EUR
Fund Currency	EUR
Fund launch date	20 October 2008
Share class launch date	14 August 2013
Domicile	Luxembourg
Portfolio Methodology	Direct Replication
Sub-Portfolio Manager	DWS Investments UK Ltd
Investment Manager	DWS Investment GmbH
Custodian	State Street Bank International GmbH, Luxembourg Branch
All-in fee <sup>1</sup>	0.20% p.a.
Income treatment	Capitalising
NAV per Share	EUR 222.17
Total Fund Assets	EUR 2.58 Billion
Total Shares Outstanding	1.51 Million
Reporting Fund	Yes
Annual security lending return <sup>2</sup>	0.0196%

<sup>&</sup>lt;sup>2</sup> Based on annual revenue from securities lending divided by average fund AuM over the past year or since the fund

started securities lending (if less than one year ago)	

Listing and trading information			
Exchange	Bloomberg Ticker	Reuters RIC	Trading Currency
Xetra	XG7S GY	XG7S.DE	EUR
London Stock Exchange	XG7S LN	XG7S.L	GBp
London Stock Exchange	XGGB LN	XGGB.L	USD
SIX Swiss Exchange	XG7S SW	XG7S.S	CHF
Italian Stock Exchange	XG7S IM	XG7S.MI	EUR

Cumulative performance figures	i					
	1 Month	3 Months	6 Months	1 Year	3 Years	Annualised Volatility
Share Class	0.68%	-0.45%	3.33%	-0.70%	-11.09%	6.01%
Index	0.69%	-0.41%	3.40%	-0.54%	-10.61%	5.93%
Tracking Difference	-0.01%	-0.04%	-0.07%	-0.16%	-0.49%	-
Tracking Error	0.02%	0.01%	0.02%	0.02%	0.02%	-

Calendar year performance figures						
	2019	2020	2021	2022	2023	YTD
Share Class	7.73%	0.99%	-0.07%	-13.49%	1.41%	-0.45%
Index	7.97%	1.20%	0.13%	-13.31%	1.57%	-0.41%
Tracking Difference	-0.24%	-0.21%	-0.20%	-0.18%	-0.16%	-0.04%
Tracking Error	0.03%	0.02%	0.03%	0.02%	0.02%	0.01%

### **Key Risks**

- -The value of your investment may go down as well as up and past performance does not predict future returns. Investor capital may be at risk up to a total loss.
- The Fund is exposed to the currency markets which may be highly volatile. Large price swings can occur in such markets within very short periods and may result in your investment suffering a loss.
- Bonds are exposed to credit risk and interest rate risk. There is a risk that the bond issuer may be unable to pay interest or repay the bond principal, resulting in your investment suffering a loss. If interest rates rise, typically the value of the bond will fall, which could also affect the value of your investment.



Source: DWS, Index Provider

\*Restructuring event(s): 10 April 2017 to date Index: FTSE World Government Bond Index - Developed Markets in EUR terms | Performance shown: ETF NAV (EUR) vs index (EUR).

14 August 2013 to 10 April 2017 Index: DB Global Investment Grade Government Unhedged Index | Performance shown: ETF NAV (EUR) vs index (EUR). Index performance, Tracking Error and Tracking Difference calculations were reset on 10 April 2017.

Rolling performance figures											
	3/14 - 3/15	3/15 - 3/16	3/16 - 3/17	3/17 - 3/18	3/18 - 3/19	3/19 - 3/20	3/20 - 3/21	3/21 - 3/22	3/22 - 3/23	3/23 - 3/24	Since launch
Share Class	22.62%	-0.27%	2.78%	-5.97%	7.71%	8.73%	-5.32%	-2.84%	-7.85%	-0.70%	1.34%
Index	-	-	-	-	7.93%	8.94%	-5.11%	-2.65%	-7.67%	-0.54%	-
Tracking Difference	-	-	-	-	-0.22%	-0.20%	-0.21%	-0.19%	-0.18%	-0.16%	-
Tracking Error	-	-	-	-	0.05%	0.02%	0.03%	0.02%	0.02%	0.02%	-

Past performance does not predict future returns.



This factsheet is as at 28 March 2024 unless otherwise specified.

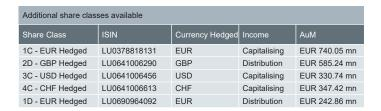
Top 10 ETF constituents		
Security	ISIN	Weight
BBG01JZY4GQ6 UNITED STATES TREAS NTS 11/33	US91282CJJ18	0.49%
BBG01HQWRSG4 UNITED STATES TREAS 03875 33 8/33	US91282CHT18	0.44%
BBG01BC373F4 US TREASURY NOTES 32 4.0 11/32	US91282CFV81	0.41%
BBG01773LMG0 UNITED STATES TREAS 02875 32 5/32	US91282CEP23	0.39%
TREASURY NOTE/15.02.33	US91282CGM73	0.39%
BBG0121BH241 T 1.25 08/15/31 8/31	US91282CCS89	0.39%
BBG00WHMH2P2 T 0.625 08/15/30 8/30	US91282CHC82	0.39%
BBG013BNT3Y4 WI TREASURY SEC. 11/31	US91282CDJ71	0.38%
BBG0152KF7T7 United States of America 2/32	US91282CDY49	0.38%
BBG010SWJ5N0 WI TREASURY NOTE 5/31	US91282CCB54	0.37%

ETF Fundamentals	
ETF Yield To Maturity	3.49%
ETF Yield To Worst	3.49%
ETF Effective Duration	7.42
ETF Modified Duration	7.40
Number of Securities in the Fund	1,150

Source: DWS

Index information	
Index Name	FTSE World Government Bond Index - Developed Markets in EUR terms
Index Provider	FTSE Fixed Income LLC
Bloomberg Symbol	CFIIWDEU
Index Type	Total Return Gross
Index Base Currency	EUR
Index Rebalance Frequency	Monthly

Source: Index Provider



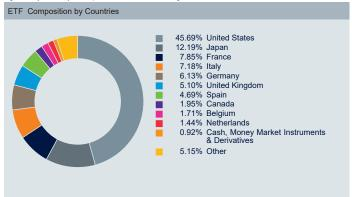
### **Further information on Xtrackers**

DWS Investments UK Limited 21 Moorfields London EC2Y 9DB United Kingdom

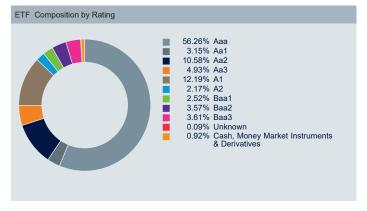
Hotline: +44 (0)20 7547 1747 Website: www.Xtrackers.com E-Mail: Xtrackers@dws.com

### Global Government Bond UCITS ETF

Source: DWS; Moody's Figures may not always add up to 100.00% due to rounding







### **Additional Information**

A Glossary of Terms is available at Xtrackers.com.

ETF performance is shown on NAV basis, net of fees and index replication costs. Index performance is calculated on a total return basis. On restructuring event dates, index values are re-based to match the index level of the previous index. Volatility is calculated since launch of the share class.

This document is intended for information purposes only and does not create any legally binding obligations on the part of DWS Group GmbH & Co. KGaA and/or its affiliates (DWS)

This document has been prepared without consideration of the investment needs, objectives or financial circumstances of any investor. Without limitation, this document does not constitute an offer, an invitation to offer or a recommendation to enter into any transaction.

Before making an investment decision, investors need to consider, with or without the assistance of an investment adviser, whether the investments and strategies described or provided by DWS are appropriate in light of their particular investment needs, objectives and financial circumstances.

Information in this document has been obtained or derived from sources believed to be reliable and current. However, accuracy or completeness of the sources cannot be guaranteed.

Information in this document has been obtained or derived from sources believed to be reliable and current. However, accuracy or completeness of the sources cannot be guaranteed. This document is not directed to, or intended for distribution to or use by, any person or entity who is a citizen or resident of or located in any locality, state, country or other jurisdiction, including the United States, where such distribution, publication, availability or use would be contrary to law or regulation or which would subject DWS to any registration or licensing requirement within such jurisdiction not currently met within such jurisdiction. Persons into whose possession this document may come are required to inform themselves of, and to observe, such restrictions.

Xtrackers II is an undertaking for collective investment in transferable securities (UCITS) in accordance with the applicable laws and regulations and set up as open-ended investment company

Xtrackers II is an undertaking for collective investment in transferable securities (UCITS) in accordance with the applicable laws and regulations and set up as open-ended investment company with variable capital and segregated liability amongst its respective compartments. Investors must buy and must usually sell shares in Xtrackers UCITS ETFs on a secondary market with the assistance of an intermediary (e.g. a stockbroker) and may incur fees for doing so. In addition, investors may pay more than the current net asset value when buying shares and may receive less than the current net asset value when selling them. Before making any investment decision, investors should refer to the Risk Factors in the Prospectus and Key Investor Information Document.

Tax treatment of the Xtrackers UCITS ETFs depends on the individual circumstances of each investor.

Xtrackers II is incorporated in the Grand Duchy of Luxembourg, is registered with the Luxembourg Trade and Companies' Register under number B-124.284 and has its registered office at 49, avenue J.F. Kennedy, L-1855 Luxembourg. DWS Investment S.A. acts as the management company of Xtrackers II. The Investment Company may decide to terminate the arrangements made for the marketing of this fund.

A summary of investor rights is available at www.etf.dws.com under "About Us – How to Complain?".

PAST PERFORMANCE DOES NOT PREDICT FUTURE RETURNS.

© DWS Investments UK Limited, 2024. Authorised and regulated by the Financial Conduct Authority.

### Index Disclaimer

The Fund is not sponsored, endorsed, sold or promoted by FTSE Fixed Income LLC. FTSE Fixed Income LLC gives no warranties regarding the index data, is not responsible for any errors or omissions therein or the results obtained from its use, and shall not be liable for any damages arising out of any use of such data.