This factsheet is as at 28 March 2024 unless otherwise specified.

Xtrackers Euro Stoxx 50 Short Daily Swap UCITS ETF 1C

a sub fund of Xtrackers

At a Glance

- Inverse Exposure to Eurozone Equities
- Short exposure to the top 50 blue chip Eurozone stocks

Fund information						
ISIN	LU0292106753					
Share class currency	EUR					
Fund Currency	EUR					
Fund launch date	05 June 2007					
Domicile	Luxembourg					
Portfolio Methodology	Substitute Basket + Swap					
Sub-Portfolio Manager	DWS Investments UK Ltd					
Investment Manager	DWS Investments UK Ltd					
Custodian	State Street Bank International GmbH, Luxembourg Branch					
All-in fee ¹	0.40% p.a.					
Income treatment	Capitalising					
Active swap counterparties	BNP Paribas					
NAV per Share	EUR 6.52					
Total Fund Assets	EUR 45.82 Million					
Total Shares Outstanding	7.03 Million					
Reporting Fund	Yes					

¹ Please see additional information / Glossary.

Reference Index key features

The Euro STOXX 50® Short Index aims to reflect the performance of the following market:

- 1x Short exposure to Eurozone blue chip companies listed in EUR in Eurozone countries
- Short exposure to 50 largest and most liquid companies
- Weighted by free-float adjusted market capitalisation
- Quarterly index review, largest component is capped at 10%

Additional information on the index, selection and weighting methodology is available at www.stoxx.com

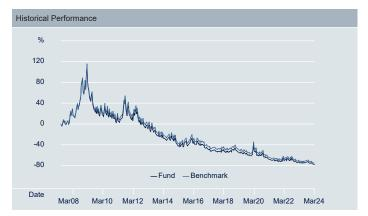
Key Risks

- —The value of your investment may go down as well as up and past performance does not predict future returns. Investor capital may be at risk up to a total loss.
- —The value of an investment in shares will depend on a number of factors including, but not limited to, market and economic conditions, sector, geographical region and political events.
- —The Fund is exposed to market movements in a single country or region which may be adversely affected by political or economic developments, government action or natural events that do not affect a fund investing in broader markets.
- —The Fund will enter into a derivative with a counterparty. If the counterparty fails to make payments (for example, it becomes insolvent) this may result in your investment suffering a loss.
- The Index is constructed to track the performance of a negative (known as a short) position on the Underlying Index, meaning that the level of the Index should rise when the Underlying Index falls and fall when the Underlying Index rises. The Index is designed to do this on a daily basis only which should not be equated with seeking a short position for periods longer than a day. The performance of the Fund over periods longer than one day may not be inversely proportional or symmetrical with the returns of the Underlying Index.

Listing and trading information			
Exchange	Bloomberg Ticker	Reuters RIC	Trading Currency
Xetra	XSSX GY	XSSX.DE	EUR
London Stock Exchange	XSSX LN	XSSX.L	GBp
Stuttgart Stock Exchange	XSSX GS	XSSX.SG	EUR
Italian Stock Exchange	XSSX IM	XSSX.MI	EUR
BX Berne eXchange	XSSX BW	XSSX.BN	CHF

Cumulative performance figures							
	1 Month	3 Months	6 Months	1 Year	3 Years	Annualised Volatility	
Share Class	-3.65%	-9.93%	-15.75%	-12.95%	-31.25%	22.47%	
Index	-3.67%	-9.99%	-15.79%	-13.00%	-31.33%	22.22%	
Tracking Difference	0.03%	0.05%	0.05%	0.05%	0.09%	-	
Tracking Error	0.04%	0.04%	0.04%	0.04%	0.04%	-	

Calendar year performance figure	alendar year performance figures					
	2019	2020	2021	2022	2023	YTD
Share Class	-25.18%	-8.51%	-22.10%	3.61%	-15.27%	-9.93%
Index	-25.10%	-8.47%	-22.12%	3.57%	-15.26%	-9.99%
Tracking Difference	-0.08%	-0.04%	0.02%	0.04%	-0.00%	0.05%
Tracking Error	0.02%	0.03%	0.03%	0.04%	0.04%	0.04%



Source: DWS, Index Provider

Rolling performance figures											
	3/14 - 3/15	3/15 - 3/16	3/16 - 3/17	3/17 - 3/18	3/18 - 3/19	3/19 - 3/20	3/20 - 3/21	3/21 - 3/22	3/22 - 3/23	3/23 - 3/24	Since launch
Share Class	-20.74%	10.28%	-21.79%	-1.86%	-6.08%	7.42%	-35.13%	-7.16%	-14.92%	-12.95%	-8.40%
Index	-20.13%	11.31%	-20.92%	-1.29%	-5.91%	7.51%	-35.10%	-7.20%	-14.94%	-13.00%	-7.82%
Tracking Difference	-0.61%	-1.04%	-0.87%	-0.57%	-0.16%	-0.09%	-0.03%	0.04%	0.02%	0.05%	-0.15%
Tracking Error	0.03%	0.05%	0.04%	0.03%	0.02%	0.02%	0.03%	0.03%	0.04%	0.04%	0.08%

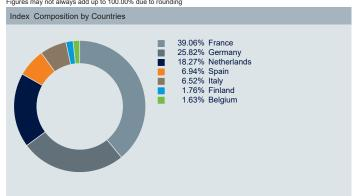
Past performance does not predict future returns.



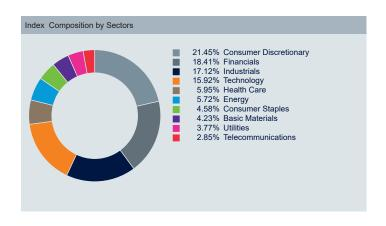
This factsheet is as at 28 March 2024 unless otherwise specified.

Top 10 index constituents		
Issuer	ISIN	Weight
ASML HOLDING ORD	NL0010273215	8.63%
LVMH MOET HENNESSY LOUIS VUITT	FR0000121014	5.90%
TOTALENERGIES SE ORD	FR0000120271	4.62%
SAP SE ORD	DE0007164600	4.45%
SIEMENS ORD	DE0007236101	3.94%
L OREAL S.A.	FR0000120321	3.42%
SCHNEIDER ELECTRIC SE	FR0000121972	3.24%
SANOFI SA ORD	FR0000120578	3.19%
ALLIANZ	DE0008404005	3.03%
AIR LIQUIDE ORD	FR0000120073	2.88%

Euro STOXX 50® Short Index Source: Index provider as at 29 December 2023 Figures may not always add up to 100.00% due to rounding



Index information	
Index Name	Euro STOXX 50® Short Index
Index Provider	STOXX Ltd.
Bloomberg Symbol	SX5TS
Index Type	Total Return Gross
Index Base Currency	EUR
Number of Index constituents	50
Dividend Yield	2.98%
Index PE Ratio (Trailing)	14.59
Index PE Ratio (Forward)	12.99





Further information on Xtrackers

DWS Investments UK Limited 21 Moorfields London EC2Y 9DB United Kingdom

Hotline: +44 (0)20 7547 1747 Website: www.Xtrackers.com E-Mail: Xtrackers@dws.com

Additional Information

A Glossary of Terms is available at Xtrackers.com.

ETF performance is shown on NAV basis, net of fees and index replication costs. Index performance is calculated on a total return basis. Volatility is calculated since launch of the share class.

Disclaimer

This document is intended for information purposes only and does not create any legally binding obligations on the part of DWS Group GmbH & Co. KGaA and/or its affiliates (DWS).

This document has been prepared without consideration of the investment needs, objectives or financial circumstances of any investor. Without limitation, this document does not constitute an offer, an invitation to offer or a recommendation to enter into any transaction.

Before making an investment decision, investors need to consider, with or without the assistance of an investment adviser, whether the investments and strategies described or provided by DWS are appropriate in light of their particular investment needs, objectives and financial circumstances.

Information in this document has been obtained or derived from sources believed to be reliable and current. However, accuracy or completeness of the sources cannot be guaranteed.

Information in this document has been obtained or derived from sources believed to be reliable and current. However, accuracy or completeness of the sources cannot be guaranteed. This document is not directed to, or intended for distribution to or use by, any person or entity who is a citizen or resident of or located in any locality, state, country or other jurisdiction, including the United States, where such distribution, publication, availability or use would be contrary to law or regulation or which would subject DWS to any registration or licensing requirement within such jurisdiction. Persons into whose possession this document may come are required to inform themselves of, and to observe, such restrictions.

Xtrackers is an undertaking for collective investment in transferable securities (UCITS) in accordance with the applicable laws and regulations and set up as open-ended investment company with variable capital and segregated liability amongst its respective compartments.

Investors must buy and must usually sell shares in Xtrackers UCITS ETFs on a secondary market with the assistance of an intermediary (e.g. a stockbroker) and may incur fees for doing so. In addition, investors may pay more than the current net asset value when buying shares and may receive less than the current net asset value when selling them. Before making any investment decision, investors should refer to the Risk Factors in the Prospectus and Key Investor Information Document.

Tax treatment of the Xtrackers UCITS ETFs depends on the individual circumstances of each investor.

Xtrackers is incorporated in the Grand Duchy of Luxembourg, is registered with the Luxembourg Trade and Companies' Register under number B-119.899 and has its registered office at 49, avenue J.F. Kennedy, L-1855 Luxembourg. DWS Investment S.A. acts as the management company of Xtrackers. The Investment Company may decide to terminate the arrangements made for the marketing of this fund.

Any investment of the Atrackers under share and share and several p

© DWS Investments UK Limited, 2024. Authorised and regulated by the Financial Conduct Authority.

Euro STOXX 50® Short Index is a registered trademark of Deutsche Börse AG. This financial instrument is neither sponsored nor promoted, distributed or in any other manner supported by Deutsche Börse AG (the "Licensor"). Neither the publication of the Index by the Licensor nor the granting of a license regarding the Index as well as the Index Trademark for the utilization in connection with the financial instrument or other securities or financial products, which derived from the Index, represents a recommendation by the Licensor for a capital investment or contains in any manner a warranty or opinion by the Licensor with respect to the attractiveness on an investment in this product.