

This factsheet is as at 28 March 2024 unless otherwise specified.

# Xtrackers Stoxx Global Select Dividend 100 Swap UCITS ETF 1D

## a sub fund of Xtrackers

### At a Glance

- Provides diversified exposure to global equities
- Provides diversified exposure to  $\overline{100}$  equities from global developed market s with historically high dividend payments
- Smart Beta Methodology

### Reference Index key features

The STOXX® Global Select Dividend 100 Return Index aims to reflect the performance of the following market:

- Companies from global developed market s with high dividend yields
- The 100 highest dividend paying stocks from the Stoxx Global indices
- Weighted by annual net dividend yield
- Annual index review, largest component is capped at 10%

Additional information on the index, selection and weighting methodology is available at www.stoxx.com

Fund information	
ISIN	LU0292096186
Share class currency	EUR
Fund Currency	EUR
Fund launch date	01 June 2007
Domicile	Luxembourg
Portfolio Methodology	Substitute Basket + Swap
Sub-Portfolio Manager	DWS Investments UK Ltd
Investment Manager	DWS Investments UK Ltd
Custodian	State Street Bank International GmbH, Luxembourg Branch
All-in fee <sup>1</sup>	0.50% p.a.
Income treatment	Distribution
Active swap counterparties	J.P. Morgan Securities plc
NAV per Share	EUR 27.36
Total Fund Assets	EUR 594.05 Million
Total Shares Outstanding	21.71 Million
Reporting Fund	Yes

<sup>&</sup>lt;sup>1</sup> Please see additional information / Glossary.

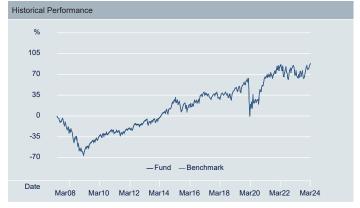
## **Key Risks**

- —The value of your investment may go down as well as up and past performance does not predict future returns. Investor capital may be at risk up to a total loss.
- —The value of an investment in shares will depend on a number of factors including, but not limited to, market and economic conditions, sector, geographical region and political events.
- —The Fund will enter into a derivative with a counterparty. If the counterparty fails to make payments (for example, it becomes insolvent) this may result in your investment suffering a loss.
- The Fund follows a rules-based strategy which will deviate from the overall market or parent index. Your investment is likely to be less diversified and there is no guarantee that the index's 'rules-based' strategy will be achieved.

Listing and trading information							
Exchange	Bloomberg Ticker	Reuters RIC	Trading Currency				
Xetra	XGSD GY	XGSD.DE	EUR				
London Stock Exchange	XGSD LN	XGSD.L	GBp				
London Stock Exchange	XGDD LN	XGDD.L	USD				
SIX Swiss Exchange	XGSD SW	XGSD.S	CHF				
Stuttgart Stock Exchange	XGSD GS	XGSD.SG	EUR				
Italian Stock Exchange	XGSD IM	XGSD.MI	EUR				

Cumulative performance figures	umulative performance figures								
	1 Month	3 Months	6 Months	1 Year	3 Years	Annualised Volatility			
Share Class	4.05%	3.00%	9.90%	9.60%	15.21%	15.74%			
Index	4.02%	2.95%	9.86%	9.53%	14.70%	15.48%			
Tracking Difference	0.02%	0.05%	0.04%	0.06%	0.51%	-			
Tracking Error	0.04%	0.04%	0.05%	0.05%	0.36%	-			

Calendar year performance figure	alendar year performance figures							
	2019	2020	2021	2022	2023	YTD		
Share Class	23.16%	-8.55%	22.60%	-1.39%	5.21%	3.00%		
Index	23.31%	-8.40%	22.80%	-1.90%	5.21%	2.95%		
Tracking Difference	-0.15%	-0.15%	-0.19%	0.51%	0.00%	0.05%		
Tracking Error	0.07%	0.11%	0.07%	0.63%	0.05%	0.04%		



Source: DWS, Index Provider

ling performance figures											
	3/14 - 3/15	3/15 - 3/16	3/16 - 3/17	3/17 - 3/18	3/18 - 3/19	3/19 - 3/20	3/20 - 3/21	3/21 - 3/22	3/22 - 3/23	3/23 - 3/24	Since launch
Share Class	29.04%	-7.12%	17.77%	-5.79%	10.75%	-20.79%	43.30%	11.61%	-5.80%	9.60%	3.83%
Index	29.42%	-6.83%	18.04%	-5.80%	11.08%	-20.70%	43.56%	11.76%	-6.30%	9.53%	3.84%
Tracking Difference	-0.38%	-0.29%	-0.27%	0.00%	-0.33%	-0.10%	-0.26%	-0.16%	0.50%	0.06%	-0.02%
Tracking Error	0.03%	0.03%	0.25%	0.04%	0.12%	0.07%	0.12%	0.06%	0.62%	0.05%	0.87%

Past performance does not predict future returns.

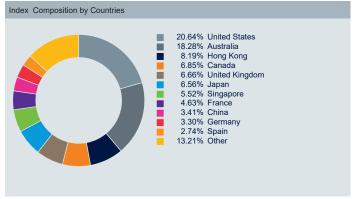


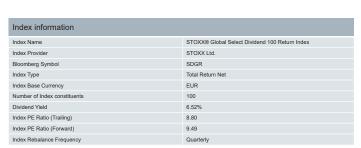
This factsheet is as at 28 March 2024 unless otherwise specified.

	op 10 index constituents						
	Issuer	ISIN	Weight				
	SITC INTERNATIONAL HOLDINGS LTD	KYG8187G1055	3.41%				
	MITSUI OSK LINES LTD	JP3362700001	2.82%				
	YANCOAL AUSTRALIA LTD	AU000000YAL0	2.63%				
	PACIFIC BASIN SHIPPING LTD	BMG684371393	2.52%				
	FORTESCUE METALS GROUP LTD	AU000000FMG4	2.32%				
	WOODSIDE ENERGY GROUP ORD	AU0000224040	2.06%				
	NEW HOPE CORPORATION LTD	AU000000NHC7	2.00%				
	JB HI-FI LTD	AU000000JBH7	1.96%				
	TAYLOR WIMPEY PLC	GB0008782301	1.79%				
	HARVEY NORMAN HOLDINGS LTD	AU000000HVN7	1.66%				

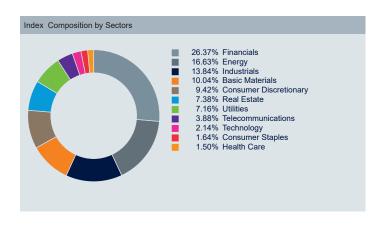
## STOXX® Global Select Dividend 100 Return Index

Source: Index provider as at 29 December 2023 Figures may not always add up to 100.00% due to rounding









## Index Composition by Currencies 19.65% US Dollar 16.83% Australian Dollar 16.28% Euro 11.60% Hong Kong Dollar 8.11% Pound Sterling 6.85% Canadian Dollar 6.56% Yen 5.52% Singapore Dollar 2.42% Norwegian Krone 1.70% Swiss Franc 1.46% Zloty 3.02% Other

## **Further information on Xtrackers**

DWS Investments UK Limited 21 Moorfields London EC2Y 9DB United Kingdom

Hotline: +44 (0)20 7547 1747 Website: www.Xtrackers.com E-Mail: Xtrackers@dws.com

## **Additional Information**

A Glossary of Terms is available at Xtrackers.com.

ETF performance is shown on NAV basis, net of fees and index replication costs. ETF performance includes reinvested dividends. Index performance is calculated on a total return basis. Volatility is calculated since launch of the share class.

This document is intended for information purposes only and does not create any legally binding obligations on the part of DWS Group GmbH & Co. KGaA and/or its affiliates (DWS).

This document has been prepared without consideration of the investment needs, objectives or financial circumstances of any investor. Without limitation, this document does not constitute an offer, an invitation to offer or a recommendation to enter into any transaction.

Before making an investment decision, investors need to consider, with or without the assistance of an investment adviser, whether the investments and strategies described or provided by DWS are appropriate in light of their particular investment needs, objectives and financial circumstances.

Information in this document has been obtained or derived from sources believed to be reliable and current. However, accuracy or completeness of the sources cannot be guaranteed.

Information in this document has been obtained or derived from sources believed to be reliable and current. However, accuracy or completeness of the sources cannot be guaranteed. This document is not directed to, or intended for distribution to or use by, any person or entity who is a citizen or resident of or located in any locality, state, country or other jurisdiction, including the United States, where such distribution, publication, availability or use would be contrary to law or regulation or which would subject DWS to any registration or licensing requirement within such jurisdiction. Persons into whose possession this document may come are required to inform themselves of, and to observe, such restrictions.

Xtrackers is an undertaking for collective investment in transferable securities (UCITS) in accordance with the applicable laws and regulations and set up as open-ended investment company with variable capital and segregated liability amongst its respective compartments.

Investors must buy and must usually sell shares in Xtrackers UCITS ETFs on a secondary market with the assistance of an intermediary (e.g. a stockbroker) and may incur fees for doing so. In addition, investors may pay more than the current net asset value when buying shares and may receive less than the current net asset value when selling them. Before making any investment decision, investors should refer to the Risk Factors in the Prospectus and Key Investor Information Document.

Tax treatment of the Xtrackers UCITS ETFs depends on the individual circumstances of each investor.

Xtrackers is incorporated in the Grand Duchy of Luxembourg, is registered with the Luxembourg Trade and Companies' Register under number B-119.899 and has its registered office at 49, avenue J.F. Kennedy, L-1855 Luxembourg. DWS Investment S.A. acts as the management company of Xtrackers. The Investment Company may decide to terminate the arrangements made for the marketing of this fund.

Any investment decision in relation to a fund should be based solel

© DWS Investments UK Limited, 2024. Authorised and regulated by the Financial Conduct Authority.

## Index Disclaimer

STOXX® Global Select Dividend 100 Return Index is a registered trademark of Deutsche Börse AG. This financial instrument is neither sponsored nor promoted, distributed or in any other manner supported by Deutsche Börse AG (the "Licensor"). Neither the publication of the Index by the Licensor nor the granting of a license regarding the Index as well as the Index Trademark for the utilization in connection with the financial instrument or other securities or financial products, which derived from the Index, represents a recommendation by the Licensor for a capital investment or contains in any manner a warranty or opinion by the Licensor with respect to the attractiveness on an investment in this product.