

Interim results 24 July 2023





Peter Duffy Chief Executive Officer

Good trading performance and continued strategic progress

Good trading performance in H1

- Revenue £213.8m, +11%
- Gross margins maintained at 68%
- Strong EBITDA growth £67.7m (+20%)




• Capitalised on strong brands and market positions to drive performance despite mixed market environment

Continued strategic progress

- Tech and data foundations to support efficient acquisition in place and being utilised
- Platform approach has enabled testing of new user experiences to drive customer retention and growth
 - Rolling out our **Dialogue** platform to improve and speed up the user experience
 - Trialling reward and loyalty programme MoneySuperMarket "SuperSaveClub"
 - Personalising the MoneySavingExpert App, including ChatGPT feature

Updating guidance towards the upper end of consensus for FY 2023

• Return to dividend growth; 3% increase from 3.1p to 3.2p for the half

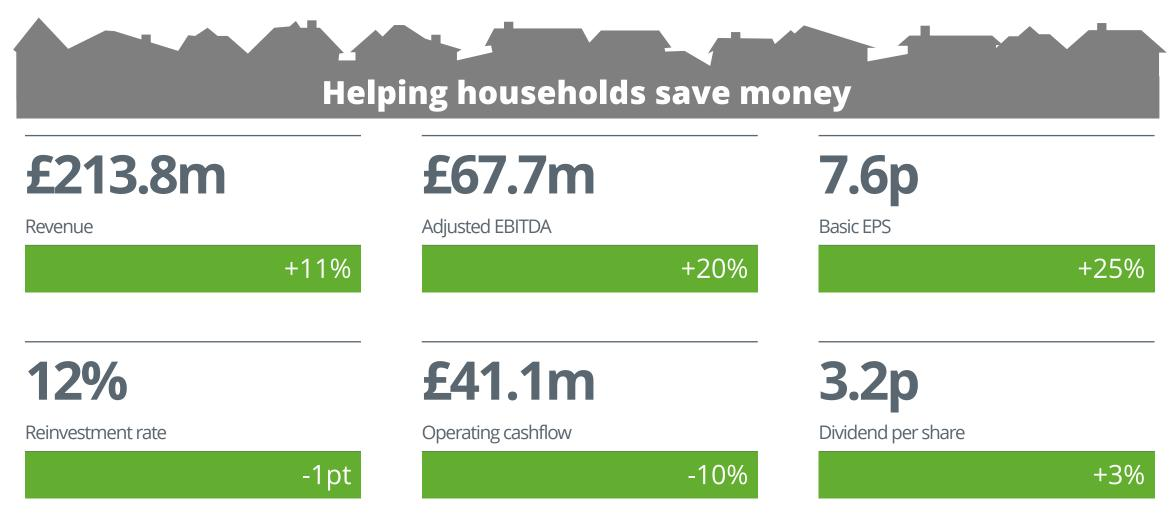


Niall McBride Chief Financial Officer

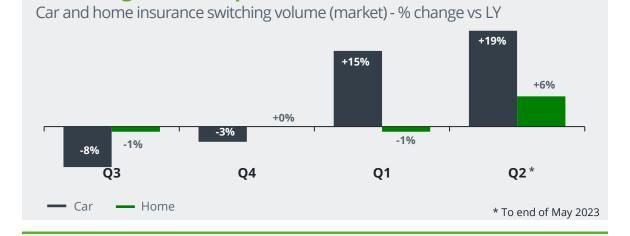


Financial summary

Saved households an estimated £1.3bn in the first 6 months of the year

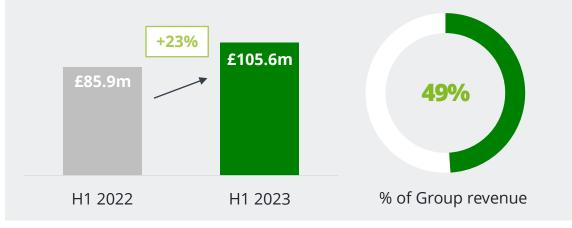


Insurance: Revenue up 23%; efficient acquisition supports market share gains



Insurance revenues

Switching trends improved¹



Market

- Switching market rebounding from FCA's 2022 General Insurance Pricing Regulations ('GIP')
 - Car insurance volumes surpassed pre-GIP levels
 - Home insurance continues to recover
- Significant premium price increases; car insurance +18% and home insurance +13% to end of May²; trend continuing

H1 performance

- Insurance up 23%, lapping market driven declines last year
- **Car:** won greater share of growing market, underpinned by efficient acquisition strategy
- **Travel insurance:** double digit growth in stronger travel market; remains our second largest insurance channel
- **Home:** growth and market share gains

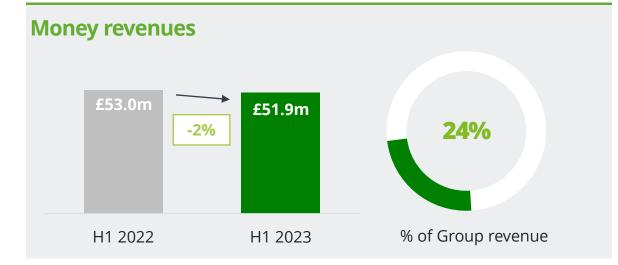
Money: Growth in credit cards and banking; interest rates hit borrowing

0.0

Credit data available to May 2023

Successive interest rate rises^{1;} borrowing growth falling²

SEPT OCEN NOWN DECRY JAMPS FEBRIS



Market

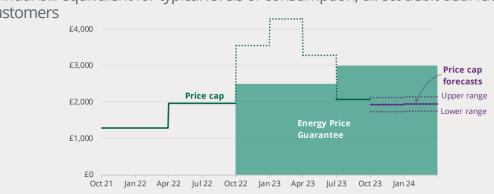
- Interest rates up from 1.25% in June 2022 to 5% over eight base rate rises
- Softer borrowing conversion following repricing of credit, especially in loans and mortgages, continues
- We have not seen providers of loans and credit cards making significant changes in risk appetite or eligibility criteria

H1 performance

- Money down (2)%; Q1 revenue up 9%, Q2 compares against PY with a particularly attractive banking product
- **Banking:** strong performance in Current Accounts; users seeking savings products driven by high interest rates
- **Borrowing:** Depressed conversion in loans; strong performance in Credit Cards supported by actions to improve customer journeys

Home Services: Confident of medium-term return to energy switching

N.B. 2019 Home Service revenue (incl. Energy) was



Fall in price cap in July 2023 will see lower customer bills¹

Annual bill equivalent for typical levels of consumption, direct debit dual fuel customers

Home Services revenues



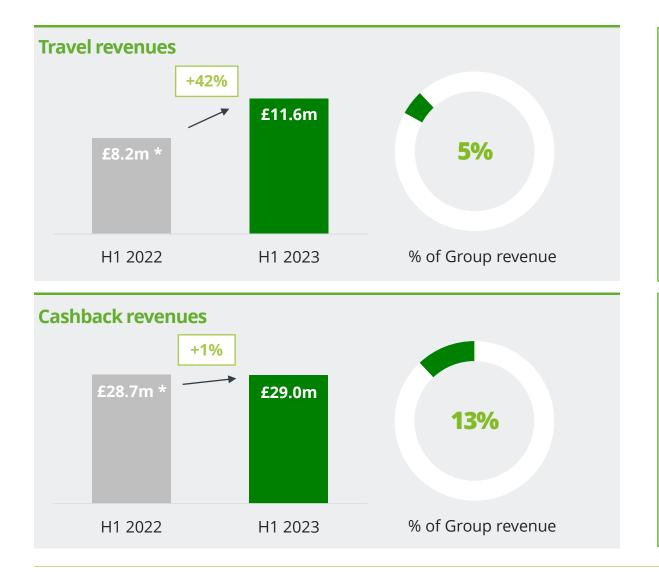
Energy market

- Wholesale energy prices reduced but still volatile²
- Switching demand remains high; continued interest from millions of visitors for energy comparison,
- Confident of medium-term return to energy switching market; do not anticipate a significant return in 2023

H1 performance

- Home Services down (1)%; double digit growth in mobiles offset by falling broadband market
- **Broadband:** cost-of-living pressures drove market softness; outperformed and taken market share
- Mobile: attractive deals underpinned growth

Travel and Cashback: Continued rebound in demand for package holidays



9

Travel H1 performance

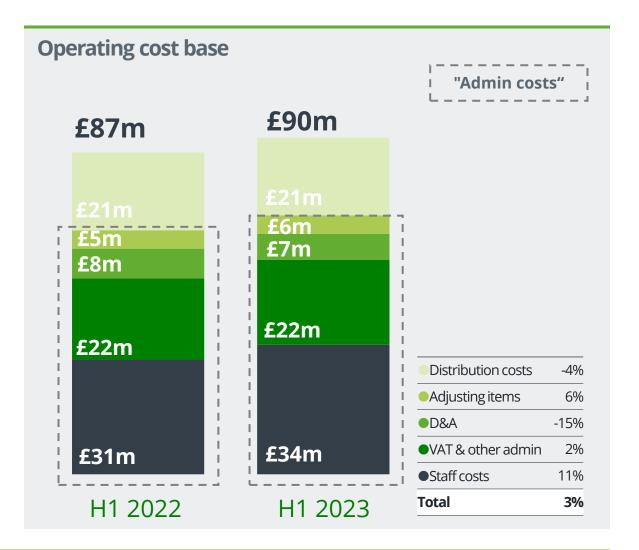
- Travel up 42%, returning towards pre-pandemic levels
- Market demand for package holidays in particular increased; traffic up 23% on prior year

Cashback H1 performance


- Cashback up 1%; online retail headwinds and the cost-of-living pressures hit discretionary spending. Travel categories continued to grow; general retail and broadband products were down
- Continued strength in deals and success with Double Cashback
 days

Gross margin maintained and costs managed against inflation

- Gross margin maintained; gross profit up 11%
 - Gains in Insurance and Pay Per Click ('PPC') efficiency
 - Headwinds from Money and Home Services
 - B2B growth and new contracts won had dilutive effect on margin
- Distribution costs down 4%
 - Phasing reflects planned brand spend in H2
 - Additional investment planned for Icelolly travel brand
- Admin costs up 5%
 - Cost management against inflationary pressures and talent market headwinds
 - Consolidation of Podium in December 2022
 - Organisational and tech platform efficiencies helping to offset inflation
- Guidance for full year:
 - Mid-single digit percentage increase in operating costs (ex. D&A)
 - Distribution costs stable year on year



Strong cash generation



- Operating cashflow -10% to £41.1m
- £13.1m working capital outflow reflects increase in receivables, driven by strong trading performance
- Refinancing of Revolving Credit Facility delivered in June creates more flexibility; facility up to £125m extended up to 5 years
- Outstanding term loan is £35m at end of H1; to be repaid by October 2024
- Capital allocation policy remains unchanged
- * Net debt is defined as cash and cash equivalents net of borrowings, deferred consideration and loan notes payable to non-controlling interest. It does not include lease liabilities.
- ** Net debt at 31 December 2022 has been restated to include loan notes payable to Podium's non-controlling interest of £1.8m.



Guiding towards the upper end of consensus EBITDA for 2023

- Trends seen in Insurance and Money in H1 continuing into H2
- No significant energy switching expected in 2023
- Mid-single-digit percentage increase in operating costs (excluding D&A)

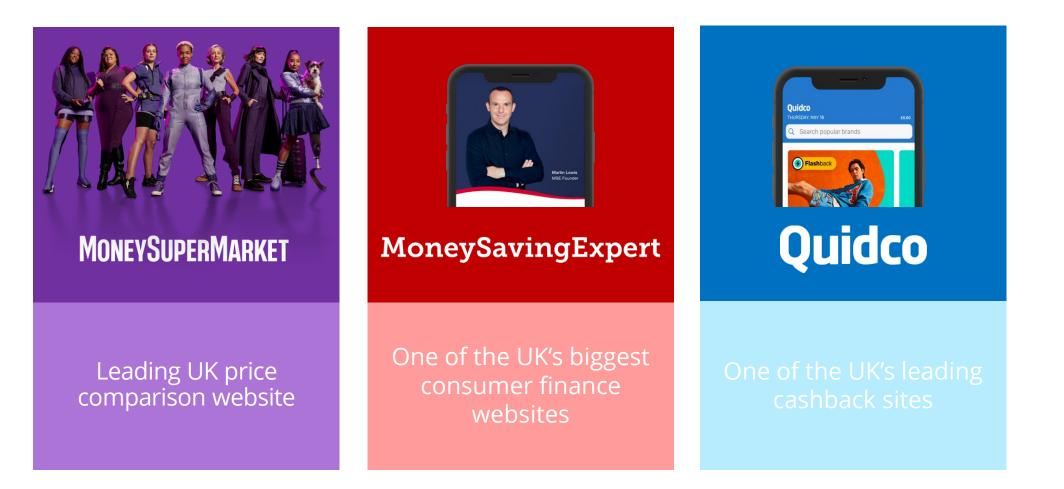
Consensus FY 2023 adj. EBITDA range £123.9m - £129.8m



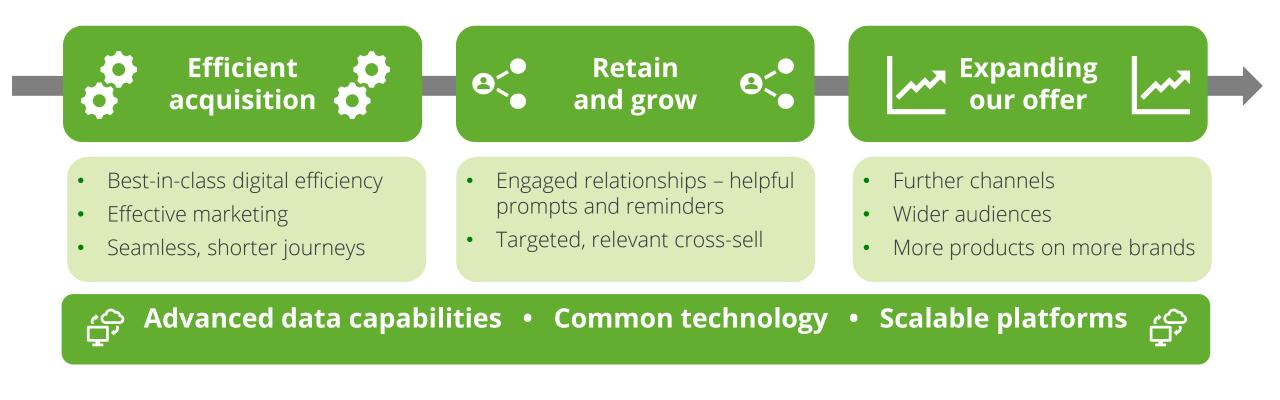
Peter Duffy Chief Executive Officer



Our brand strength



Helping households save money





Our strategic progress; what have we achieved?

Brand strength and leading customer acquisition strategy

- Direct to site traffic up more than 25% vs H1 2022
- Most recent MoneySuperSeven advert is best performing to date; brand consideration +14%, purchase intent +6% vs H1 2021
- Revenue contribution from PPC up more than 25% in H1
- SEO tool Contentful, supporting strength in core channels; maintained market leading position in Broadband despite market weakness
- CRM tool Braze driving customer engagement, revenue from CRM +16% in H1

Standardising and simplifying our tech; unlocking core data environment

- Core data environment now on Google Cloud Platform; giving analytics, machine learning and the foundation for a more customer focussed culture.
- Tech environment being standardised and simplified
 - Platformising insurance has enabled Quidco Comparison for Motor and Home; 4 new B2B partners won in H1
 - Tenancy revenues +48% in H1
 - Continuously driving cost efficiency; Quidco and CYTI offices in Sheffield and Belfast closed

SUPER SAVE CLUB

0000 0000 1234

New innovative user experience Loyalty and reward scheme: MSM "SuperSaveClub"

- New reward and loyalty scheme; pilot launched in May
- Helps households find more ways to save:
- 1. Rewards every time you buy; for every additional purchase £20 for motor and home insurance and broadband; £5 for annual travel insurance
- 2. Refer a friend for £20
- 3. "Price promise" refunds the difference and gives you £20 if you find the policy cheaper elsewhere
- Exclusive **voucher offers** from Quidco, leveraging breadth of the Group

MONEYSUPERMARKET

Let's find the right loan for you

Your details will be used for a "soft credit search" which you can see but lenders can't. Your chance of approval will be based on this search. **This will not affect your credit score.**

 Debts Car Wedding Holiday Something else When are you looking to buy the car? We will send you a reminder to get the very best dea your car insurance. 	0	Home improvement
 Wedding Holiday Something else When are you looking to buy the car? We will send you a reminder to get the very best deal 	0	Debts
 Holiday Something else When are you looking to buy the car? We will send you a reminder to get the very best deal 		Car
Something else When are you looking to buy the car? We will send you a reminder to get the very best dea	0	Wedding
When are you looking to buy the car? We will send you a reminder to get the very best dea	0	Holiday
We will send you a reminder to get the very best dea	0	Something else
	We v	vill send you a reminder to get the very best d

New innovative user experience Simplifying questions for users to switch multiple products : "Dialogue"

- **Dialogue** is our proprietary technology stack; rolling out on SuperSaveClub
- Builds a shared profile for users across products
- **Pre-populated information** which users can confirm or amend makes multiple product enquiries quicker and easier
- Simpler user journeys is important to improve crosssell

\frown –	
02	^
Last paid:	£19.99
Last paid on:	01/07/2022
Estimated annual cost If you paid £24.99 every month	£239.88

Urgent

You're out of contract and likely overpaying. Switch or haggle now

Now is the time to check if you're overpaying - especially if you've just paid off a handset.

Act now - and don't worry, if you switch you can keep your phone number.

Right now, with incentives, you could get:

Cheapest on any network	View deals
5GB data with LycaMobile	£0.80/mth
Cheapest on 02 signal	View deals
8GB data	£8.00/mth



MSE ChatGPT

- Ask it questions about saving money
- Ask follow-ups to improve it
- See it as fun auto-generated help for now –
- DO NOT ACT without checking our guides

Reminder - Al isn't perfect

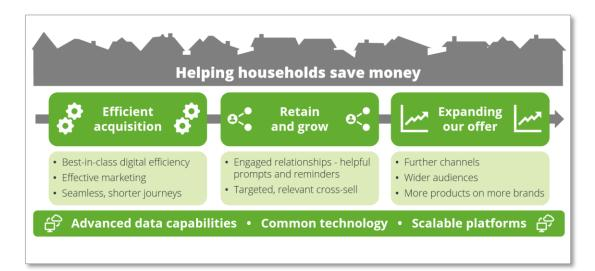
This is MSE's info, being read and processed by the ChatGPT API to be the primary source of answers. Yet it's new tech, we're just playing, and want you to play too. It may cock-up some answers. Don't enter any personal info into the tool and read the official MSE guides to make sure the answers fit in context. More info in our Chat T&Cs.

Ask a c	uestion		⊳
E	0	III	Ē

New innovative user experience Enhancing access to our engaging content; developing the MSE app

- Launched in 2022; downloaded more than half a million times
- "Single sign on" capability launched in June
- "Bill Buster" open banking application notifies users on switching broadband and mobile tariff benefits
- Braze CRM capability enabling testing of tailored tips through "MyMSE"
- Launched prototype "MSE ChatGPT" in June to learn how large language model generative AI can benefit our users and help them save more

Summary




Market leading brands underpinned by scalable, tech-led savings platform

- New leading platforms for PPC, SEO and CRM installed and being utilised
- Customer centric approach and capability made possible through advanced data capabilities
- Scalable platforms rolling out across the Group
- Customer retention and cross-sell propositions starting to go into trial

Good trading performance and market share gains

Guiding towards the upper end of consensus for EBITDA FY23

Returned to dividend growth; up 3% to 3.2p for H1



Appendix





Helping households save money

£1.3bn

(H1 2022: £0.9bn)

Estimated Group customer savings



(H1 2022: 10.8m)

MSM active users

Definitions:

58%

(H1 2022: 57%)

Group marketing margin

£17.64

(H1 2022: £15.86)

MSM revenue per active user

71

(H1 2022: 72)

MSM & MSE net promoter score

20.6%

(H1 2022: 20.6%)

MSM cross-channel enquiry

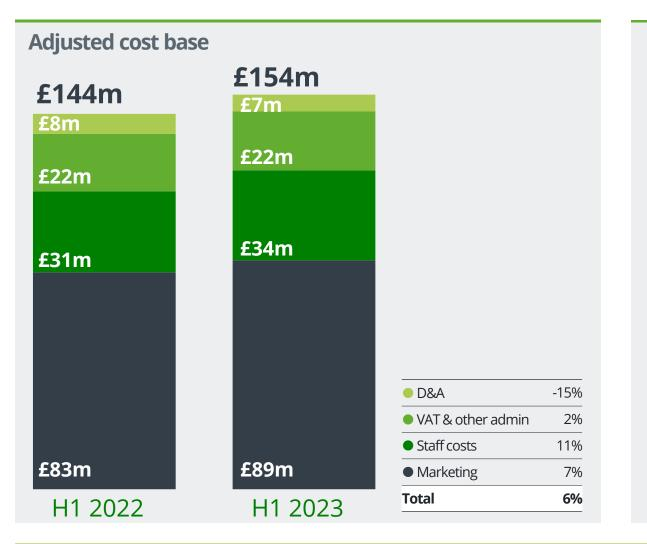
Estimated Group customer savings: This is estima Group marketing margin: The inv MSM & MSE net promoter score: The 12 MSM active users: The nu MSM revenue per active user: The rev MSM cross-channel enguiry: The priv

This is calculated by multiplying sales volume by the market average price per product based on external data compared to the cheapest deal in the results table for core channels. Savings for non-core channels are estimated by applying the savings for core channels proportionally to non-core revenue. From November 2021 we have added the cashback earned by Quidco members. The inverse relationship between Group revenue and total marketing spend represented as a percentage. Total marketing spend is the direct cost of sales plus distribution expenses. The 12 monthly rolling average NPS (1 July 2022 - 30 June 2023 inclusive) measured by YouGov Brand Index service Recommend Score weighted by revenue for MSM and MSE to create a combined NPS. The number of unique accounts running enquiries in our core seven channels for MSM (car insurance, home insurance, life insurance, travel insurance, credit cards, loans and energy) in the last 12-month period. The revenue for the core seven MSM channels divided by the number of active users for the last 12 months. The proportion of MSM active users that enquire in more than one of our core channels within a 12 month period.

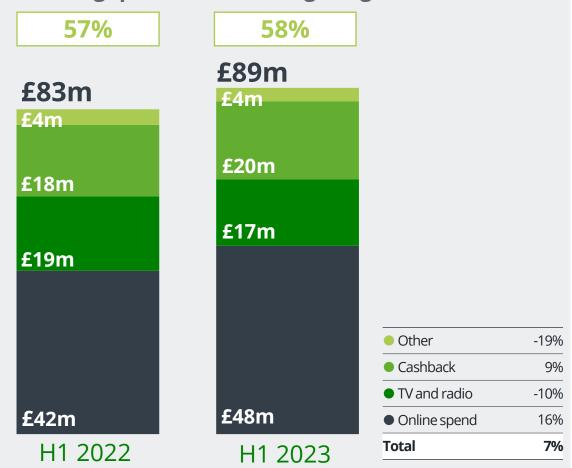
Fulfilling our purpose and ESG responsibilities

Helping households save money	 Purpose Purpose to help households save money even more relevant in difficult economic times £1.3bn household savings delivered in H1 2023 11.3m active users in MSM in the 12 months to 30 June 2023
Cutting your costs, Fighting your corner!	 MoneySavingExpert Consumer finance champion, successfully campaigning on financial education in schools, Buy Now, Pay Later products regulation and more Full editorial independence and integrity Free online MSE 'Academoney' educating adults on personal finances in collaboration with Open University Over 8.8m subscribers to weekly tip email #1 most recommended brand in the UK by YouGov
Restored AGAINST LIVING MISERABLY	 Community & Environment New group partnership with Campaign Against Living Miserably (CALM), £37k donated in H1 as well as supporting 13 local charities MSE charity provides grants to not-for-profit groups delivering financial education Organised collection of essential items to help Ukrainian refugees Achieved 'Beyond Carbon Neutral' status since 2020, offsetting 150% of carbon footprint Committed to reach Operational Net Zero by 2030 2022 annual report disclosures consistent with the four pillars of Governance, Strategy, Risk Management and Targets and Metrics in the Task Force on Climate-Related Financial Disclosures.
	 Diversity & Inclusivity #1 on the most recent Hampton-Alexander Review 'Women on Boards' report for our 66.7% female representation Included in the Inclusive Top 50 UK Employer List in 2022 As part of our Race Equity Action Plan, the Group signed up to the Race At Work Charter; our commitment to be anti-racist and improve multi-ethnic representation at all levels of the company
	 ESG Ratings Constituent of FTSE4Good Index In 2022 received a rating of C (on an 8-point A-D scale) in the CDP assessment In 2022 received a rating of A (on a scale of AAA-CCC) in the MSCI ESG Ratings assessment In 2022 received a rating of 17.6 Low Risk in the Sustainalytics ESG Ratings assessment - 8/235 in the internet companies subsector

Adjusted cost base and marketing spend

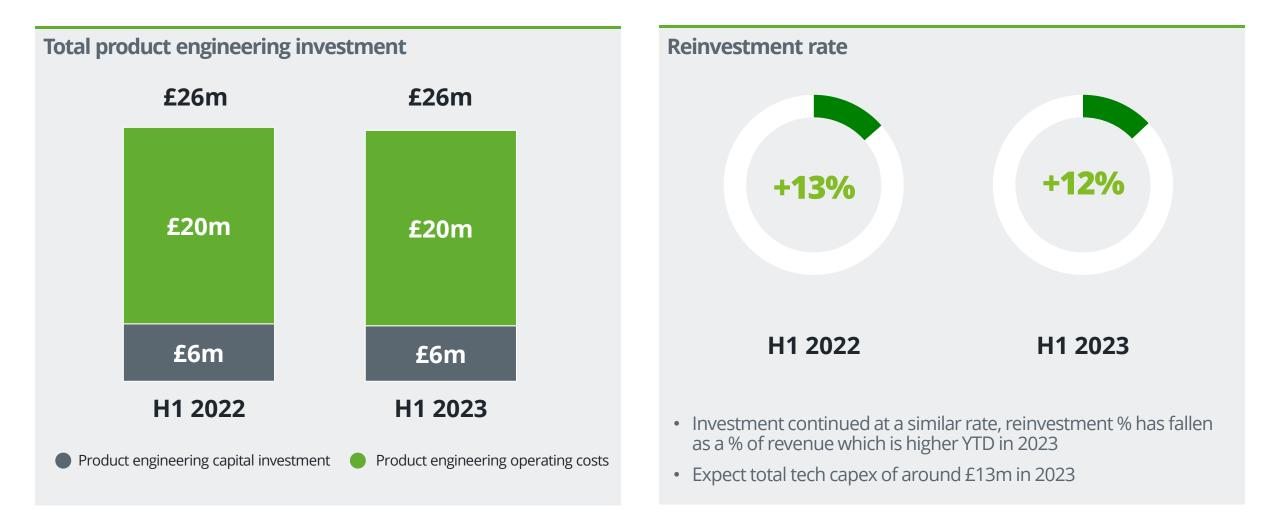


Marketing spend and marketing margin



Note: Cashback corresponds to cashback in the Cashback vertical; Other includes MSE Cheap Energy Club cashback


Product engineering investment



Product Engineering investment includes all opex and capex spend within the Product, Technology, CRM (excluding CRM tools) and Data infrastructure areas. The reinvestment rate expresses the total investment in these areas as a percentage of revenue. The figures include both revenue and investment for acquired businesses from the time of acquisition.

Moneysupermarket Group

Capital allocation framework remains unchanged



Income Statement

£million	HY 2023	HY 2022	Growth
Revenue	213.8	193.2	11%
Gross margin	68%	68%	
Adjusted EBITDA *	67.7	56.6	20%
EBITDA margin	32%	29%	
Depreciation	(2.1)	(2.5)	
Amortisation of technology related intangible assets	(4.4)	(5.1)	
Adjusting items **	(5.5)	(5.2)	
Operating profit	55.7	43.8	27%
Net finance costs	(2.4)	(1.7)	
Taxation	(12.3)	(8.4)	
Net profit	41.0	33.7	22%
Attributable to owners of the Company	40.7	33.0	
Attributable to non-controlling interest	0.3	0.7	
Profit for the period	41.0	33.7	22%
Adjusted EPS ***	8.3	7.0	19%
DPS	3.2	3.1	3%

* Adjusted EBITDA is operating profit adjusted for depreciation, amortisation and adjusting items. ** Adjusting items are amortisation of acquisition-related intangibles. ***Adjusted EPS takes into account non-controlling interest % in Ice Travel Group and Podium

Segmental measure of adjusted EBITDA contribution: notes

- Results include a measure of segmental profit by vertical in line with IFRS 8
- Adjusted EBITDA contribution = Revenue directly attributable cost of sales directly attributable operating expenses. Excludes adjusting items.

Directly attributable cost of sales include:

- Paid search costs
- Cashback MSE Cheap Energy Club relates to Home Services
- Cashback to Quidco members
- B2B revenue share relates to Decision Tech, which sits within Home Services

Directly attributable operating expenses include:

- Directly attributable costs, for example costs of teams working exclusively within one vertical
- Directly attributable marketing costs for example specific vertical brand marketing campaigns
- Irrecoverable VAT predominantly relates to Insurance

Shared costs:

- The Group has several teams, capabilities and infrastructure used to support all/multiple verticals e.g. data platforms, brand marketing, technology costs such as website hosting and licences, office costs
- No direct or accurate way for allocating these to segments so they are disclosed separately

Segmental measure of adjusted EBITDA contribution

HY 2023			Home				Inter-vertical	
£million	Insurance	Money	Services	Travel	Cashback	Shared costs	eliminations	Total
Revenue	105.6	51.9	18.7	11.6	29.0	-	(3.0)	213.8
Directly attributable expenses	(45.3)	(16.9)	(6.2)	(8.2)	(24.0)	(48.5)	3.0	(146.1)
Adjusted EBITDA contribution	60.3	35.0	12.5	3.4	5.0	(48.5)	-	67.7
Adjusted EBITDA contribution margin	57%	67%	67%	29%	17%	-		32%
Depreciation and amortisation								(12.0)
Net finance costs								(2.4)
Profit before tax								53.3
Taxation								(12.3)
Profit for the period								41.0

HY 2022 Restated *

HY 2022 Restated *			Home				Inter-vertical	
£million	Insurance	Money	Services	Travel	Cashback	Shared costs	eliminations	Total
Revenue	85.9	53.0	18.8	8.2	28.7	-	(1.4)	193.2
Directly attributable expenses	(37.5)	(16.1)	(7.5)	(4.8)	(23.3)	(48.8)	1.4	(136.6)
Adjusted EBITDA contribution	48.4	36.9	11.3	3.4	5.4	(48.8)	-	56.6
Adjusted EBITDA contribution margin	56%	70%	60%	42%	19%	-		29%
Depreciation and amortisation								(12.8)
Net finance costs								(1.7)
Profit before tax								42.1
Taxation								(8.4)
Profit for the period								33.7

* The comparative revenue and directly attributable expenses for the period ended 30 June 2022 have been restated to align with the change in presentation of inter-vertical eliminations.

Moneysupermarket