BARINGS



Barings Fund Managers Limited Europe Select (Class A Inc [GBP])

Benchmark

Benchmark	MSCI Europe ex UK Small Cap (Total Net
	Return) Index
IA sector	European Smaller Companies

Aims

The Trust aims to provide a total return, including both capital growth and dividend income (after fees have been deducted), in excess of the MSCI Europe ex UK Small Cap (Total Net Return) Index over a rolling five year period by investing in equity and equity related securities in Europe excluding the United Kingdom.

Performance



Sedol code	0079624
Mex code	BAEU
ISIN code	GB0000796242

Fund Overview

Price	Bid 4777.00p
	Offer 4777.00p (09/05/2025)
Historic yield	0.00%
Fund size	£458.5m
Number of holdings	92

Concentration Coefficient*

	75
Concentrated	Diverse
Charges	
Discounted initial charge	0.000%
Net discounted AMC	0.750%
Initial charge	5.00%

Net discounted AMC	0.750%
Initial charge	5.00%
Annual Management Charge	1.50%
Exit charge	None
Performance fees	No

Fund Background

Daily 12:00
Unit Trust
31/08/1984
£1.00
Pound Sterling
United Kingdom

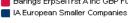
Dealing

EMX	Yes
ISA Eligible	Yes
Minimum investment	£5000
Settlement period: buy	3 days
Settlement period: sell	3 days
Pricing basis	Forward

Distribution Dates

Ex dividend date(s)	Income payment date (s)
01st September	31st October
01st March	30th April

normanice					
70.0					
65.0		Λ			
60.0 -		/ ٧ \			
55.0 -	/	<u> </u>			
50.0	N			•	•
45.0		$\land \land \land$		\sim	\sim /V
40.0	~/	~ <u>~</u> 1M	Δ		\cup
35.0 -		\ ^v h	$/\gamma$	$\wedge \Gamma$	
30.0	$ \lambda $	11	<u> </u>	$^{\prime}$	\wedge
25.0	11		$^{\prime}$ Γ Λ_{a}	V / ~	$\sim v$
20.0		~~~~~~~~~~~~~~~~~~~~~~~~~~~~~~~~~~~~~~~	\vee / \vee	\wedge r	
15.0 -	<i>/</i> ·			\mathbf{V}	
10.0 - 🎢		L	'\/	•	
5.0 -			•		
0.0 /					
Apr 20	Jan 21	Jan 22	Jan 23	Jan 24	Apr 25
📕 Barings	ErpSelTrst A Inc	GBP Fund			



Powered by data from FE

Cumulative Performance (%)

	3m	6m	1Yr	3Yr	5Yr
Fund	-0.08%	5.29%	-1.08%	14.01%	32.14%
Sector	2.98%	7.88%	3.40%	17.45%	52.15%
Rank	17/26	16/26	21/26	14/26	21/26
Quartile	3	3	4	3	4

Discrete Performance (%) - to last month end

	04/20 to 04/21	04/21 to 04/22	04/22 to 04/23	04/23 to 04/24	04/24 to 04/25
Fund	37.99%	-11.96%	1.56%	4.15%	-0.76%
Sector	51.80%	-8.62%	-0.42%	3.94%	3.24%
Rank	25/26	17/26	9/26	13/26	21/26
Quartile	4	3	2	2	4

Fund Managers

Name:	Rosie Simmonds	William Cuss	Nicholas Williams	Colin Riddles
Manager for:	8 yrs, 8 mths	5 yrs, 3 mths	20 yrs, 4 mths	8 yrs, 8 mths
	•		• •	

Ratings

Morningstar

Rating

Group Details

Group address	PO Box 831 155 Bishopsgate London EC2M 3YS
Group telephone	020 7214 1004
Dealing telephone	020 7214 1004
Email	uk.sales@barings.com
Homepage	www.barings.com
Fax number	020 7214 1655

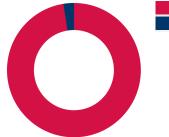
*A measure of portfolio concentration, e.g. where the fund coefficient is 25, this means the portfolio concentration is equivalent to holding 25 equally weighted stocks. This factsheet is for investment professionals only. It is for information purposes only and should not be viewed as a financial promotion. Source of performance data: Financial Express. Performance figures show total return with no initial charge and net income reinvested, except Offshore funds which show gross income reinvested. Cumulative performance figures are calculated from the previous working day. Discrete performance figures are calculated from the previous month end. Past performance is not an indication of future performance. The value of investments and any income from them is not guaranteed and can go down as well as up depending on market movements. All yields are variable and not guaranteed. Data accurate as of 31/12/2024.

BARINGS

Barings Fund Managers Limited Europe Select (Class A Inc [GBP])

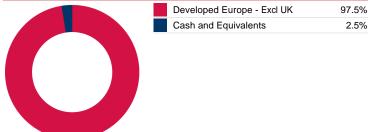
Name	% Weight	Country	Sector
FINECOBANK BANCA FINECO S.P.A.	2.1	Italy	Financials
2 KONINKLIJKE VOPAK N.V.	2.1	Netherlands	Industrials
3 ASR NEDERLAND N.V.	2.0	Netherlands	Financials
AVOLTA AG	1.9	Switzerland	Consumer Discretionary
5 FLUGHAFEN ZURICH AG	1.9	Switzerland	Industrials
6 HERA S.P.A.	1.8	Italy	Utilities
BEIJER REF AB (PUBL)	1.8	Sweden	Industrials
3 AAK AB	1.8	Sweden	Consumer Staples
LOTTOMATICA GROUP S.P.A.	1.7	Italy	Consumer Discretionary
0 NORDNET AB	1.7	Sweden	Financials

Asset Allocation





Regional Allocation



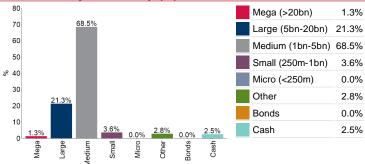
Industry Sector Breakdown

Equities	
Industrials	29.3%
Financials	16.4%
Consumer Discretionary	15.7%
Technology	9.6%
Health Care	7.6%
Basic Materials	4.8%
Energy	3.2%
Utilities	1.8%
Telecommunications	0.3%
Bonds	
Others	
Consumer Staples	7.1%
Non-Classified	1.0%
Real Estate	0.7%
Cash and Equivalents	2.5%

Top Country Weightings

Switzerland	14.7%
Germany	14.2%
Netherlands	13.6%
Sweden	13.6%
Italy	12.8%
France	8.3%
Denmark	4.6%
Spain	4.0%
Finland	3.8%
Austria	3.2%
Other	4.7%
Cash	2.5%

Breakdown By Market Cap (%)



Data accurate as of 31/12/2024. This factsheet is for investment professionals only. It is for information purposes only and should not be viewed as a financial promotion. The Industry Classification Benchmark is a product of FTSE International Limited and has been licensed for use. Data presented is based on sources of information believed to be reliable, however FundsLibrary does not provide any guarantees or warranties as to its accuracy or completeness.

