



CT Managed Equity Focused - CLOSED (Class A Acc [GBP])

Benchmark

Benchmark	No benchmark
IA sector	Mixed Investment 40-85% Shares

Identification Codes

Sedol code	0143972
Mex code	ADBMG
ISIN code	GB0001439727

Fund Overview

Price	Bid 208.50p
	Offer 208.50p (09/04/2021)
Historic yield	0.56%
Number of holdings	36

Charges

Discounted initial charge	0.000%
Net discounted AMC	1.170%
Initial charge	3.75%
Annual Management Charge	1.77%
Exit charge	None
Performance fees	No

Fund Background

Valuation point	Daily 12:00
Fund type	Unit Trust
Launch date	26/08/1997
Launch price	£0.50
Fund currency	Pound Sterling
Fund domicile	United Kingdom

Dealing

Yes
Yes
£2000
4 days
4 days
Forward

Distribution Dates

Ex dividend date(s)	Income payment date (s)
16th May	15th July

Aims

The Fund aims to provide a return over the long term (5 years or more), by way of capital growth and income. The Fund is actively managed, and invests at least 80% of its assets in other funds. The Fund usually invests in other Threadneedle funds, however, funds managed by companies outside the Threadneedle group may also be held, when this is considered appropriate. These funds may invest worldwide. The Fund focuses on investment in funds providing exposure to equities (company shares), but also has some exposure to bonds (including corporate and government bonds). The balance of the exposure to these different asset types may vary over time, however, equity exposure is usually between 50-85% of the Fund's value, under normal market conditions. The Fund may also hold money market instruments, deposits, cash, and near cash. Derivatives may be used with the aim of reducing risk or managing the Fund more efficiently, and up to 20% of the value of the Fund may be invested in funds that use derivatives for investment purposes.

Performance



Powered by data from FE

Cumulative Performance (%)

	3m	6m	1Yr	3Yr	5Yr
Fund	3.01%	10.79%	27.99%	27.84%	49.89%
Sector	2.18%	9.99%	25.70%	23.19%	47.67%
Rank	89/189	91/188	69/184	37/162	51/143
Quartile	2	2	2	1	2

Discrete Performance (%) - to last month end

	03/16 to 03/17	03/17 to 03/18	03/18 to 03/19	03/19 to 03/20	03/20 to 03/21
Fund	15.01%	1.31%	3.27%	-5.55%	27.75%
Sector	17.11%	1.54%	4.30%	-7.99%	26.44%
Rank	114/143	82/150	91/162	41/169	69/184
Quartile	4	3	3	1	2

Fund Managers





Name:	Mark Burgess	Alex Lyle		
Manager for:	14 yrs, 6 mths	17 yrs, 4 mths		

Ratings

Group Details

Group address	Cannon Place 78 Cannon Street London EC4N 6AG
Group telephone	0800 068 4000
Dealing telephone	0800 068 4000
Homepage	www.columbiathreadneedle.com
Fax number	0800 068 4001

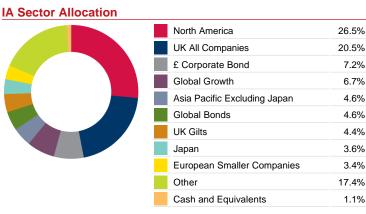
This factsheet is for investment professionals only. It is for information purposes only and should not be viewed as a financial promotion. Source of performance data: Financial Express. Performance figures show total return with no initial charge and net income reinvested, except Offshore funds which show gross income reinvested. Cumulative performance figures are calculated from the previous month end. Past performance is not an indication of future performance. The value of investments and any income from them is not guaranteed and can go down as well as up depending on market movements. All yields are variable and not guaranteed. Data accurate as of 28/02/2021.



CT Managed Equity Focused - CLOSED (Class A Acc [GBP])

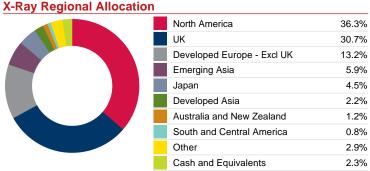
Standard Portfolio Analysis





X-Ray Portfolio Analysis





Industry Sector Breakdown Equities Technology 17.1% Consumer Discretionary 13.2% Industrials 12.4% Financials 10.1% Health Care 7.1% **Basic Materials** 4.2% Telecommunications 2.4% Energy 1.2% Utilities 0.5% **Bonds** Government 4.5% High Yield Corporate Bond 0.0% Others Non-Classified 18.6% Consumer Staples 5.3% Real Estate 1.1% Alternative Trading Strategies 0.0% Cash and Equivalents 2.3%

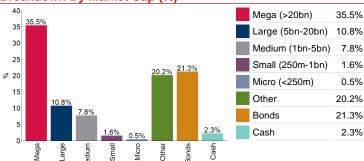
Top Country We	ghtings	
United States		35.9%
United Kingdom		30.8%
Japan		4.5%
Germany		2.3%
France		2.1%
Netherlands		2.1%
Hong Kong		2.0%
South Korea		1.7%
Ireland		1.5%
Other		14.8%
Cash		2.3%





CT Managed Equity Focused - CLOSED (Class A Acc [GBP])





Top 10 Analysis

Top 10 Holdings

Name	% Weight	Country	Sector
1 Threadneedle American Class XNA	16.3	Managed Funds	Managed Funds
2 Threadneedle UK Class XNA	14.2	Managed Funds	Managed Funds
3 Threadneedle American Select Class XNA	10.2	Managed Funds	Managed Funds
4 Threadneedle UK Select Class XNA	5.9	Managed Funds	Managed Funds
5 Threadneedle Asia Class XNA	4.6	Managed Funds	Managed Funds
6 Threadneedle Global Bond Class XGA	4.6	Managed Funds	Managed Funds
7 Threadneedle Sterling Bond Class XGA	4.4	Managed Funds	Managed Funds
8 Threadneedle Sterling Short Dated Corporate Bond Class XGA	4.1	Managed Funds	Managed Funds
9 Threadneedle Japan Class XNA	3.6	Managed Funds	Managed Funds
10 Threadneedle Global Focus Class XA	3.6	Managed Funds	Managed Funds

Top 10 Holdings X-Ray Analysis

Name	% Weight	Country	Sector
MICROSOFT CORP	2.4	United States	Technology
2 ALPHABET INC	2.3	United States	Technology
3 AMAZON.COM INC	2.2	United States	Consumer Discretionary
MASTERCARD INC	1.2	United States	Industrials
UNILEVER	1.0	United Kingdom	Consumer Staples
ADOBE INC	1.0	United States	Technology
RIO TINTO	1.0	United Kingdom	Basic Materials
DIAGEO	0.8	United Kingdom	Consumer Staples
3%% Treasury Gilt 2021	0.8	United Kingdom	Bonds
0 COMCAST CORP(NEW)	0.8	United States	Telecommunications

